

Facilities Management Space Design Guidelines

Design Criteria Space Design Guidelines

Blank Page

SPACE DESIGN GUIDELINES

I. General Information

- A. UT Southwestern Medical Center has created Space Design Guidelines of key spaces for use in planning and design by Architects/Engineers. These documents may be used as a basis of design or guide for typical size, orientation, needs assessments and indicate typical equipment requirements.
- B. These shall be utilized to start the conversation with user groups but do not remove the onus of design, collaboration, or coordination from the A/E.
- C. New spaces will be added, and previous spaces updated over time.

II. Clinical Exhibits

Audiology Booth	AB1 – AB9
Blood Draw Bay	BD1 – BD6
Blood Draw	B1 – B6
Consult Room	CR1 – CR6
Exam Room	E1 – E6
Exam – Double Sided	EX01 – EX06
Eye Lane	EL1 – EL6
Procedure Room	P1 – P6
Procedure Room with Toilet	PR1 – PR8
Ultrasound / Sonogram	US1 – US8
Reading Room	RR1 – RR7
Check-In	CI1 – CI9
Nursing Mother's Room	NM1 – NM6
Nursing Mother's Room – Individual	NMI1 – NMI6
Medication Room	MR1 – MR7
POC Lab	POC1 – POC8
Processing Lab	PL1 – PL8
Instrument Processing	IP1 - IP10
Soiled Hold	SH1 – SH6

Design Criteria Space Design Guidelines

Utility – Clean and Soiled	U1 – U8
Utility – Clean and Soiled with Pass Through	UP1 – UP8

III. Research Exhibits

Rodent Holding – 4 Rack	RH4-1 – RH4-7
Rodent Holding – 6 Rack	RH6-1 – RH6-7
Rodent Procedure – Type A	RPA-1 – RPA-7
Rodent Procedure – Type B	RPB-1 – RPB-7

DOCUMENT HISTORY

Issue Date	Description	Editor
06/19/2020	June 19, 2020 Print	MDR
12/30/2020	Q4 2020 Revision, Addition of II. Space Exhibits with 10 new spaces	EV
3/30/2021	Q1 2021 Update, Addition of Eye Lane and Utility – Clean & Soiled	EV
6/30/2021	Q2 2021 Update, Addition of Audiology Booth	EV
03/25/2022	Medical equipment revisions, Addition of Rodent Holding and	MR
	Rodent Procedure spaces	
07/07/2023	Q2 2023 Re-release of Space Design Guidelines	DT
11/16/2023	Q4 2023 Release and updates	EV
05/16/2024	Q2 2024 Release and updates	EV

UTSouthwestern
Medical Center
Facilities Management

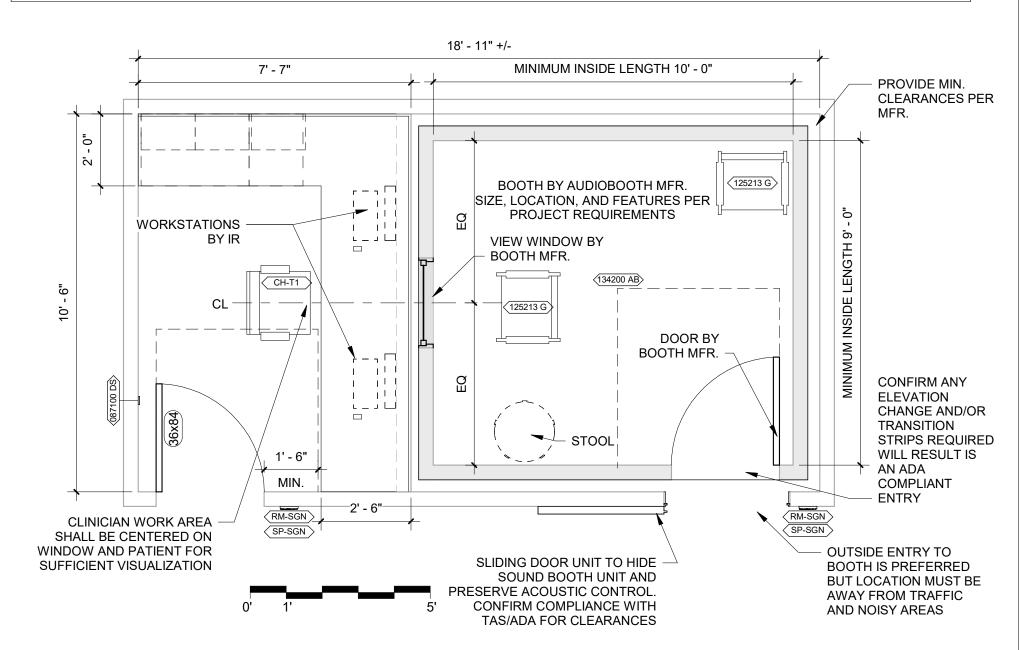
Space:	Audiology Booth	Department:	Practice Based Clinic	Area: 199 SF
Drawing:	Room Isometric	Drawing Scale:	NTS	Last Update: 11/16/2023



Space Design Guidelines - Basis of Design

Medical Center Facilities Management

Space:	Audiology Booth	Department:	Practice Based Clinic	Area: 199 SF
Drawing:	Floor Plan	Drawing Scale:	3/8" = 1'-0"	Last Update: 11/16/2023



Space Design Guidelines - Basis of Design

Medical Center Facilities Management

Space:	Audiology Booth	Department:	Practice Based Clinic	Area: 199 SF
Drawing:	Space Notes	Drawing Scale:	NTS	Last Update: 11/16/2023

Plan Space Narrative:

Information provided shall be confirmed with UTSW PM.

Furnish assignments shall be confirmed by the UTSW PM. Entity furnishing paper towel and soap dispensers shall be confirmed per project location and lease requirements.

Dashed equipment is specified per project by UTSW.

Items noted with symbol are shown on the Component Schedule.

Audiology booth BOD is for new construction. Booth model and sizes shall be determined per project requirements and with guidance from UTSW Audiology for determining acoustic criteria. Projects in existing construction shall be designed by AE to include ramping, raised floors and/or structural modification to best align with project goals and provide ADA/TAS compliance. In existing buildings, all utilities shall be verified and coordinated prior to final design of audiology booth.

A/E shall confirm with and receive approval from UTSW Audiology on STC requirements including partition construction, ceiling and slab considerations, adjacencies and location, as well as any shielding considerations. Proposed location shall be away from high traffic and noisy areas. All components of construction shall meet STC requirements to ensure the envelope meets sound booth manufacturer (mfr.) requirements and recommendations.

Coordination of utility requirements, size, location, slab elevation, door size/location, clearances, etc. shall be confirmed per final mfr's requirements. Careful documentation is needed to assist the general contractor and mfr's installer to ensure a coordinated installation and successful project.

Perimeter walls shall be to deck and in compliance with STC requirements including sound seals at penetrations and sound batt insulation within partitions. Doors shall have sound seals, closers, and elements to ensure acoustic envelope protects the quality of the installation.

Fit-out and installation of control area shall be timed after the construction of the audio booth.

Sliding door unit shall provide acoustic control and seals to maintain required envelope. Minimum STC requirement for this door system shall be 34. Confirm for each project. If greater STC value is needed, provide specialty acoustic door to review with UTSW PM and users. Confirm with UTSW Audiology.

UTSW Special Plan Considerations:

Flooring: Carpet
Base: Rubber Base
Ceiling: 2x2 ACT

Walls: Paint

Casework: Plastic Laminate, extend upper casework to ceiling grid

Countertops: Solid Surface

Blocking (BLKG) by GC shall be coordinated prior to installation.

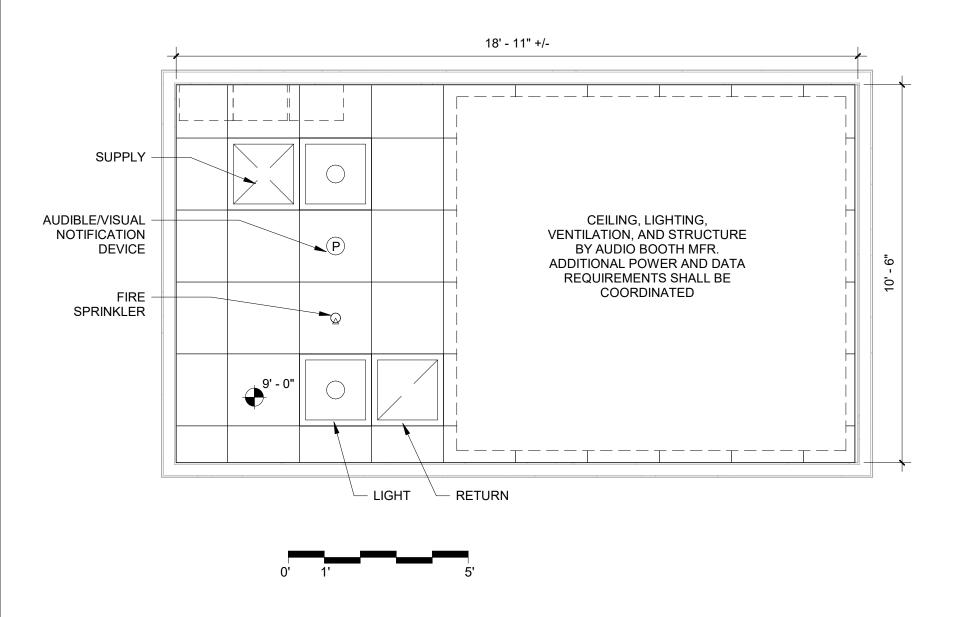
Audiology Booth finishes and elevations to be confirmed with mfr. "Softer" finishes are preferred to hard finishes that increase reverberation.

Junction box, power and utilities to serve audiology booth to be coordinated in design by A/E and provided by GC.

Add painted breakmetal panels to hide any gaps between walls, ceilings, and the audio booth.

Medical Center Facilities Management

Space:	Audiology Booth	Department:	Practice Based Clinic	Area:	199 SF
Drawing:	Reflected Ceiling Plan	Drawing Scale:	3/8" = 1'-0"	Last Upo	date: 11/16/2023



Medical Center Facilities Management

Space Design Guidelines - Basis of Design

Space:	Audiology Booth	Department:	Practice Based Clinic	Area: 199 SF
Drawing:	Space Notes - Ceiling	Drawing Scale:	NTS	Last Update: 11/16/2023

RCP Space Narrative:

Fire and life safety elements will be designed and laid out per project requirements.

Typical 2x2 ACT ceiling. Confirm CAC requirements per project.

UTSW Special RCP Considerations from OSBC:

Refer to UTSW Design Guidelines to confirm light fixture types appropriate per project. Lighting in booth by audiology booth mfr.

Audiobooth shall have knockouts in the ceiling panel(s) for fire sprinkler pipe and fire sprinkler pipe specified. If the booth consists of single wall construction, the knockout would be in the single panel of the ceiling. If the booth utilizes double wall construction, the knockouts would be in both exterior and interior ceiling panels.

If booth manufacturer does not provide knockouts, ensure the booth manufacturer specifies the location of where to drill the hole(s) for fire sprinkler pipe during manufacture of the booth and the location is clearly marked upon delivery to owner.

Request stabilization bracket from the manufacturer for sprinkler pipe to be attached to the booth, if available.

Request a rubber coated pipe sleeve from the manufacturer to isolate sprinkler pipe from the booth, if available. If a pipe sleeve is unavailable, utilize acoustic caulk to seal the exterior booth ceiling penetration. The sprinkler pipe shall be centered in the hole and not touching the booth prior to caulking. The sprinkler pipe shall not be permitted to move in the hole or be permitted to touch the booth after caulk is applied.

Flexible fire sprinkler pipe shall be required at the entry penetration to the booth. The mounting bracket (provided from sprinkler pipe manufacturer if unavailable from booth manufacturer) shall be utilized to allow the pipe to move with the booth ensuring physical and acoustic isolation.

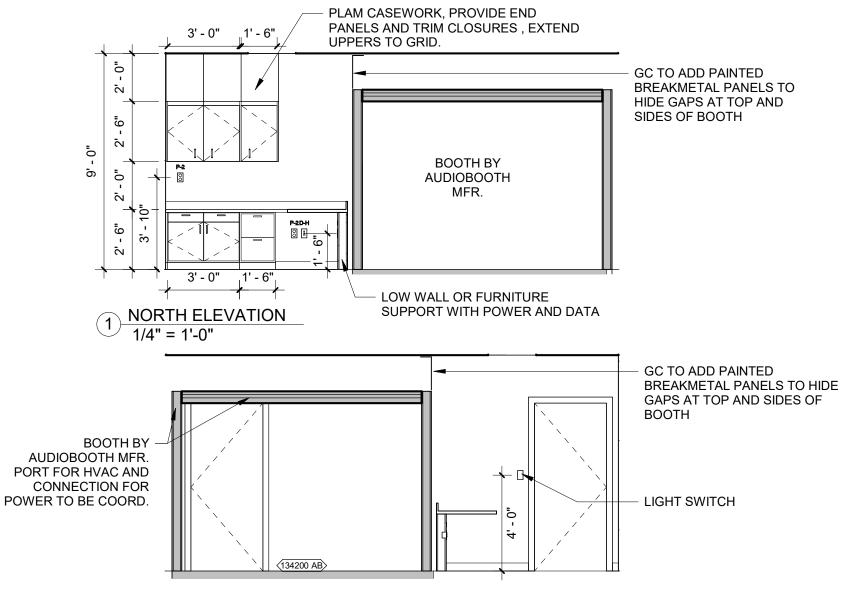
A concealed fire sprinkler head shall be utilized.

For auditory brainstem response (ABR) testing or electroencephalogram (EEG) testing, non-ferrous fire sprinkler pipe shall be utilized to minimize radio frequency disturbance, similar to MRI suites. However, for audiometry, ferrous fire sprinkler pipe shall be permitted as radio frequency disturbance is not an issue.

Space Design Guidelines - Basis of Design

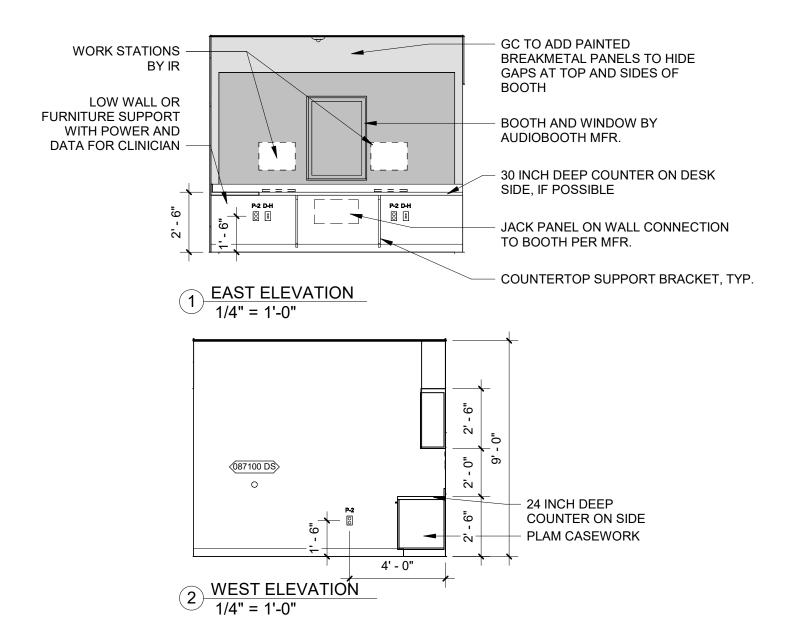
Medical Center Facilities Management

Space:	Audiology Booth	Department:	Practice Based Clinic	Area: 199 SF
Drawing:	Elevations	Drawing Scale:	1/4" = 1'-0"	Last Update: 11/16/2023



Medical Center Facilities Management

Space:	Audiology Booth	Department:	Practice Based Clinic	Area: 199 SF
Drawing:	Elevations	Drawing Scale:	1/4" = 1'-0"	Last Update: 11/16/2023



Medical Center Facilities Management

Space Design Guidelines - Basis of Design

Space: Audiology Booth Department: Practice Based Clinic Area: 199 SF

Drawing: Component Schedule Drawing Scale: NTS Last Update: 11/16/2023

		Utilities											
UTSW ID	Product / Manuf / Item	Qty	LF	1	2	3	4	5	6	7	8	Furnish	Comments
087100 DS	Door Stop	1		-	_	_	_	_	_	_	_	CFCI	Install blocking.
125213 G	Guest Chair, Side With Arms	2		-	-	-	-	-	-	-	-	OFOI	Second guest chair if space permits.
134200 AB	Audiobooth - manufactured unit	1		-	Y	-	-	-	-	Y	Y	OFVI	Manufactured booth shall include finishes, view window, access door, and MEP components required for operation. Unit will connect to building utility infracture connections that will be provided by GC. A/E, GC, and Mfr. shall coordinate requirements prior to installation.
CH-T1	Chair, Task With Arms	1		-	-	-	-	-	-	-	-	OFOI	
RM-SGN	Room Sign, Per Standards	2		-	-	-	-	-	-	-	-	OFOI	Location confirmed by UTSW PM and UTSW sign shop
SP-SGN	Specialty Sign, Per Standards	2		-	-	-	-	-	-	-	-	CFCI	"In use / Vacant" - Location and wording to be confirmed by UTSW PM and UTSW sign shop

Utilities Key

- 1. Water / Drain 1 sink and drain
- 2. Electricity Standard power
- 3. MedGas
- 4. Misc Gas

- 5. Non MedGas
- 6. Vacuum
- 7. Data Data and clinical data
- 8. Misc.

Furnish Key

- OFOI Owner Furnished, Owner Installed
- OFVI Owner Furnished, Vendor Installed
- OFCI Owner Furnished, Contractor Installed
- CFCI Contractor Furnished, Contractor Installed

UTSouthwestern
Medical Center
Facilities Management

Space:	Audiology Booth	Department:	Practice Based Clinic	Area:	199 SF
Drawing:	Data/Power Schedule	Drawing Scale:	NTS	Last Upd	late: 11/16/2023

Electrical Fixtures

USTW ID	Item	Qty.
P-2	Power - Duplex - 120 V	5

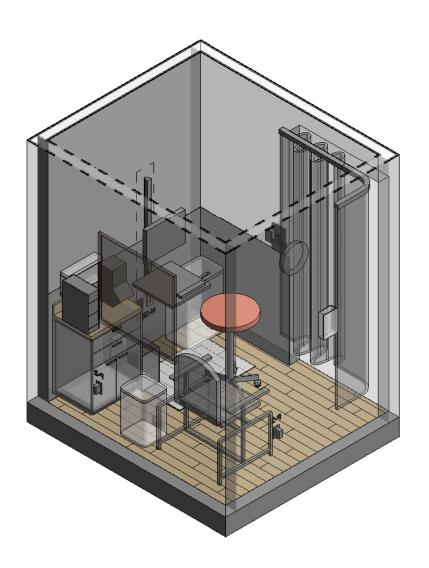
Data Fixtures

ID		Nomenclature			
Data-H	Healthcare data		3		

UTSouthwestern Medical Center Facilities Management

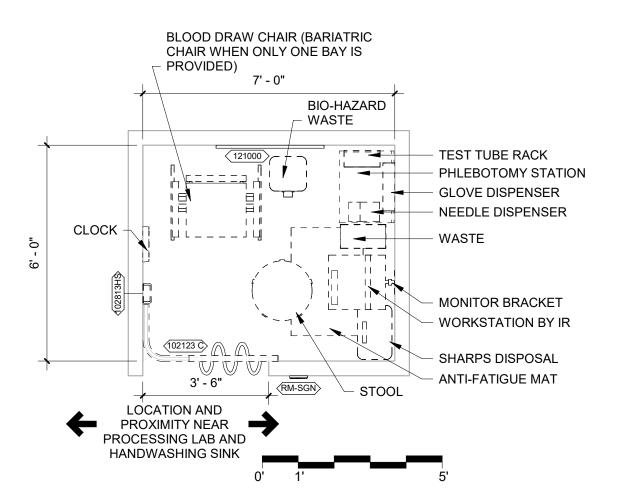
Space Design Guidelines - Basis of Design

Space:	Blood Draw Bay	Department:	Practice Based Clinic	Area: 42 SF
Drawing:	Room Isometric	Drawing Scale:	NTS	Last Update: 11/16/2023



Medical Center
Facilities Management

Space:	Blood Draw Bay	Department:	Practice Based Clinic	Area: 42 SF
Drawing:	Floor Plan	Drawing Scale:	3/8" = 1'-0"	Last Update: 11/16/2023



Space Narrative:

Information provided shall be confirmed with UTSW PM.

Furnish assignments shall be confirmed by the UTSW PM. Entity furnishing paper towel and soap dispensers shall be confirmed per project location and lease requirements.

Dashed equipment is specified per project by UTSW

Items noted with symbol are shown on the Component Schedule

UTSW Special Considerations:

Flooring: LVT

Base: Rubber Base

Ceiling: 2x2 ACT

Walls: Paint and FRP Wainscot

Cabinets: None
Countertops: None

Blocking (BLKG) by GC shall be coordinated prior

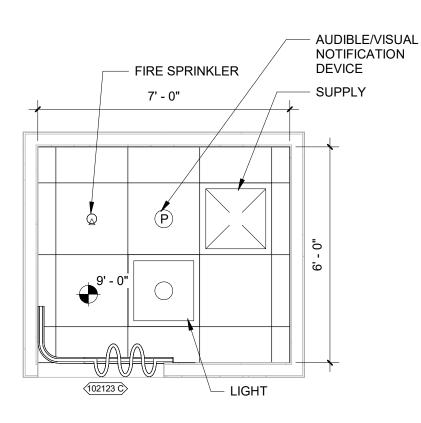
to installation.

GC shall run conduit from the Data-H to Data-U for vitals connection to Epic at workstation, if present.

Phlebotomy station is a UTSW purchased item in lieu of GC purchased casework.

Medical Center Facilities Management

Space:	Blood Draw Bay	Department:	Practice Based Clinic	Area: 42 SF
Drawing:	Reflected Ceiling Plan	Drawing Scale:	3/8" = 1'-0"	Last Update: 11/16/2023





Space Narrative:

Fire and life safety elements will be designed and laid out per project requirements.

Typical 2x2 ACT ceiling.

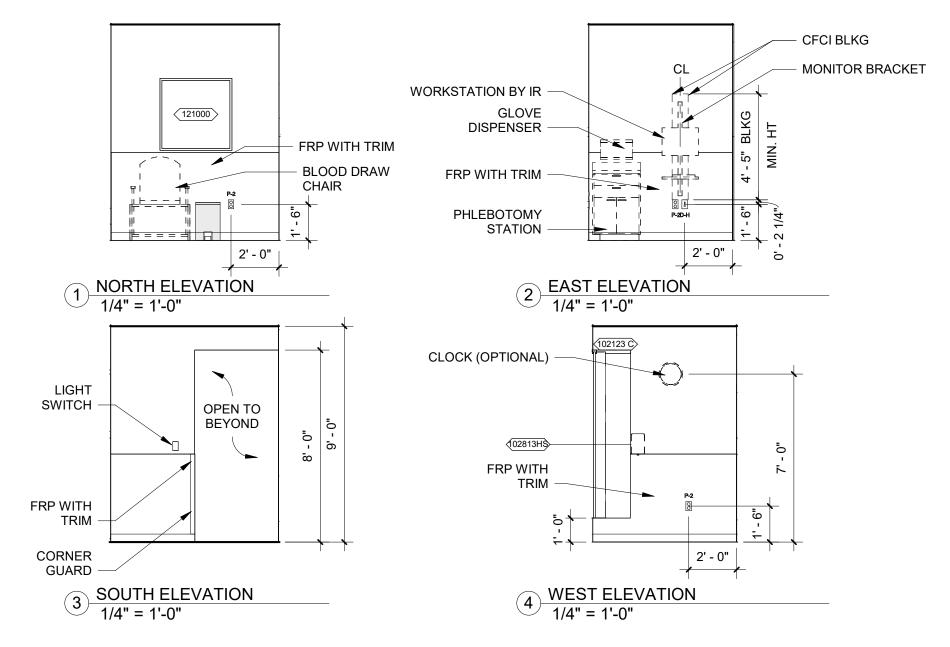
UTSW Special Considerations:

Refer to UTSW Design Guidelines to confirm light fixture types appropriate per project.

Tracks shall be well supported above the ceiling.

Medical Center Facilities Management

Space:	Blood Draw Bay	Department:	Practice Based Clinic	Area: 42 SF
Drawing:	Elevations	Drawing Scale:	1/4" = 1'-0"	Last Update: 11/16/2023



Space Design Guidelines - Basis of Design

Medical Center Facilities Management

Space: Blood Draw Bay Department: Practice Based Clinic Area: 42 SF

Drawing: Component Schedule Drawing Scale: NTS Last Update: 11/16/2023

					Utilities								
UTSW ID	Product / Manuf / Item	Qty	LF	1	2	3	4	5	6	7	8	Furnish	Comments
102123 C	Curved Track, Surface Mounted, With Curtain	1	5	-	-	-	-	-	-	-	-	CFCI	IA specifies curtain look/finish
102813HS	Dispenser, Hand Sanitizer, Wall Mtd.	1		-	-	-	-	-	-	-	-	CFCI	*Confirm per contract/lease requirements
121000	Artwork, Decorative, With Frame	1		-	-	-	-	-	-	-	-	OFOI	
IR	Track and Bracket, Humanscale V647	1		-	-	-	-	-	-	-	-	OFVI	Install blocking behind track starting at least 4" above and below. Locate bottom of track 1" above top of low faceplate.
RM-SGN	Room Sign, Per Standards	1		-	-	-	-	-	-	-	-	CFCI	Location confirmed by UTSW PM and UTSW sign shop

Utilities Key

- 1. Water / Drain 1 sink and drain
- 2. Electricity Standard power
- 3. MedGas
- 4. Misc Gas

- 5. Non MedGas
- 6. Vacuum
- 7. Data Data and clinical data
- 8. Misc.

Furnish Key

- OFOI Owner Furnished, Owner Installed
- OFVI Owner Furnished, Vendor Installed
- OFCI Owner Furnished, Contractor Installed
- CFCI Contractor Furnished, Contractor Installed

UTSouthwestern
Medical Center
Facilities Management

Space:	Blood Draw Bay	Department:	Practice Based Clinic	Area: 42 SF
Drawing:	Data/Power Schedule	Drawing Scale:	NTS	Last Update: 11/16/2023

Electrical Fixtures

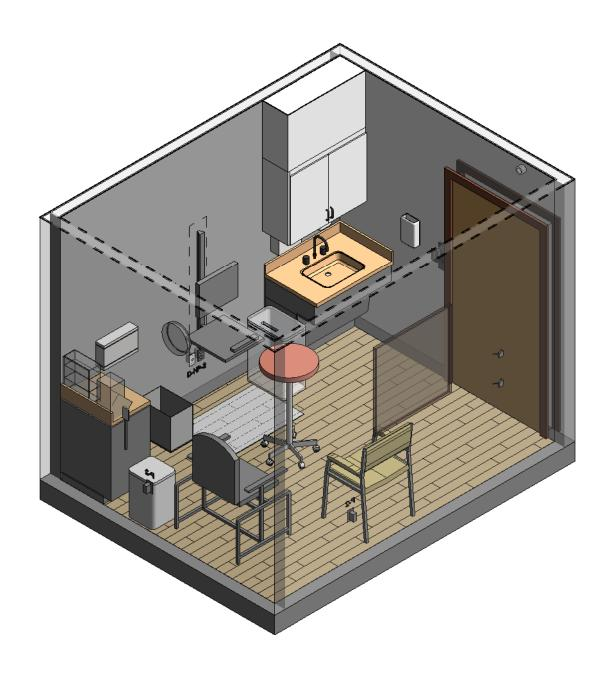
USTW ID	ltem	Qty.		
P-2	Power - Duplex - 120 V	3		

Data Fixtures

UTSW ID		Item	Qty		
	D-H	Data - Qty 2, USB - Qty 1	1		

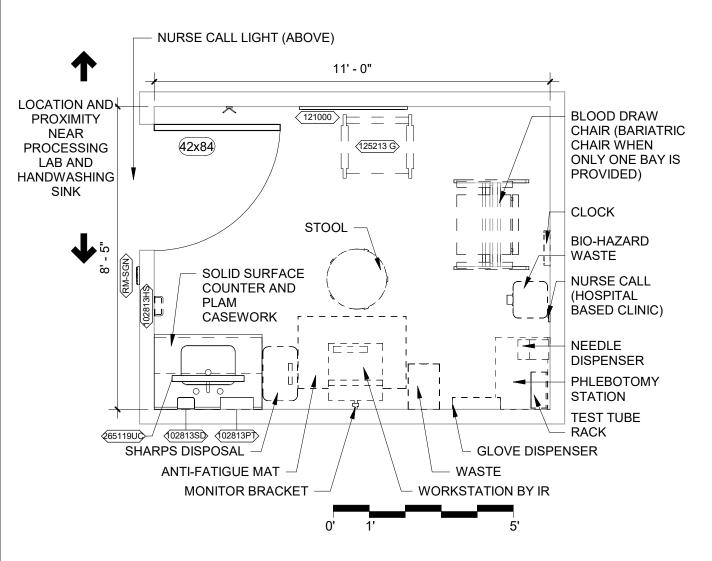
UTSouthwestern
Medical Center
Facilities Management

Space:	Blood Draw Room	Department:	Practice Based Clinic	Area: 85 SF
Drawing:	Room Isometric	Drawing Scale:	NTS	Last Update: 11/16/2023



Medical Center
Facilities Management

Space:	Blood Draw Room	Department:	Practice Based Clinic	Area: 85 SF
Drawing:	Floor Plan	Drawing Scale:	3/8" = 1'-0"	Last Update: 11/16/2023



Space Narrative:

Information provided shall be confirmed with UTSW PM

Furnish assignments shall be confirmed by the UTSW PM. Entity furnishing paper towel and soap dispensers shall be confirmed per project location and lease requirements.

Dashed equipment is specified per project by UTSW

Items noted with symbol are shown on the Component Schedule

UTSW Special Considerations:

Flooring: LVT

Base: Rubber Base

Ceiling: 2x2 ACT

Walls: Paint

Casework: Plastic Laminate, extend upper

casework to ceiling grid Countertops: Solid Surface

Blocking (BLKG) by GC shall be coordinated prior

to installation.

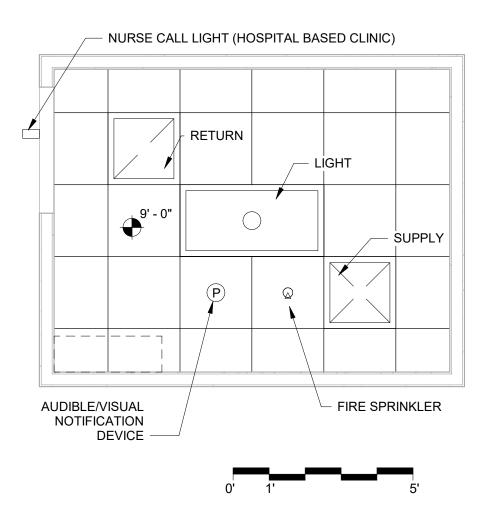
GC shall run conduit from the Data-H to Data-U for vitals connection to Epic at workstation, if present.

Phlebotomy station is a UTSW purchased item in

lieu of GC purchased casework.

Medical Center Facilities Management

Space:	Blood Draw Room	Department:	Practice Based Clinic	Area: 85 SF
Drawing:	Reflected Ceiling Plan	Drawing Scale:	3/8" = 1'-0"	Last Update: 11/16/2023



Space Narrative:

Fire and life safety elements will be designed and laid out per project requirements.

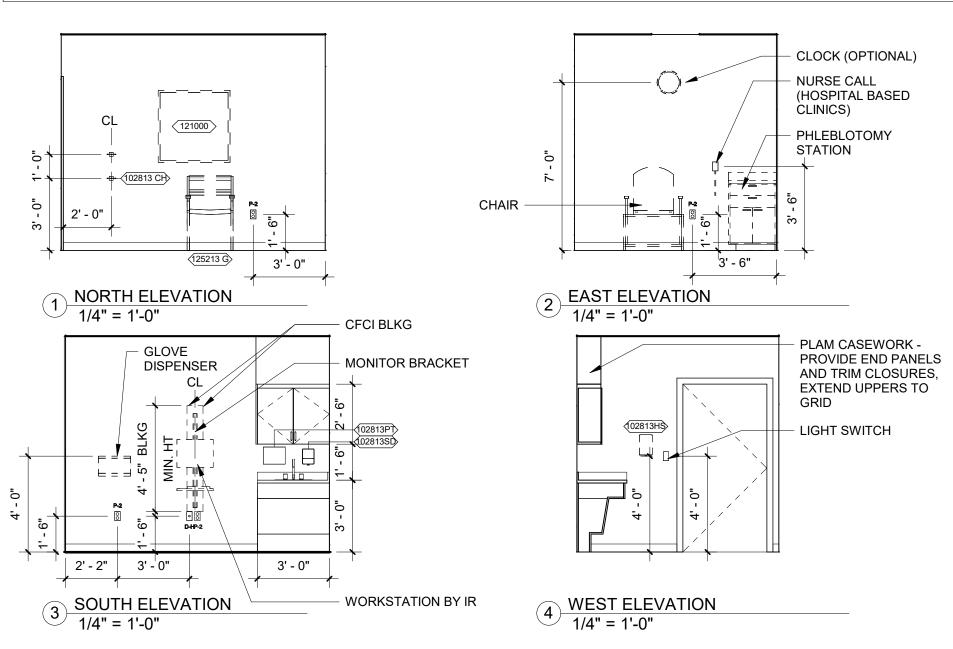
Typical 2x2 ACT ceiling.

UTSW Special Considerations:

Refer to UTSW Design Guidelines to confirm light fixture types appropriate per project.

Medical Center Facilities Management

Space:	Blood Draw Room	Department:	Practice Based Clinic	Area: 85 SF
Drawing:	Elevations	Drawing Scale:	1/4" = 1'-0"	Last Update: 11/16/2023



Medical Center Facilities Management

Space Design Guidelines - Basis of Design

Space: Blood Draw Room Department: Practice Based Clinic Area: 85 SF

Drawing: Component Schedule Drawing Scale: NTS Last Update: 11/16/2023

							Util	ities					
UTSW ID	Product / Manuf / Item	Qty	LF	1	2	3	4	5	6	7	8	Furnish	Comments
102813 CH	Hook, Garment, Double, SS, Surface Mounted	2		-	-	-	-	-	-	-	-	CFCI	
102813HS	Dispenser, Hand Sanitizer, Wall Mtd.	1		-	-	-	-	-	-	-	-	CFCI	*Confirm per contract/lease requirements
102813PT	Dispenser, Paper Towel, SS, Surface Mounted	1		-	-	-	-	-	-	-	-	CFCI	*Confirm per contract/lease requirements
102813SD	Dispenser, Soap, Disposable	1		-	-	-	-	-	-	-	-	CFCI	*Confirm per contract/lease requirements
121000	Artwork, Decorative, With Frame	1		-	-	-	-	-	-	-	-	OFOI	
125213 G	Guest Chair, Side With Arms	1		-	-	-	-	-	-	-	-	OFOI	
224216 L	Sink, bottom mount, solid surface	1		Υ	-	-	-	-	-	-	-	CFCI	
265119UC	Under cabinet lights, LED	1		-	Υ	-	-	-	-	-	-	CFCI	
IR	Track and Bracket, Humanscale V647	1		-	-	-	-	-	-	-	-	OFOI	Install blocking behind track starting at least 4" above and below. Locate bottom of track 1" above top of low faceplate.
RM-SGN	Room Sign, Per Standards	1		-	-	-	-	-	-	-	-	CFCI	Location confirmed by UTSW PM and UTSW sign shop
RNCALL	Nurse Call Button	1		-	Υ	-	-	-	-	-	Υ	CFCI	*Hospital based only. Includes light fixture in hallway.

Key

- 1. Water / Drain 1 sink and drain
- 2. Electricity Standard power
- 3. MedGas
- 4. Misc Gas

- 5. Non MedGas
- 6. Vacuum
- 7. Data Data and clinical data
- 8. Misc.

Furnish Key

- OFOI Owner Furnished, Owner Installed
- OFVI Owner Furnished, Vendor Installed
- OFCI Owner Furnished, Contractor Installed
- CFCI Contractor Furnished, Contractor Installed

UTSouthwestern
Medical Center
Facilities Management

Space:	Blood Draw Room	Department:	Practice Based Clinic	Area: 85 SF
Drawing:	Data/Power Schedule	Drawing Scale:	NTS	Last Update: 11/16/2023

Electrical Fixtures

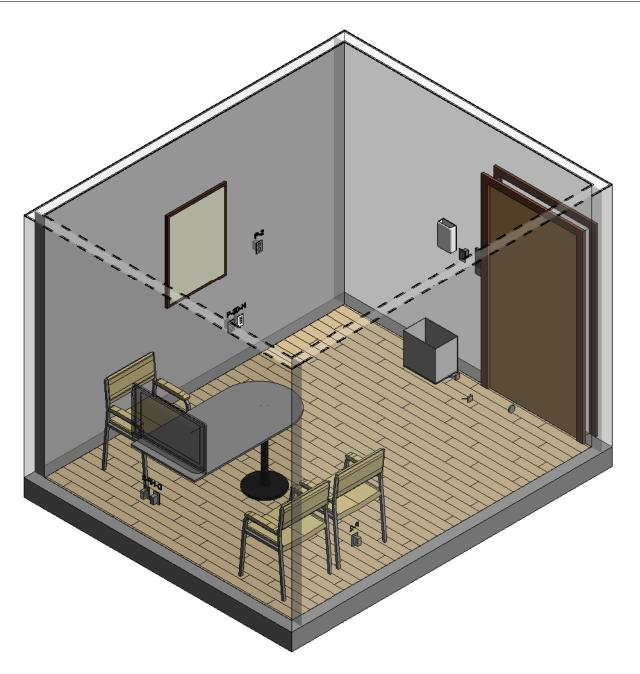
USTW ID	Item	Qty.
P-2	Power - Duplex - 120 V	4

Data Fixtures

UTSW ID		Item	Qty
D-H	Healthcare data		1

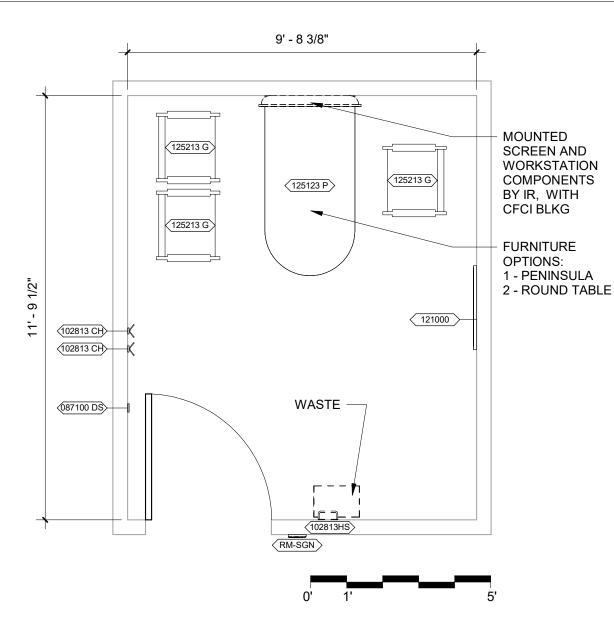
UTSouthwestern
Medical Center
Facilities Management

Space:	Consult Room	Department:	Practice Based Clinic	Area: 115 SF
Drawing:	Room Isometric	Drawing Scale:	NTS	Last Update: 11/16/2023



Medical Center
Facilities Management

Space:	Consult Room	Department:	Practice Based Clinic	Area: 115 SF
Drawing:	Floor Plan	Drawing Scale:	3/8" = 1'-0"	Last Update: 11/16/2023



Space Narrative:

Information provided shall be confirmed with UTSW PM

Furnish assignments shall be confirmed by the UTSW PM. Entity furnishing paper towel and soap dispensers shall be confirmed per project location and lease requirements.

Dashed equipment is specified per project by UTSW

Items noted with symbol are shown on the Component Schedule

Consult room size is based off of standard exam room module.

UTSW Special Considerations:

Flooring: LVT

Base: Rubber Base

Ceiling: 2x2 ACT

Walls: Paint

Casework: Plastic Laminate, extend upper

casework to ceiling grid Countertops: Solid Surface

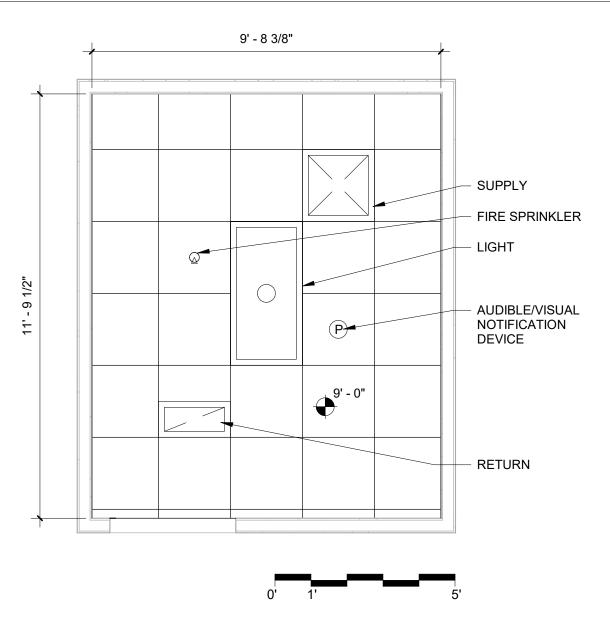
Blocking (BLKG) by GC shall be coordinated prior

to installation.

GC shall run conduit from the Data-H to Data-U for vitals connection to Epic at workstation, if present.

Medical Center Facilities Management

Space:	Consult Room	Department:	Practice Based Clinic	Area: 115 SF
Drawing:	Reflected Ceiling Plan	Drawing Scale:	3/8" = 1'-0"	Last Update: 11/16/2023



Space Narrative:

Fire and life safety elements will be designed and laid out per project requirements.

Typical 2x2 ACT ceiling.

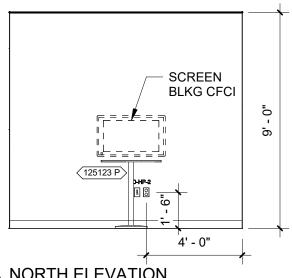
UTSW Special Considerations:

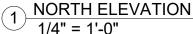
Refer to UTSW Design Guidelines to confirm light fixture types appropriate per project.

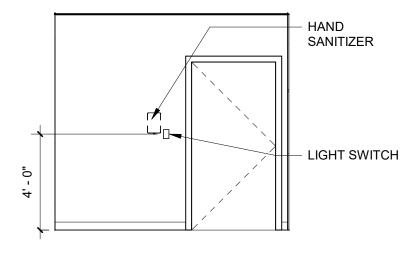
Room light fixtures must be dimmable.

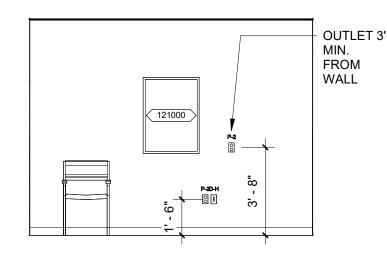
Medical Center Facilities Management

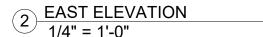
Space:	Consult Room	Department:	Practice Based Clinic	Area: 115 SF
Drawing:	Elevations	Drawing Scale:	1/4" = 1'-0"	Last Update: 11/16/2023

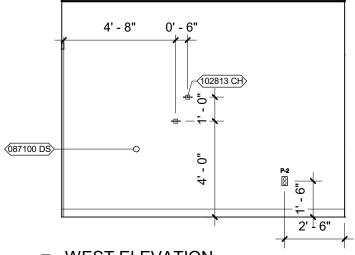












4 WEST ELEVATION 1/4" = 1'-0"

Medical Center Facilities Management

Space Design Guidelines - Basis of Design

Space: Consult Room Department: Practice Based Clinic Area: 115 SF

Drawing: Component Schedule Drawing Scale: NTS Last Update: 11/16/2023

					Utilities								
UTSW ID	Product / Manuf / Item	Qty	LF	1	2	3	4	5	6	7	8	Furnish	Comments
087100 DS	Door Stop	1		-	-	-	-	-	-	-	-	CFCI	
102813 CH	Hook, Garment, Double, SS, Surface Mounted	2		-	-	-	-	-	-	-	-	CFCI	
102813HS	Dispenser, Hand Sanitizer, Wall Mtd.	1		-	-	-	-	-	-	-	-	CFCI	*Confirm per contract/lease requirements
121000	Artwork, Decorative, With Frame	1		-	-	-	-	-	-	-	-	OFOI	
125123 P	Peninsula Table	1		-	-	-	-	-	-	-	-	OFOI	2'-6" x 5'-0" shown
125213 G	Guest Chair, Side With Arms	3		-	-	-	-	-	-	-	-	OFOI	
RM-SGN	Room Sign, Per Standards	1		-	-	-	-	-	-	-	-	CFCI	Location confirmed by UTSW PM and UTSW sign shop

Utilities Key

1. Water / Drain - 1 sink and drain

2. Electricity - Standard power

3. MedGas

4. Misc Gas

5. Non MedGas

6. Vacuum

7. Data - Data and clinical data

8. Misc.

Furnish Key

OFOI - Owner Furnished, Owner Installed

OFVI - Owner Furnished, Vendor Installed

OFCI - Owner Furnished, Contractor Installed

CFCI - Contractor Furnished, Contractor Installed

Space Design Guidelines - Basis of Design

Medical Center Facilities Management

Space:	Consult Room	Department:	Practice Based Clinic	Area: 115 SF
Drawing:	Data/Power Schedule	Drawing Scale:	NTS	Last Update: 11/16/2023

Electrical Fixtures

USTW ID	ltem	Qty.
P-2	Power - Duplex - 120 V	4

Data Fixtures

ID	Nomenclature	Qty
D-H	DATA - Qty 2, USB - Qty 1	2

UTSouthwestern
Medical Center
Facilities Management

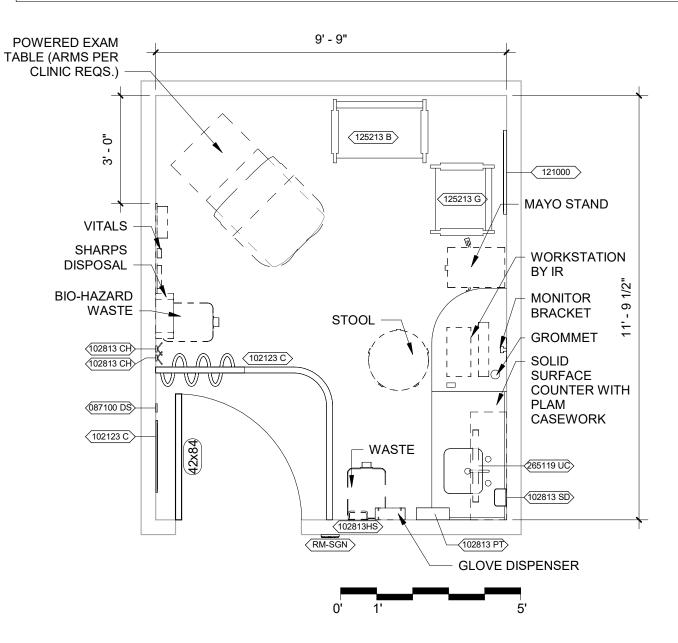
Space:	Exam Room	Department:	Practice Based Clinics	Area:	115 SF
Drawing:	Room Isometric	Drawing Scale:	NTS	Last Upd	ate: 05/16/2024



Space Design Guidelines - Basis of Design

Medical Center Facilities Management

Space:	Exam Room	Department:	Practice Based Clinics	Area: 115 SF
Drawing:	Floor Plan	Drawing Scale:	3/8" = 1'-0"	Last Update: 05/16/2024



Space Narrative:

Information provided shall be confirmed with UTSW PM.

Furnish assignments shall be confirmed by the UTSW PM. Entity furnishing paper towel and soap dispensers shall be confirmed per project location and lease requirements.

Dashed equipment is specified per project by UTSW

Items noted with symbol are shown on the Component Schedule

Location of sharps container shown in this guideline shall be reviewed and approved by HSA (Health Systems Affairs)

UTSW Special Considerations:

Flooring: LVT

Base: Rubber Base

Ceiling: 2x2 ACT

Walls: Paint

Casework: Plastic Laminate, extend upper

casework to ceiling grid Countertops: Solid Surface

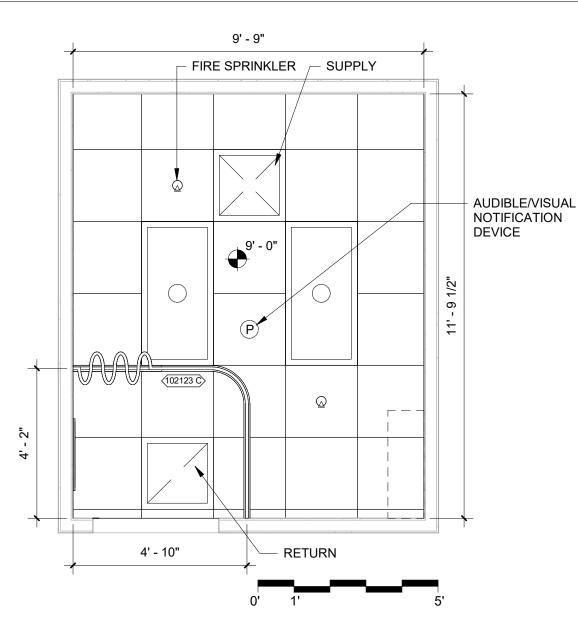
Blocking (BLKG) by GC shall be coordinated prior

to installation.

GC shall run conduit from the Data-H to Data-U for vitals connection to Epic at workstation, if present.

Medical Center Facilities Management

Space:	Exam Room	Department:	Practice Based Clinics	Area: 115 SF
Drawing:	Reflected Ceiling Plan	Drawing Scale:	3/8" = 1'-0"	Last Update: 05/16/2024



Space Narrative:

Fire and life safety elements will be designed and laid out per project requirements.

Typical 2x2 ACT ceiling.

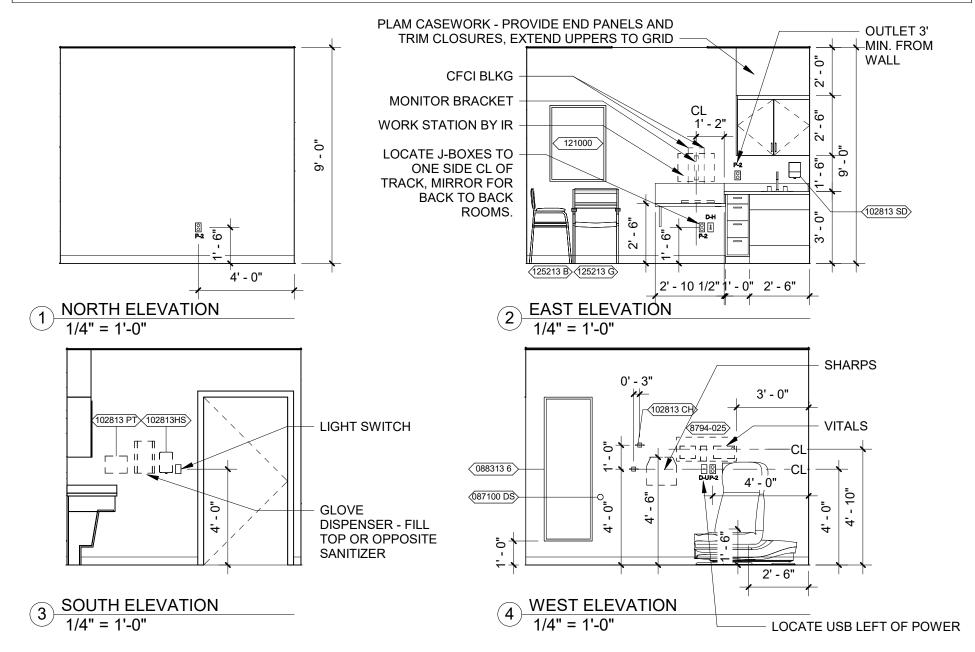
UTSW Special Considerations:

Refer to UTSW Design Guidelines to confirm light fixture types appropriate per project.

Tracks shall be well supported above the ceiling.

Medical Center Facilities Management

Space:	Exam Room	Department:	Practice Based Clinics	Area: 115 SF
Drawing:	Elevations	Drawing Scale:	1/4" = 1'-0"	Last Update: 05/16/2024



Space Design Guidelines - Basis of Design

Medical Center Facilities Management

Space: Exam Room Department: **Practice Based Clinics** Area: 115 SF

Drawing: Component Schedule Drawing Scale: NTS Last Update: 05/16/2024

					Utilities								
UTSW ID	Product / Manuf / Item	Qty	LF	1	2	3	4	5	6	7	8	Furnish	Comments
087100 DS	Door Stop	1		-	-	-	-	-	-	-	-	CFCI	
088313 6	Mirror, Float Glass, With SS Frame, 2' X 6'	1		-	-	-	-	-	-	-	-	CFCI	
102123 C	Curved Track, Surface Mounted, With Curtain	1	8'-7"	-	-	-	-	-	-	-	-	CFCI	IA specifies curtain look/finish
102813 CH	Hook, Garment, Double, SS, Surface Mounted	2		-	-	-	-	-	-	-	-	CFCI	
102813 PT	Dispenser, Paper Towel, SS, Surface Mounted	1		-	-	-	-	-	-	-	-	CFCI	*Confirm per contract/lease requirements
102813 SD	Dispenser, Soap, Disposable	1		-	-	-	-	-	-	-	-	CFCI	*Confirm per contract/lease requirements
102813HS	Dispenser, Hand Sanitizer, Wall Mtd.	1		-	-	-	-	-	-	-	-	CFCI	*Confirm per contract/lease requirements
121000	Artwork, Decorative, With Frame	1		-	-	-	-	-	-	-	-	OFOI	
125213 B	Chair, Bariatric, Side With Arms	1		-	-	-	-	-	-	-	-	OFOI	
125213 G	Guest Chair, Side With Arms	1		-	-	-	-	-	-	-	-	OFOI	
224216 L	Sink, bottom mount, solid surface	1		Υ	-	-	-	-	-	-	-	CFCI	
265119 UC	Under cabinet lights, LED	1		-	Υ	-	-	-	-	-	-	CFCI	
IR	Track and Bracket, Humanscale V612-0700-0000	1		-	-	-	-	-	-	-	-	OFOI	Install blocking behind track at least 4" above and below. Locate bottom of track 1" above backsplash.
RM-SGN	Room Sign, Per Standards	1		-	-	-	-	-	-	-	-	CFCI	Location confirmed by UTSW PM and UTSW sign shop
Step on Waste	Step on Waste	2		-	-	-	-	-	-	-	-	OFOI	

Utilities Key

1. Water / Drain - 1 sink and drain

2. Electricity - Standard power

3. MedGas

4. Misc Gas

5. Non MedGas

6. Vacuum

7. Data - Data and clinical data

8. Misc.

Furnish Key

OFOI - Owner Furnished, Owner Installed

OFVI - Owner Furnished, Vendor Installed

OFCI - Owner Furnished, Contractor Installed

CFCI - Contractor Furnished, Contractor Installed

UTSouthwestern
Medical Center
Facilities Management

Space:	Exam Room	Department:	Practice Based Clinics	Area: 115 SF
Drawing:	Data/Power Schedule	Drawing Scale:	NTS	Last Update: 05/16/2024

Electrical Fixtures

USTW ID	Item	Qty.
P-2	Power - Duplex - 120 V	5

Data Fixtures

ID	Nomenclature	Qty
D-H	DATA - Qty 2, USB - Qty 1	1
D-U	USB - Qty 1	1

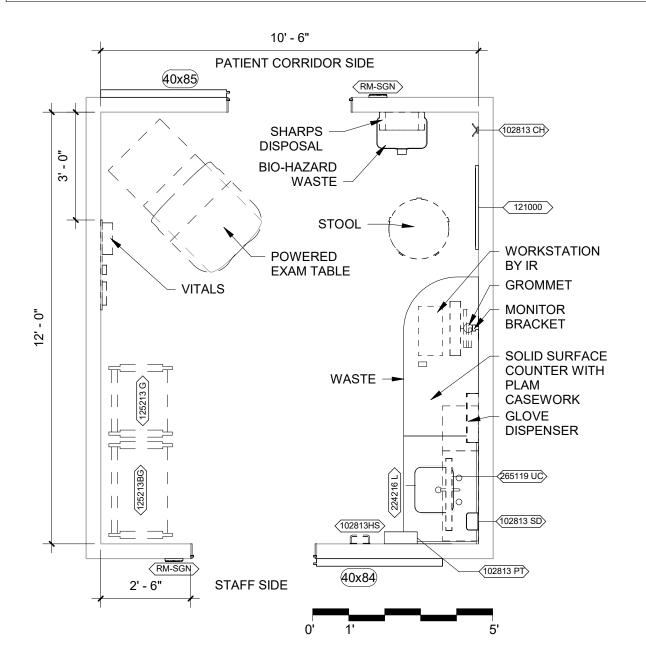
UTSouthwestern
Medical Center
Facilities Management

Space:	Exam - On Stage/Off Stage	Department:	Non-Hospital	Area: 126 SF
Drawing:	Room Isometric	Drawing Scale:	NTS	Last Update: 11/16/2023



Medical Center Facilities Management

Space:	Exam - On Stage/Off Stage	Department:	Non-Hospital	Area: 126 SF
Drawing:	Floor Plan	Drawing Scale:	3/8" = 1'-0"	Last Update: 11/16/2023



Space Narrative:

Information provided shall be confirmed with UTSW PM.

Furnish assignments shall be confirmed by the UTSW PM. Entity furnishing paper towel and soap dispensers shall be confirmed per project location and lease requirements.

Dashed equipment is specified per project by UTSW

Items noted with symbol are shown on the Component Schedule

Location of sharps container shown in this guideline shall be reviewed and approved by HSA (Health Systems Affairs)

UTSW Special Considerations:

Flooring: LVT

Base: Rubber Base

Ceiling: 2x2 ACT

Walls: Paint

Casework: Plastic Laminate, extend upper

casework to ceiling grid Countertops: Solid Surface

Blocking (BLKG) by GC shall be coordinated prior

to installation.

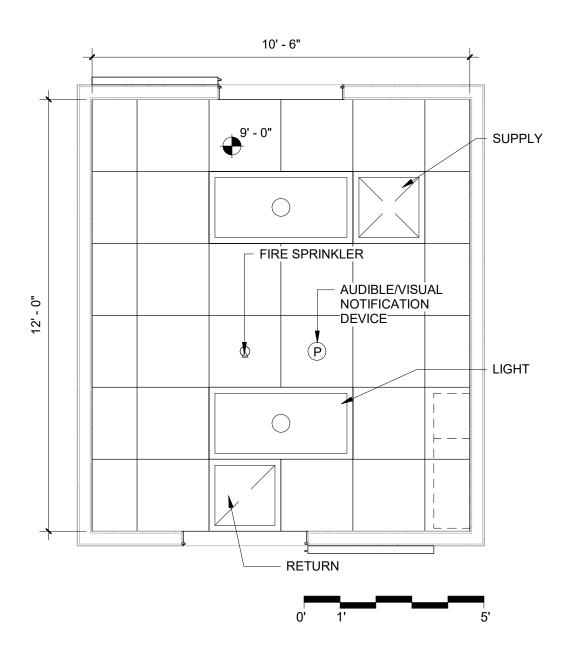
GC shall run conduit from the Data-H to Data-U for vitals connection to Epic at workstation, if present. Sliding doors shall have STC ratings and seals appropriate for maintaining privacy in a patient area.

This room type requires a shared vitals area which includes scale, blood pressure, temperature, etc.



Medical Center Facilities Management

Space:	Exam - On Stage/Off Stage	Department:	Non-Hospital	Area: 126 SF
Drawing:	Reflected Ceiling Plan	Drawing Scale:	3/8" = 1'-0"	Last Update: 11/16/2023



Space Narrative:

Fire and life safety elements will be designed and laid out per project requirements.

Typical ACT ceiling. Confirm NRC requirements with UTSW PM.

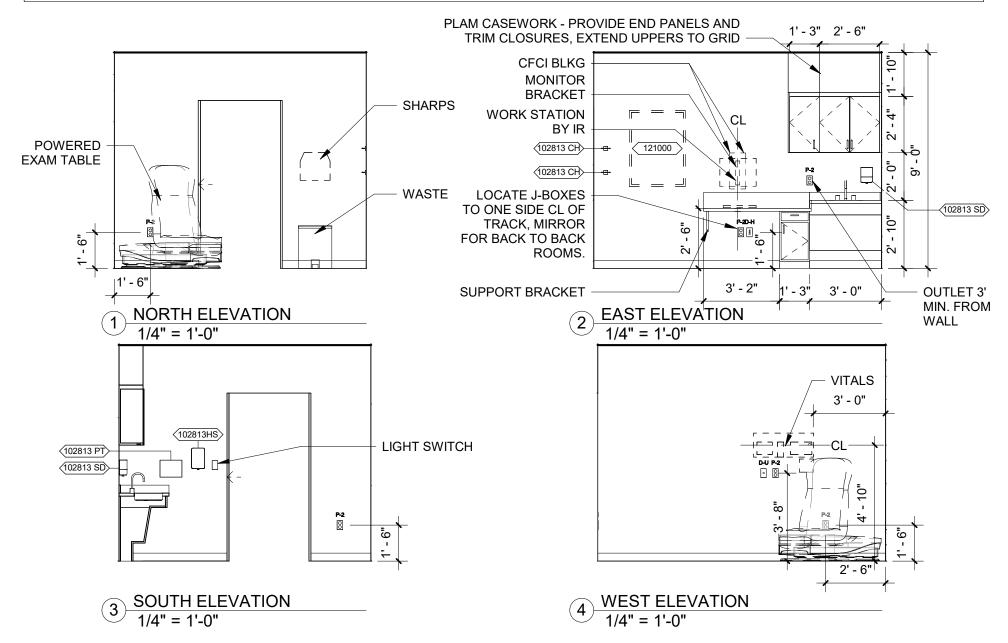
UTSW Special Considerations:

Refer to UTSW Design Guidelines to confirm light fixture types appropriate per project.

Tracks shall be well supported above the ceiling.

Space Design Guidelines - Basis of Design

Space:	Exam - On Stage/Off Stage	Department:	Non-Hospital	Area: 126 SF
Drawing:	Elevations	Drawing Scale:	1/4" = 1'-0"	Last Update: 11/16/2023



Space Design Guidelines - Basis of Design

Medical Center Facilities Management

Space: Exam - On Stage/Off Stage Department: Non-Hospital Area: 126 SF

Drawing: Component Schedule Drawing Scale: NTS Last Update: 11/16/2023

					Utilities								
UTSW ID	Product / Manuf / Item	Qty	LF	1	2	3	4	5	6	7	8	Furnish	Comments
102813 CH	Hook, Garment, Double, SS, Surface Mounted	2		-	-	-	-	-	-	-	-	CFCI	
102813 PT	Dispenser, Paper Towel, SS, Surface Mounted	1		-	-	-	-	-	-	-	-	CFCI	*Confirm with contract/lease requirements
102813 SD	Dispenser, Soap, Disposable	1		-	-	-	-	-	-	-	-	CFCI	*Confirm with contract/lease requirements
102813HS	Dispenser, Hand Sanitizer, Wall Mtd.	1		-	-	-	-	-	-	-	-	CFCI	*Confirm with contract/lease requirements
121000	Artwork, Decorative, With Frame	1		-	-	-	-	-	-	-	-	OFOI	
125213 G	Guest Chair, Side With Arms	1		-	-	-	-	-	-	-	-	OFOI	
125213BG	Chair, Bariatric, Side With Arms	1		-	-	-	-	-	-	-	-	OFOI	
224216 L	Sink, bottom mount, solid surface	1		Υ	-	-	-	-	-	-	-	CFCI	
265119 UC	Under cabinet lights, LED	1		-	Υ	-	-	-	-	-	-	CFCI	
IR	Track and Bracket, Humanscale V612-0700-0000	1		-	-	-	-	-	-	-	-	OFVI	Install blocking behind track at least 4" above and below. Locate bottom of track 1" above backsplash.
IR-WS	IR Clinical Workstation	1		-	Υ	-	-	-	-	Υ	-	OFOI	
RM-SGN	Room Sign, Per Standards	2		-	-	-	-	-	-	-	-	CFCI	Location confirmed by UTSW PM and UTSW sign shop
WASTE	Step on Waste	1		-	-	-	-	-	-	-	-	OFOI	

Utilities Key

- 1. Water / Drain
- 2. Electricity Standard power
- 3. MedGas
- 4. Misc Gas

5. Non MedGas

- 6. Vacuum
- 7. Data Data and clinical data
- 8. Misc.

Furnish Key

- OFOI Owner Furnished, Owner Installed
- OFVI Owner Furnished, Vendor Installed
- OFCI Owner Furnished, Contractor Installed
- CFCI Contractor Furnished, Contractor Installed

Space Design Guidelines - Basis of Design

Medical Center Facilities Management

Space:	Exam - On Stage/Off Stage	Department:	Non-Hospital	Area: 126 SF
Drawing:	Data/Power Schedule	Drawing Scale:	NTS	Last Update: 11/16/2023

Electrical Fixtures

USTW ID	ltem	Qty.		
P-2	Power - Duplex - 120 V	6		

Data Fixtures

ID	Nomenclature	Qty
5	D.T. 0. 0. 10D 0. 4	
D-H	DATA - Qty 2, USB - Qty 1	1
D-U	USB - Qty 1	1

UTSouthwestern
Medical Center
Facilities Management

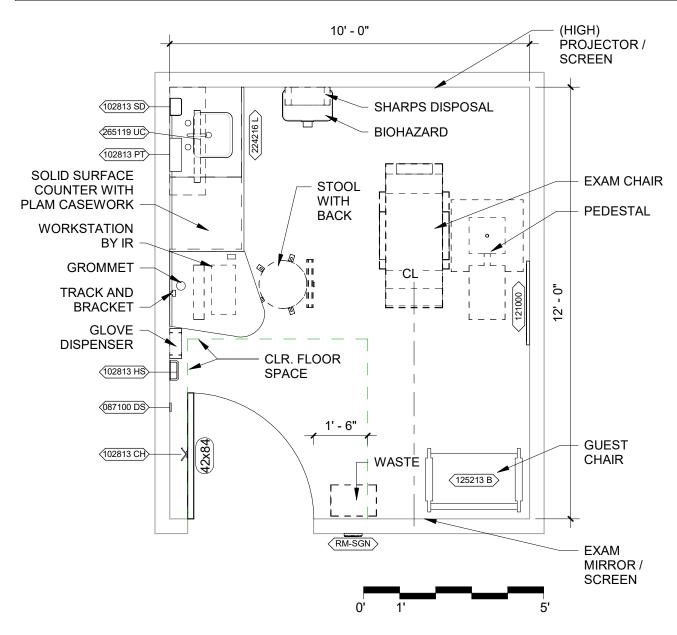
Space:	Eye Lane	Department:	Non-Hospital	Area: 120 SF
Drawing:	Room Isometric	Drawing Scale:	NTS	Last Update: 05/16/2024



Space Design Guidelines - Basis of Design

Medical Center
Facilities Management

Space:	Eye Lane	Department:	Non-Hospital	Area: 120 SF
Drawing:	Floor Plan	Drawing Scale:	3/8" = 1'-0"	Last Update: 05/16/2024



Space Narrative:

Information provided shall be confirmed with UTSW

PΜ

Furnish assignments shall be confirmed by the UTSW PM. Entity furnishing paper towel and soap dispensers shall be confirmed per project location and lease requirements.

Dashed equipment is specified per project by UTSW

Items noted with symbol are shown on the Component Schedule

Location of sharps container shown in this guideline shall be reviewed and approved by HSA (Health Systems Affairs)

UTSW Special Considerations:

Flooring: LVT

Base: Rubber Base

Ceiling: ACT Walls: Paint

Casework: Plastic Laminate, extend upper casework to ceiling grid. Special Sizing: Top drawers must provide a minimum of 3" in height

and 21" in width. Confirm with users.

Countertops: Solid Surface

Blocking (BLKG) by GC shall be coordinated prior to installation.

GC shall run conduit from the Data-H to Data-U for vitals connection to Epic at workstation, if present.

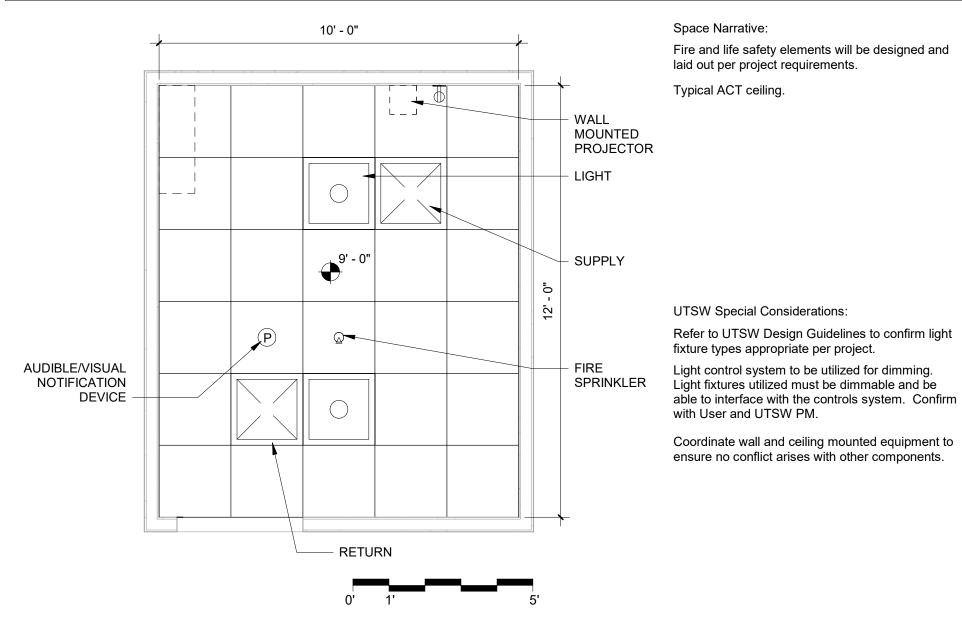
Power for exam chair and pedestal will be from the wall outlet.

Vendor providing projector and other equipment will need to confirm power and data requirements as well as locations per project. GC to provide all infrastructure including any back boxes and conduit for wired connections

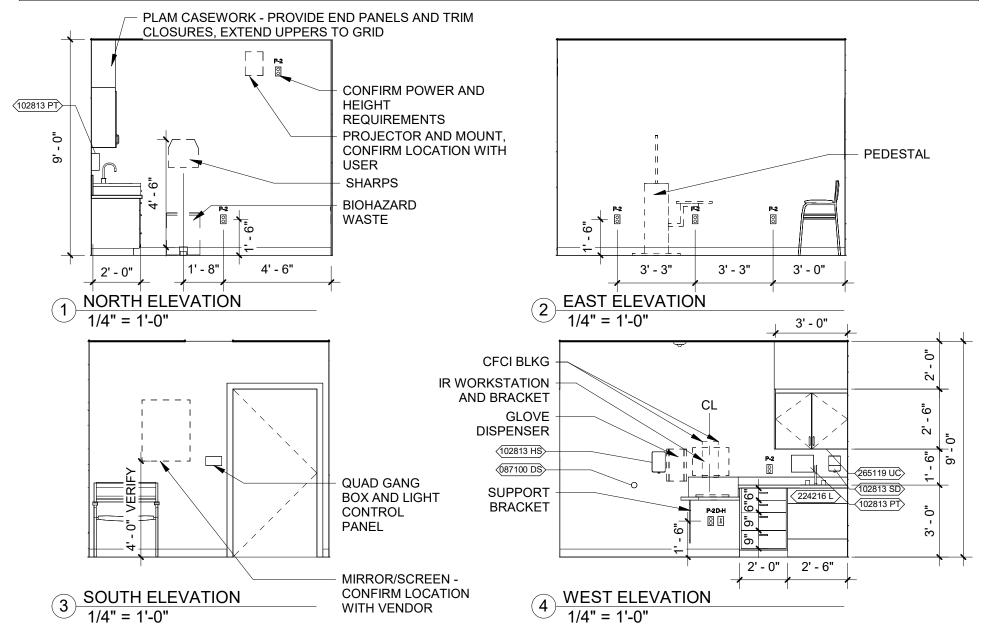
Provide black-out roller shades if windows are present.



Space:	Eye Lane	Department:	Non-Hospital	Area: 120 SF
Drawing:	Reflected Ceiling Plan	Drawing Scale:	3/8" = 1'-0"	Last Update: 05/16/2024



Space:	Eye Lane	Department:	Non-Hospital	Area: 120 SF
Drawing:	Elevations	Drawing Scale:	1/4" = 1'-0"	Last Update: 05/16/2024



Space Design Guidelines - Basis of Design

Medical Center Facilities Management

Space: Eye Lane Department: Non-Hospital Area: 120 SF

Drawing: Component Schedule Drawing Scale: NTS Last Update: 05/16/2024

					Utilities								
UTSW ID	Product / Manuf / Item	Qty	LF	1	2	3	4	5	6	7	8	Furnish	Comments
087100 DS	Door Stop	1		-	-	-	-	-	-	-	-	CFCI	
102813 CH	Hook, Garment, Double, SS, Surface Mounted	1		-	-	-	-	-	-	-	-	CFCI	
102813 HS	Dispenser, Hand Sanitizer, Wall Mtd	1		-	-	-	-	-	-	-	-	CFCI	*Confirm per contract/lease requirements
102813 PT	Dispenser, Paper Towel, SS, Surface Mounted	1		-	-	-	-	-	-	-	-	CFCI	*Confirm per contract/lease requirements
102813 SD	Dispenser, Soap, Disposable	1		-	-	-	-	-	-	-	-	CFCI	*Confirm per contract/lease requirements
121000	Artwork, Decorative, With Frame	1		-	-	-	-	-	-	-	-	OFOI	
125213 B	Chair, Bariatric, Side With Arms	1		-	-	-	-	-	-	-	-	OFOI	
224216 L	Sink, bottom mount, solid surface	1		Υ	-	-	-	-	-	-	-	CFCI	
265119 UC	Under cabinet lights, LED	1		-	Υ	-	-	-	-	-	-	CFCI	Local dimmer
IR	Track and Bracket, Humanscale	1		-	-	-	-	-	-	-	-	OFVI	Install blocking behind track at least 4" above and below. Locate bottom of track 1" above backsplash.
RM-SGN	Room Sign, Per Standards	1		-	-	-	-	-	-	-	-	CFCI	Location confirmed by UTSW PM and UTSW sign shop
WASTE	Step on Waste	1		-	-	-	-	-	-	-	-	OFOI	

Utilities Key

1. Water / Drain - 1 sink and drain

2. Electricity - Standard power

3. MedGas

4. Misc Gas

5. Non MedGas

6. Vacuum

7. Data - Data and clinical data

8. Misc.

Furnish Key

OFOI - Owner Furnished, Owner Installed

OFVI - Owner Furnished, Vendor Installed

OFCI - Owner Furnished, Contractor Installed

CFCI - Contractor Furnished, Contractor Installed

UTSouthwestern Medical Center Facilities Management **Space Design Guidelines - Basis of Design**

Space:	Eye Lane	Department:	Non-Hospital	Area: 120 SF
Drawing:	Data/Power Schedule	Drawing Scale:	NTS	Last Update: 05/16/2024

Electrical Fixtures

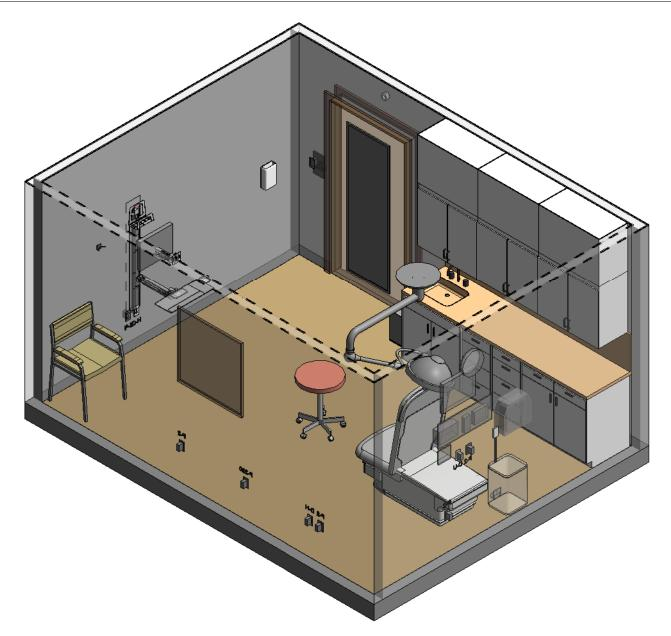
Item	Qty.
wer - Dunley - 120 V	8
	wer - Duplex - 120 V

Data Fixtures

ID	Nomenclature	Qty
D-U	USB - Qty 1	1

UTSouthwestern
Medical Center
Facilities Management

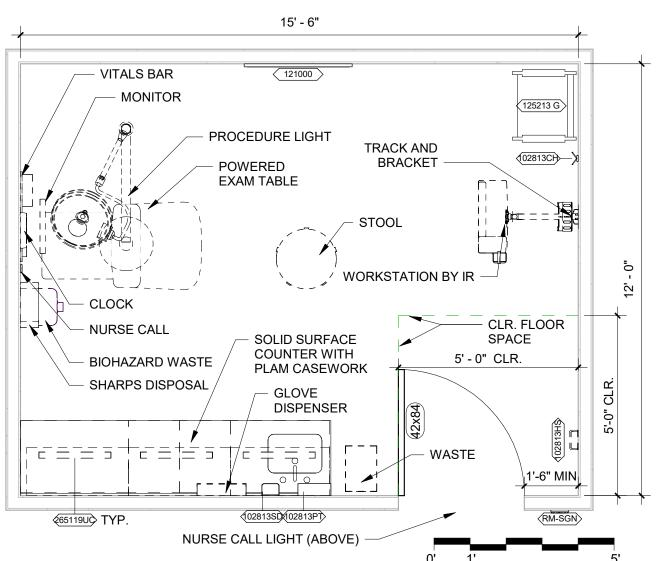
Space:	Procedure Room	Department:	Practice Based Clinic	Area: 150 SF
Drawing:	Room Isometric	Drawing Scale:	NTS	Last Update: 11/16/2023



Space Design Guidelines - Basis of Design

Medical Center
Facilities Management

Space:	Procedure Room	Department:	Practice Based Clinic	Area: 150 SF
Drawing:	Floor Plan	Drawing Scale:	3/8" = 1'-0"	Last Update: 11/16/2023



Space Narrative:

Information provided shall be confirmed with UTSW PM.

Furnish assignments shall be confirmed by the UTSW PM. Entity furnishing paper towel and soap dispensers shall be confirmed per project location and lease requirements.

Dashed equipment is specified per project by UTSW

Items noted with symbol are shown on the Component Schedule

Location of sharps container shown in this guideline shall be reviewed and approved by HSA (Health Systems Affairs)

UTSW Special Considerations:

Flooring: Sheet Vinyl, welded seams

Base: Coved
Ceiling: 2x2 ACT

Walls: Paint

Casework: Plastic Laminate, extend upper

casework to ceiling grid Countertops: Solid Surface

Blocking (BLKG) by GC shall be coordinated prior to installation.

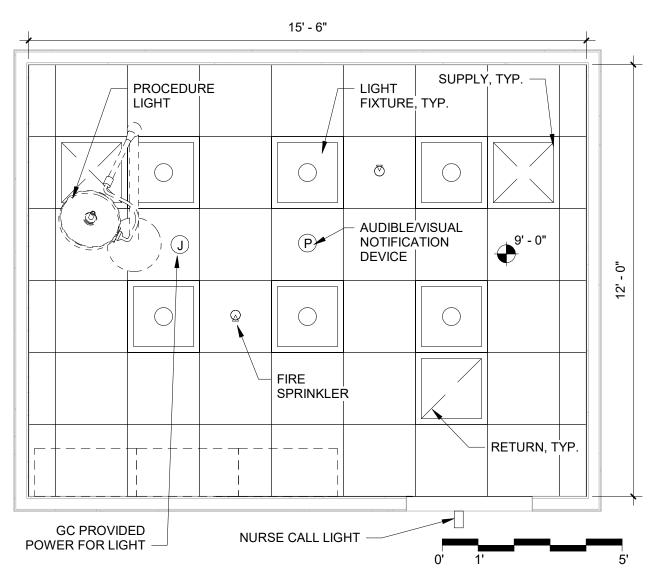
GC shall run conduit from the Data-H to Data-U for vitals connection to Epic at workstation, if present.

Unistrut support required for procedure light. Coordinate with UTSW PM for additional information.



Medical Center Facilities Management

Space:	Procedure Room	Department:	Practice Based Clinic	Area: 150 SF
Drawing:	Reflected Ceiling Plan	Drawing Scale:	3/8" = 1'-0"	Last Update: 11/16/2023



Space Narrative:

Fire and life safety elements will be designed and laid out per project requirements.

Typical 2x2 ACT ceiling.

UTSW Special Considerations:

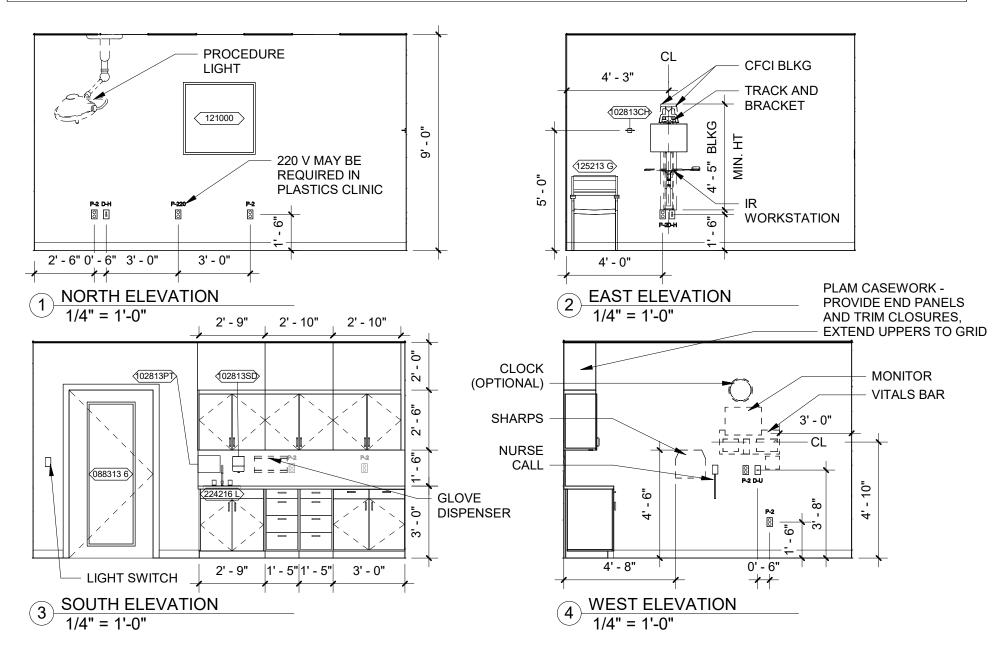
Refer to UTSW Design Guidelines to confirm light fixture types appropriate per project.

Junction box and power installed above the ceiling by GC to service procedure lights.

GC will install the light base to the provided structural support. UTSW's light vendor will install the light to the base.

Procedure rooms for dermatology or plastics may require increased exhaust.

Space:	Procedure Room	Department:	Practice Based Clinic	Area:	150 SF
Drawing:	Elevations	Drawing Scale:	1/4" = 1'-0"	Last Upo	date: 11/16/2023



Space Design Guidelines - Basis of Design

Medical Center Facilities Management

Space: Procedure Room Department: Practice Based Clinic Area: 150 SF

Drawing: Component Schedule Drawing Scale: NTS Last Update: 11/16/2023

							Util	ities					
UTSW ID	Product / Manuf / Item	Qty	LF	1	2	3	4	5	6	7	8	Furnish	Comments
088313 6	Mirror, Float Glass, With SS Frame, 2' X 6'	1		-	-	-	-	-	-	-	-	CFCI	Install on back of door
102813CH	Hook, Garment, Double, SS, Surface Mounted	1		-	-	-	-	-	-	-	-	CFCI	
102813HS	Dispenser, Hand Sanitizer, Wall Mtd.	1		-	-	-	-	-	-	-	-	CFCI	*Confirm per contract/lease requirements
102813PT	Dispenser, Paper Towel, SS, Surface Mounted	1		-	-	-	-	-	-	-	-	CFCI	*Confirm per contract/lease requirements
102813SD	Dispenser, Soap, Disposable	1		-	-	-	-	-	-	-	-	CFCI	*Confirm per contract/lease requirements
121000	Artwork, Decorative, With Frame	1		-	-	-	-	-	-	-	-	OFOI	
125213 G	Guest Chair, Side With Arms	1		-	-	-	-	-	-	-	-	OFOI	
224216 L	Sink, bottom mount, solid surface	1		Υ	-	-	-	-	-	-	-	CFCI	
265119UC	Under cabinet lights, LED	3		-	Υ	-	-	-	-	-	-	CFCI	
IR	Track and Bracket, Humanscale V647	1		-	-	-	-	-	-	-	-	OFOI	Install blocking behind track starting at least 4" above and below track. Begin blocking 2" above junction boxes.
RM-SGN	Room Sign, Per Standards	1		-	-	-	-	-	-	-	-	CFCI	Location confirmed by UTSW PM and UTSW sign shop
RNCALL	Nurse Call Button	1		-	-	-	-	-	-	-	Y	CFCI	Includes light installed in hallway

Utilities Key

- 1. Water / Drain 1 sink and drain
- 2. Electricity Standard power
- 3. MedGas
- 4. Misc Gas

- 5. Non MedGas
- 6. Vacuum
- 7. Data Data and clinical data
- 8. Misc.

Furnish Key

- OFOI Owner Furnished, Owner Installed
- OFVI Owner Furnished, Vendor Installed
- OFCI Owner Furnished, Contractor Installed
- CFCI Contractor Furnished, Contractor Installed

UTSouthwestern
Medical Center
Facilities Management

Space:	Procedure Room	Department:	Practice Based Clinic	Area: 150 SF		
Drawing:	Data/Power Schedule	Drawing Scale:	NTS	Last Update: 11/16/2023		

Electrical Fixtures

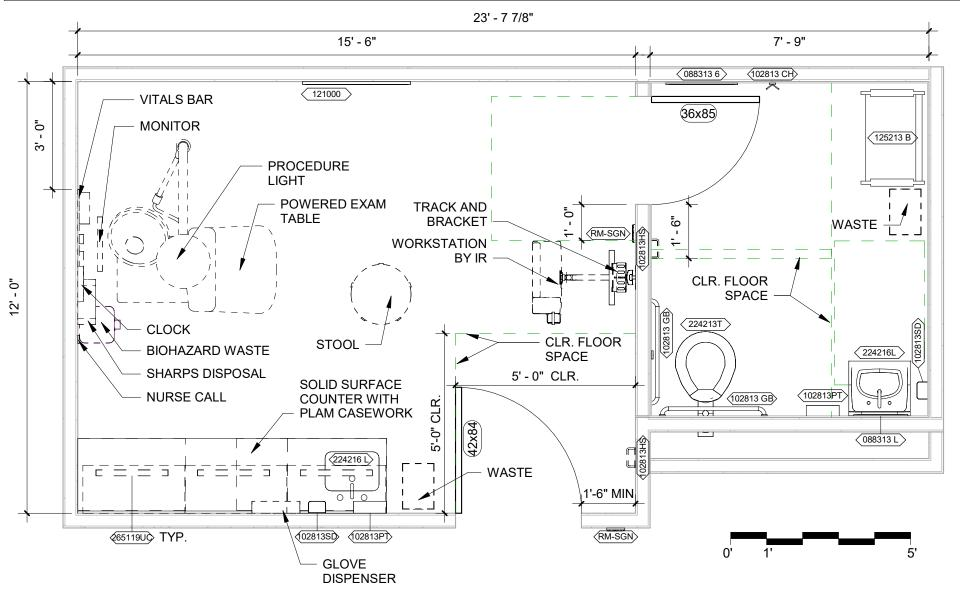
USTW I	D Item	Qty.
	Power - Junction box	1
J		1
P-2	Power - Duplex - 120 V	7
P-220	Power - Duplex - 220 V	1
	Data Fixtures	
UTSW ID	Item	Qty
ЬΠ	Data Ohi 2 USB Ohi 1	2
D-H	Data - Qty 2, USB - Qty 1	2
D-U	USB - Qty 1	1

UTSouthwestern
Medical Center
Facilities Management

Space:	Procedure Room with Toilet	Department:	Practice Based Clinic	Area:	289 SF
Drawing:	Room Isometric	Drawing Scale:	NTS	Last Upo	date: 11/16/2023



Space:	Procedure Room with Toilet	Department:	Practice Based Clinic	Area: 289 SF
Drawing:	Floor Plan	Drawing Scale:	3/8" = 1'-0"	Last Update: 11/16/2023



Space Design Guidelines - Basis of Design

Medical Center Facilities Management

Space:	Procedure Room with Toilet	Department:	Practice Based Clinic	Area:	289 SF
Drawing:	Space Notes	Drawing Scale:	NTS	Last Up	odate: 11/16/2023

Plan Space Narrative:

Information provided shall be confirmed with UTSW PM.

Furnish assignments shall be confirmed by the UTSW PM. Entity furnishing paper towel and soap dispensers shall be confirmed per project location and lease requirements.

Dashed equipment is specified per project by UTSW

Items noted with symbol are shown on the Component Schedule

Procedure rooms for dermatology or plastics may require increased exhaust.

Location of sharps container shown in this guideline shall be reviewed and approved by HSA (Health Systems Affairs)

UTSW Special Plan Considerations:

Flooring: PRO: Sheet Vinyl, welded seams TLT: Tile *Provide smooth flooring transition without lip or raised strip

Base: PRO: Coved TLT: Tile

Ceiling: PRO: 2x2 ACT TLT: Painted gypsum, epoxy paint

Walls: PRO: Paint TLT: Tile, Epoxy paint

Casework: PRO: Plastic Laminate, extend upper casework to ceiling grid

Countertops: PRO: Solid Surface

Blocking (BLKG) by GC shall be coordinated prior to installation.

GC shall run conduit from the Data-H to Data-U for vitals connection to Epic at workstation, if present.

Unistrut support required for procedure light. Coordinate with UTSW PM for additional information.

RCP Space Narrative:

Fire and life safety elements will be designed and laid out per project requirements.

Typical 2x2 ACT ceiling in procedure room with gypsum in toilet room.

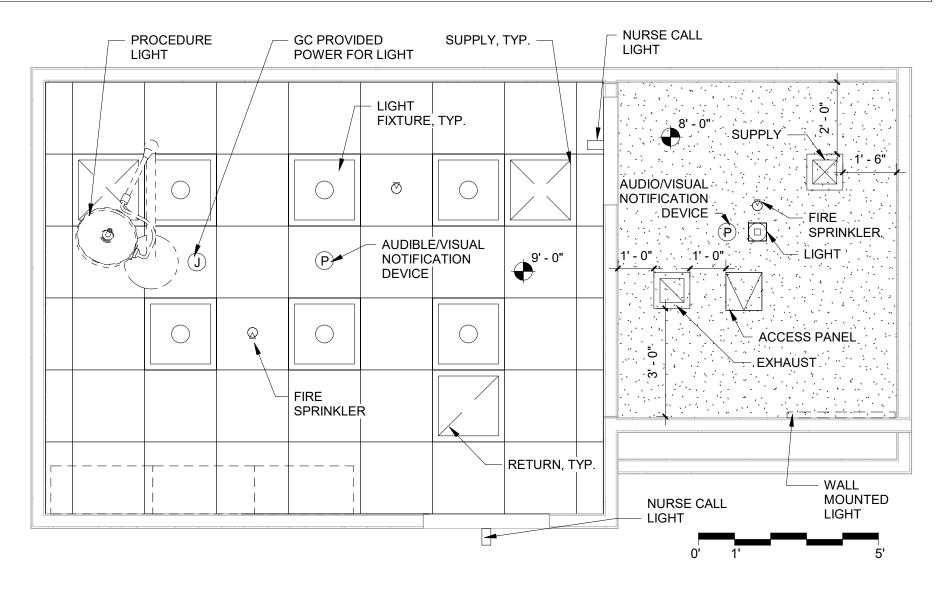
UTSW Special RCP Considerations:

Refer to UTSW Design Guidelines to confirm light fixture types appropriate per project.

Junction box and power installed above the ceiling by GC to service procedure lights. GC will install light base to the provided structural support. UTSW's light vendor will install the light to the base.

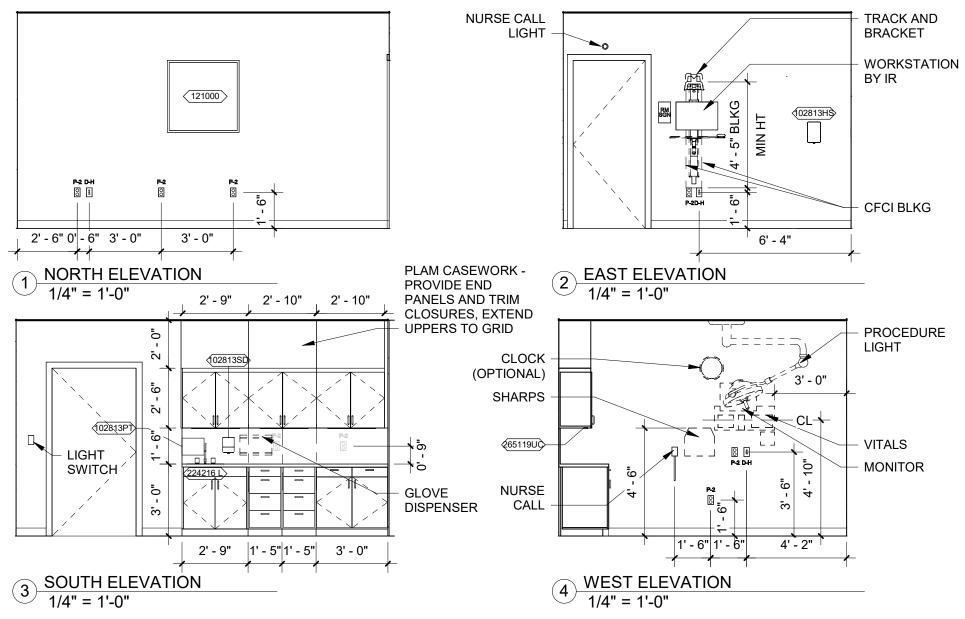
Room light fixtures must be dimmable.

Space:	Procedure Room with Toilet	Department:	Practice Based Clinic	Area: 289 SF
Drawing:	Reflected Ceiling Plan	Drawing Scale:	3/8" = 1'-0"	Last Update: 11/16/2023



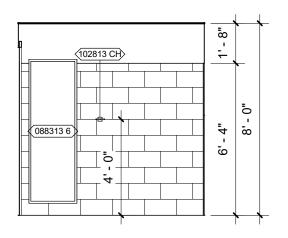
Space Design Guidelines - Basis of Design

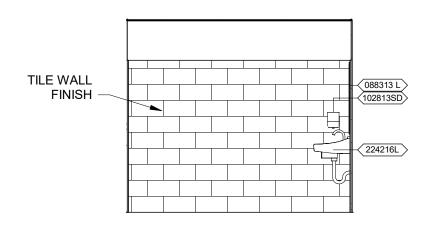
Space:	Procedure Room with Toilet	Department:	Practice Based Clinic	Area: 289 SF
Drawing:	Elevations	Drawing Scale:	1/4" = 1'-0"	Last Update: 11/16/2023



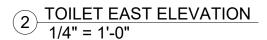
Medical Center Facilities Management

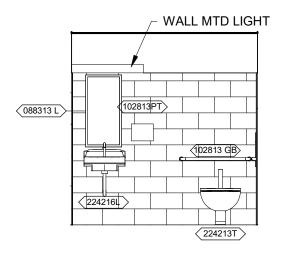
Space:	Procedure Room with Toilet	Department:	Practice Based Clinic	Area: 289 SF
Drawing:	Toilet Elevations	Drawing Scale:	1/4" = 1'-0"	Last Update: 11/16/2023

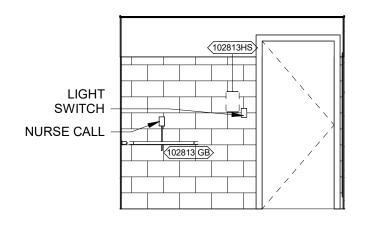












3 TOILET SOUTH ELEVATION 1/4" = 1'-0"

4 TOILET WEST ELEVATION
1/4" = 1'-0"

Space Design Guidelines - Basis of Design

Medical Center Facilities Management

Space: Procedure Room with Toilet Department: Practice Based Clinic Area: 289 SF

Drawing: Component Schedule Drawing Scale: NTS Last Update: 11/16/2023

							Util	ities					
UTSW ID	Product / Manuf / Item	Qty	LF	1	2	3	4	5	6	7	8	Furnish	Comments
088313 6	Mirror, Float Glass, With SS Frame, 2' X 6'	1		-	-	-	-	-	-	-	-	CFCI	
088313 L	Mirror, Float Glass, With SS Frame	1		-	-	-	-	-				CFCI	
102813 CH	Hook, Garment, Double, SS, Surface Mounted	1		-	-	-	-	-	-	-	-	CFCI	
102813 GB	Grab Bar, 1-1/4" Dia., SS, 2 Wall, W/C Accessible	2		-	-	-	-	-				CFCI	
102813HS	Dispenser, Hand Sanitizer, Wall Mtd.	2		-	-	-	-	-	-	-	-	CFCI	*Confirm per contract/lease requirements
102813PT	Dispenser, Paper Towel, SS, Surface Mounted	3		-	-	-	-	-	-	-	-	CFCI	*Confirm per contract/lease requirements
102813SD	Dispenser, Soap, Disposable	3		-	-	-	-	-	-	-	-	CFCI	*Confirm per contract/lease requirements
121000	Artwork, Decorative, With Frame	1		-	-	-	-	-	-	-	-	OFOI	
125213 B	Chair, Bariatric, Side With Arms	1		-	-	-	-	-	-	-	-	OFOI	
224213T	Toilet, Vitreous China, Slab Type	1		Υ	-	-	-	-	-	-	-	CFCI	
224216 L	Sink, bottom mount, solid surface	1		Υ	-	-	-	-	-	-	-	CFCI	
224216L	Lavatory, Vitreous China, Slab Type	1		Υ	-	-	-	-	-	-	-	CFCI	Includes pipe insulation
265119UC	Under cabinet lights, LED	3		-	Υ	-	-	-	-	-	-	CFCI	
IR	Track and Bracket, Humanscale V647	1		-	-	-	-	-	-	-	-	OFOI	Install blocking behind track starting at least 4" above and below track. Begin blocking 2" above junction boxes.
RM-SGN	Room Sign, Per Standards	2		-	-	-	-	-	-	-	-	CFCI	Location confirmed by UTSW PM and UTSW sign shop
RNCALL	Nurse Call Button	2		-	-	-	-	-	-	-	Y	CFCI	*Hospital based only. Includes light fixture in hallway

Utilities Key

- 1. Water / Drain 1 sink and drain
- 2. Electricity Standard power
- 3. MedGas
- 4. Misc Gas

- 5. Non MedGas
- 6. Vacuum
- 7. Data Data and clinical data
- 8. Misc.

Furnish Key

- OFOI Owner Furnished, Owner Installed
- OFVI Owner Furnished, Vendor Installed
- OFCI Owner Furnished, Contractor Installed
- CFCI Contractor Furnished, Contractor Installed

UTSouthwestern
Medical Center
Facilities Management

Space:	Procedure Room with Toilet	Department:	Practice Based Clinic	Area: 289 SF
Drawing:	Data/Power Schedule	Drawing Scale:	NTS	Last Update: 11/16/2023

Electrical Fixtures

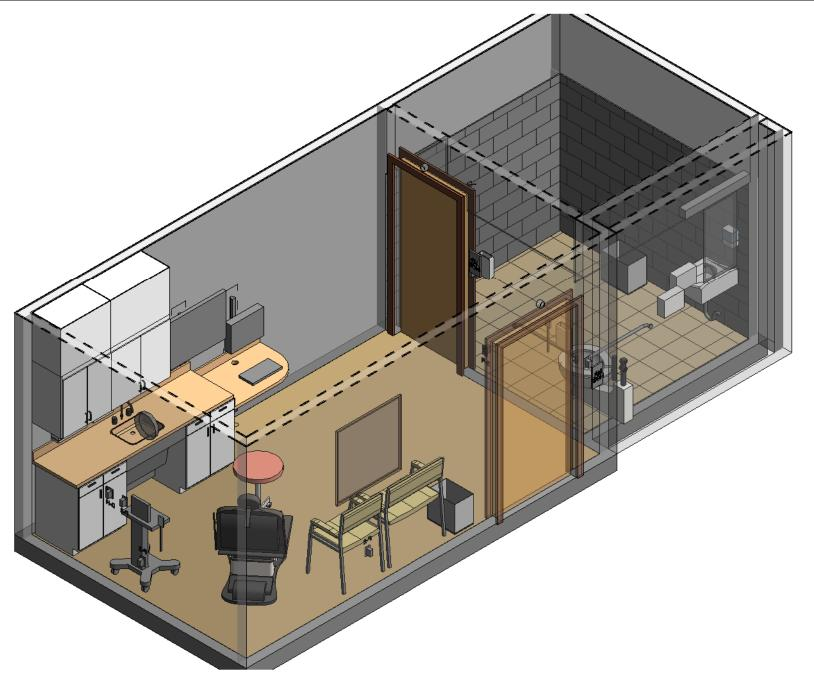
USTW ID	Item	Qty.		
J	Power - Junction box	1		
P-2	Power - Duplex - 120 V	8		

Data Fixtures

UTSW ID	Item	Qty
D-H	Data - Qty 2, USB - Qty 1	2
D-U	USB - Qty 1	1

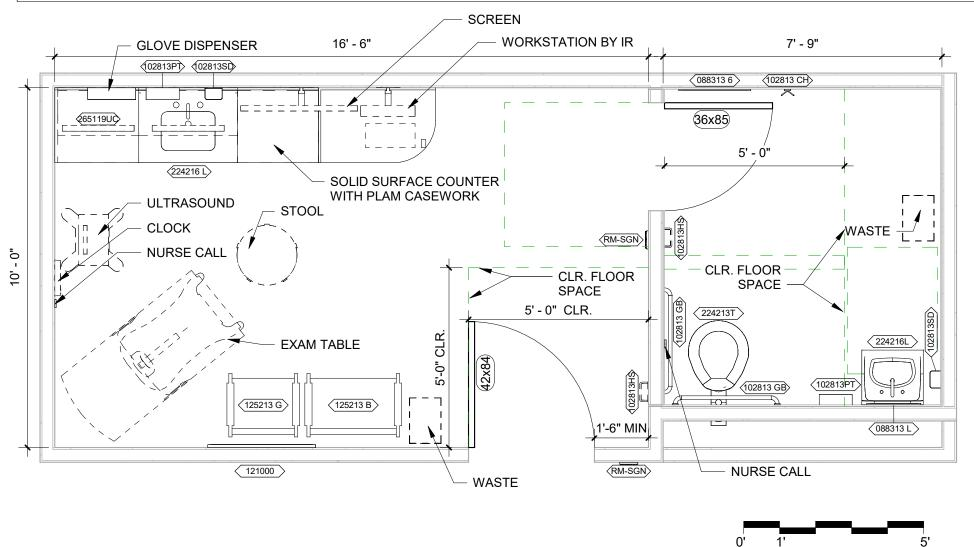
UTSouthwestern
Medical Center
Facilities Management

Space:	Ultrasound / Sonogram	Department:	Practice Based Clinic	Area: 233 SF
Drawing:	Room Isometric	Drawing Scale:	NTS	Last Update: 11/16/2023



Space Design Guidelines - Basis of Design

Space:	Ultrasound / Sonogram	Department:	Practice Based Clinic	Area: 233 SF
Drawing:	Floor Plan	Drawing Scale:	3/8" = 1'-0"	Last Update: 11/16/2023



Space Design Guidelines - Basis of Design

Medical Center Facilities Management

Space:	Ultrasound / Sonogram	Department:	Practice Based Clinic	Area: 233 SF			
Drawing:	Space Notes	Drawing Scale:	NTS	Last Update: 11/16/2023			

Plan Space Narrative:

Information provided shall be confirmed with UTSW PM.

Furnish assignments shall be confirmed by the UTSW PM. Entity furnishing paper towel and soap dispensers shall be confirmed per project location and lease requirements.

Dashed equipment is specified per project by UTSW

Items noted with symbol are shown on the Component Schedule

Toilet may not be incorporated into all planned spaces. Confirm with UTSW PM.

UTSW Special Plan Considerations:

Flooring: LVT TLT: Tile *Provide smooth flooring transition without lip or raised strip

Base: Rubber Base TLT: Tile

Ceiling: 2x2 ACT TLT: Gypsum, epoxy paint

Walls: Paint TLT: Tile, Epoxy paint

Casework: Plastic Laminate, extend upper casework to ceiling grid.

Countertops: Solid Surface

Blocking (BLKG) by GC shall be coordinated prior to installation.

GC shall run conduit from the Data-H to Data-U for vitals connection to Epic at workstation, if present.

Provide black-out roller shades if windows are present.

RCP Space Narrative:

Fire and life safety elements will be designed and laid out per project requirements.

Final layouts of access panels shall provide easy access to items with maintenance requirements.

Ultrasound room will have 2x2 ACT ceiling and gypsum in the toilet room.

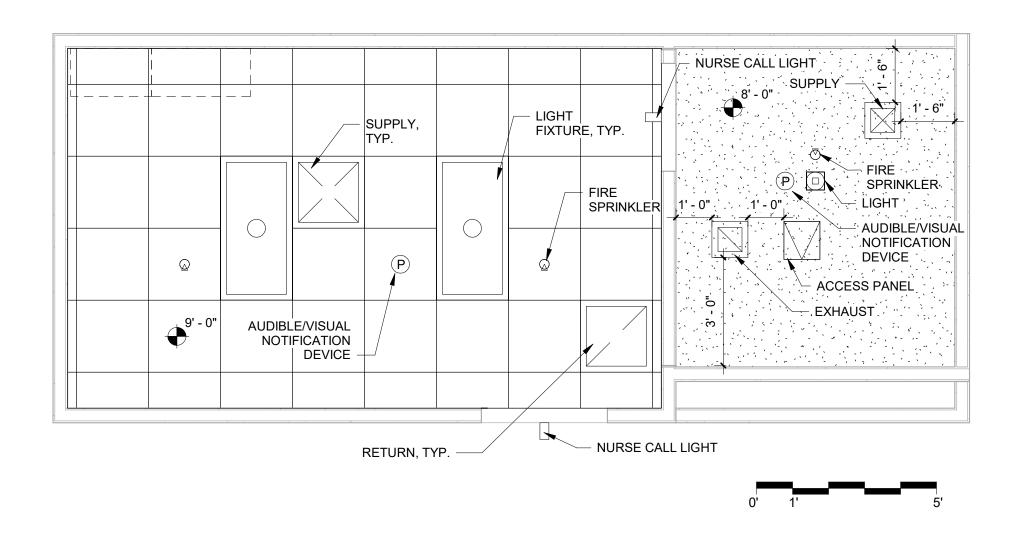
UTSW Special RCP Considerations:

Refer to UTSW Design Guidelines to confirm light fixture types appropriate per project.

Fixtures shall be dimmable to provide full range from low light for exams to full light levels for cleaning.

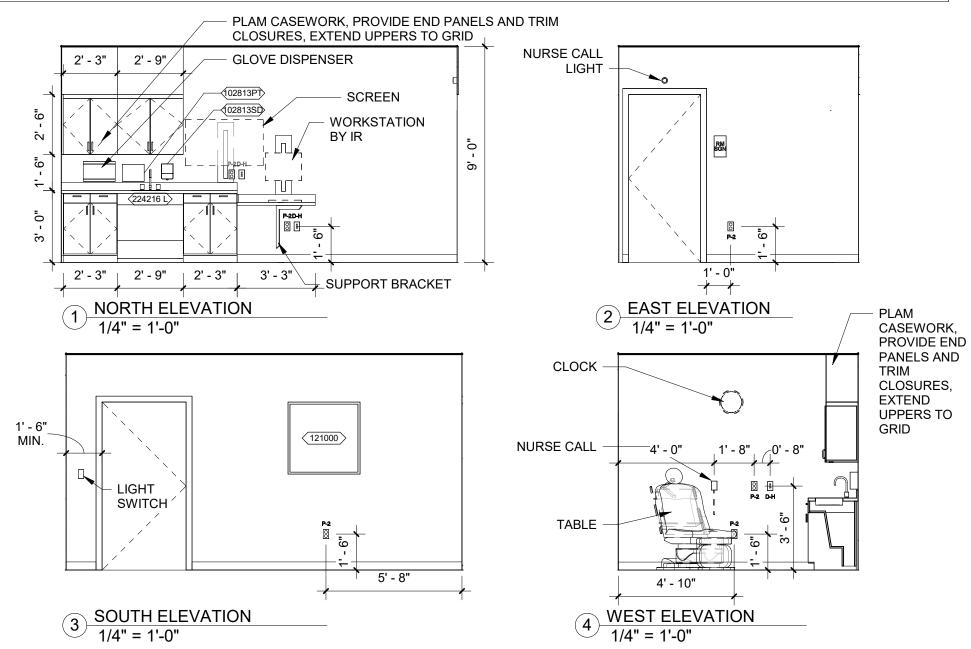
Nurse call stations from both toilet room and patient area shall drive the corridor light as well as activiate an indication at the nurse console.

Space:	Ultrasound / Sonogram	Department:	Practice Based Clinic	Area: 233 SF
Drawing:	Reflected Ceiling Plan	Drawing Scale:	3/8" = 1'-0"	Last Update: 11/16/2023



Space Design Guidelines - Basis of Design

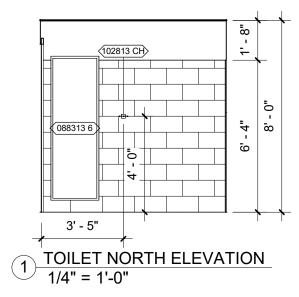
Space:	Ultrasound / Sonogram	Department:	Practice Based Clinic	Area: 233 SF
Drawing:	Elevations	Drawing Scale:	1/4" = 1'-0"	Last Update: 11/16/2023

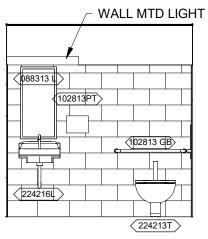


Space Design Guidelines - Basis of Design

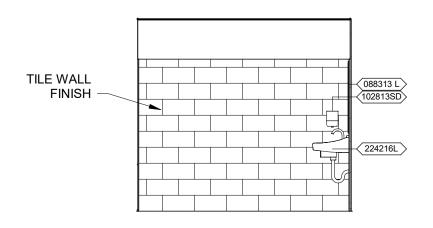
Medical Center Facilities Management

Space:	Ultrasound / Sonogram	Department:	Practice Based Clinic	Area: 233 SF
Drawing:	Toilet Elevations	Drawing Scale:	1/4" = 1'-0"	Last Update: 11/16/2023

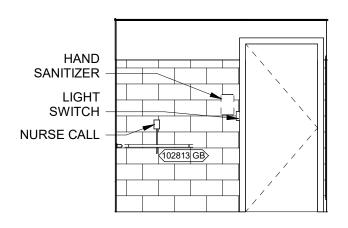








2 TOILET EAST ELEVATION
1/4" = 1'-0"



4 TOILET WEST ELEVATION
1/4" = 1'-0"

Space Design Guidelines - Basis of Design

Medical Center Facilities Management

Space: Ultrasound / Sonogram Department: Practice Based Clinic Area: 233 SF

Drawing: Component Schedule Drawing Scale: NTS Last Update: 11/16/2023

							Util	ities					
UTSW ID	Product / Manuf / Item	Qty	LF	1	2	3	4	5	6	7	8	Furnish	Comments
088313 6	Mirror, Float Glass, With SS Frame, 2' X 6'	1		-	-	-	-	-	-	-	-	CFCI	
088313 L	Mirror, Float Glass, With SS Frame	1		-	-	-	-	-				CFCI	
102813 CH	Hook, Garment, Double, SS, Surface Mounted	1		-	-	-	-	-	-	-	-	CFCI	
102813 GB	Grab Bar, 1-1/4" Dia., SS, 2 Wall, W/C Accessible	2		-	-	-	-	-				CFCI	
102813HS	Dispenser, Hand Sanitizer, Wall Mtd.	2		-	-	-	-	-	-	-	-	CFCI	*Confirm per contract/lease requirements
102813PT	Dispenser, Paper Towel, SS, Surface Mounted	3		-	-	-	-	-	-	-	-	CFCI	*Confirm per contract/lease requirements
102813SD	Dispenser, Soap, Disposable	3		-	-	-	-	-	-	-	-	CFCI	*Confirm per contract/lease requirements
121000	Artwork, Decorative, With Frame	1		-	-	-	-	-	-	-	-	OFOI	
125213 B	Chair, Bariatric, Side With Arms	1		-	-	-	-	-	-	-	-	OFOI	
125213 G	Guest Chair, Side With Arms	1		-	-	-	-	-	-	-	-	OFOI	
224213T	Toilet, Vitreous China, Slab Type	1		Υ	-	-	-	-	-	-	-	CFCI	
224216 L	Sink, bottom mount, solid surface	1		Υ	-	-	-	-	-	-	-	CFCI	
224216L	Lavatory, Vitreous China, Slab Type	1		Υ	-	-	-	-	-	-	-	CFCI	Includes pipe insulation
265119UC	Under cabinet lights, LED	2		-	Υ	-	-	-	-	-	-	CFCI	
IR	Track and Bracket, Humanscale V612-0700-0000	2		-	-	-	-	-	-	-	-	OFOI	Install blocking behind track starting at least 4" above and below track. Locate bottom of track 1" above top of backsplash.
IR - VS	View Screen	1		-	Υ	-	-	-	-	Y	-	OFOI	Install blocking for mounting device.
IR-WS	Clinical Workstation	1		-	Υ	-	-	-	-	Υ	-	OFOI	
RM-SGN	Room Sign, Per Standards	2		-	-	-	-	-	-	-	-	CFCI	Location confirmed by UTSW PM and UTSW sign shop
RNCALL	Nurse Call Button	2		-	Υ	-	-	-	-	Y	-	CFCI	*Hospital based only. Includes light fixture in hallway.

Utilities Key

- 1. Water / Drain
- 2. Electricity Standard power
- 3. MedGas
- 4. Misc Gas

- 5. Non MedGas
- 6. Vacuum
- 7. Data Data and clinical data
- 8. Misc.

Furnish Key

- OFOI Owner Furnished, Owner Installed
- OFVI Owner Furnished, Vendor Installed
- OFCI Owner Furnished, Contractor Installed
- CFCI Contractor Furnished, Contractor Installed

UTSouthwestern
Medical Center
Facilities Management

Space:	Ultrasound / Sonogram	Department:	Practice Based Clinic	Area: 233 SF
Drawing:	Data/Power Schedule	Drawing Scale:	NTS	Last Update: 11/16/2023

Electrical Fixtures

USTW ID	ltem	Qty.
P-2	Power - Duplex - 120 V	6

Data Fixtures

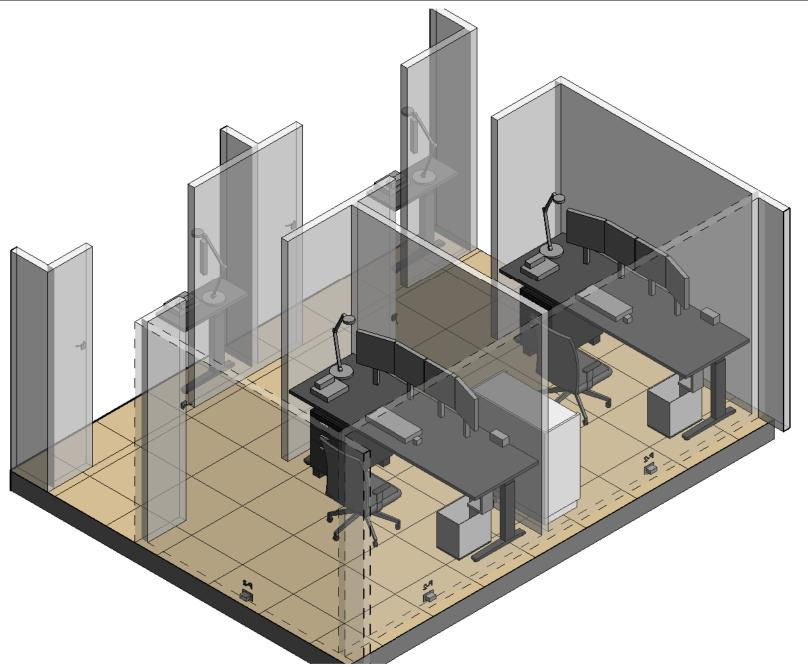
UTSW ID	Item	Qty
5.11	D 1 01 0 110D 01 1	4
D-H	Data - Qty 2, USB - Qty 1	1
D-U	USB - 1 QTY	3

UTSouthwestern Medical Center Facilities Management

Space Design Guidelines - Basis of Design

RR1

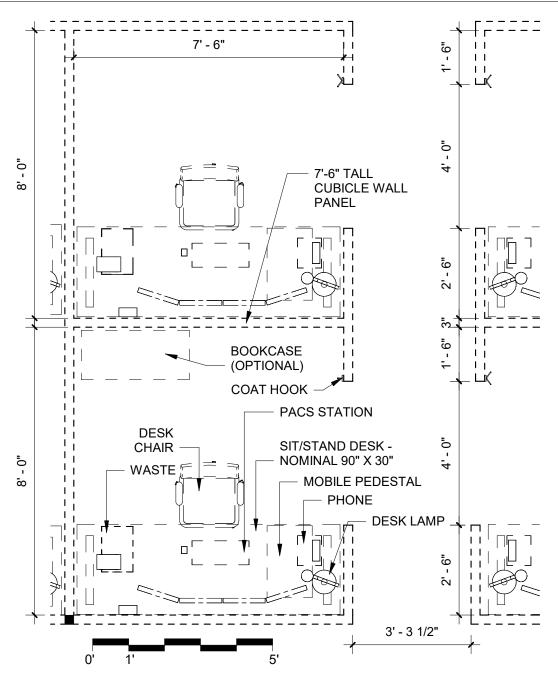
Space:	Reading Room	Department:	Practice Based Clinic	Area: 183 SF	
Drawing:	Room Isometric	Drawing Scale:	NTS	Last Update: 05/16/2024	



Space Design Guidelines - Basis of Design

Medical Center Facilities Management

Space:	Reading Room	Department:	Practice Based Clinic	Area: 183 SF
Drawing:	Floor Plan	Drawing Scale:	3/8" = 1'-0"	Last Update: 05/16/2024



Space Design Guidelines - Basis of Design

Medical Center
Facilities Management

Space:	Reading Room	Department:	Practice Based Clinic	Area: 183 SF
Drawing:	Space Notes	Drawing Scale:	NTS	Last Update: 05/16/2024

Plan Space Narrative:

Information provided shall be confirmed with UTSW PM.

Furnish assignments shall be confirmed by the UTSW PM.

Dashed equipment is specified per project by UTSW

Items noted with symbol are shown on the Component Schedule

Imaging leadership must review and approve reading room plans and components for each project throughout Design and Documentation. Additional approvals shall be confirmed per project. Mammogram reading rooms must be approved additionally by UTSW Medical Physicist.

Clinic size will determine the number of reading stations. Smaller clinics may have workstations within private offices with privacy panels between workstations.

Reading room finishes and furniture will promote a quiet and dark space. Elements of a reading station will be the same when located within an office with a separate desk.

Specific furniture sizes and components will be confirmed for each project.

Square footage indicated for 2 cubicles plus walk aisle.

Spaces with reading room cubicles located within will require card/badge access.

UTSW Special Plan Considerations:

Flooring: CPT

Base: Rubber base

Ceiling: 2x2 ACT

Walls: Paint, Neutral dark color.

Blocking (BLKG) by GC shall be coordinated prior to installation. Blocking required behind all slat wall.

Windows: Windows and natural light are not preferred. If present, glazing shall be walled off or a black-out film installed.

Systems: A dediated thermostat for the reading room areas is preferred.

RCP Space Narrative:

Fire and life safety elements will be designed and laid out per project requirements.

Typical 2x2 ACT ceiling.

UTSW Special RCP Considerations:

Refer to UTSW Design Guidelines to confirm light fixture types appropriate per project.

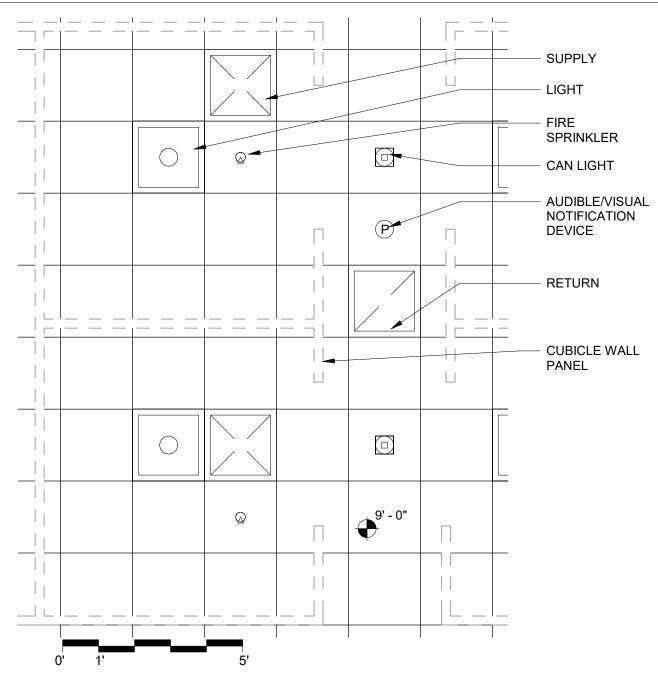
Lights and Controls: Typical light for this space will have 2'x2' LED lights located over the reading stations with LED can lights located over the walkways. Standard practice is for the lights to be turned off over desks during working hours while walkway lights remain on. The walkway lights to be LED non-reflective cans that are dimmable to 1 percent.

WAP locations shall be confirmed per project requirements and identified on RCPs.

Space Design Guidelines - Basis of Design

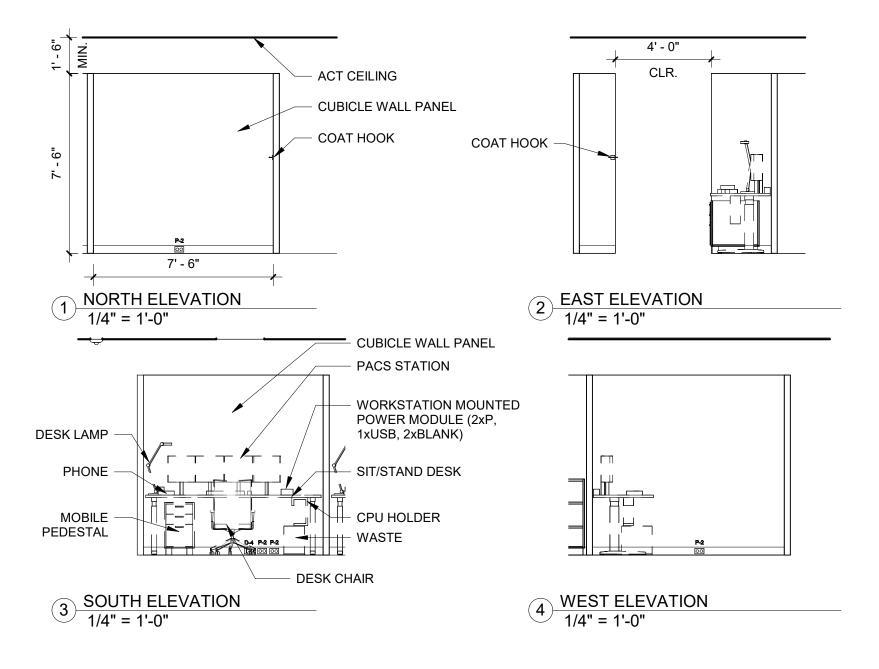
Medical Center Facilities Management

Space:	Reading Room	Department:	Practice Based Clinic	Area: 183 SF
Drawing:	Reflected Ceiling Plan	Drawing Scale:	3/8" = 1'-0"	Last Update: 05/16/2024



Medical Center Facilities Management

Space:	Reading Room	Department:	Practice Based Clinic	Area: 183 SF
Drawing:	Elevations	Drawing Scale:	1/4" = 1'-0"	Last Update: 05/16/2024



Space Design Guidelines - Basis of Design

Medical Center Facilities Management

Space: Reading Room Department: Practice Based Clinic Area: 183 SF

Drawing: Component Schedule Drawing Scale: NTS Last Update: 05/16/2024

							Util	ities					
UTSW ID	Product / Manuf / Item	Qty	LF	1	2	3	4	5	6	7	8	Furnish	Comments
4688-028	Waste, Black, Fire Resistant	2		-	-	-	-	-	-	-	-	CFCI	
102813 CH	Hook, Garment, Double, SS, Surface Mounted	2		-	-	-	-	-	-	-	-	OFOI	From furniture systems vendor.
125000 LMP	Desk Lamp	2		-	Υ	-	-	-				OFOI	
125213 D	Desk - Nominal 90" x 30"	2		-	-	-	-	-	-	-	-	OFOI	Includes workstation mounted power module.
PACS	PACS Workstation	2		-	Y	-	-	-	-	Y	-	OFOI	Requires 4 power and 4 data minimum. Confirm per project.
PHN	Phone	2		-	-	-	-	-	-	Υ	-	OFOI	

Utilities Key

1. Water / Drain - 1 sink and drain

2. Electricity - Standard power

3. MedGas

4. Misc Gas

5. Non MedGas

6. Vacuum

7. Data - Data and clinical data

8. Misc.

Furnish Key

OFOI - Owner Furnished, Owner Installed

OFVI - Owner Furnished, Vendor Installed

OFCI - Owner Furnished, Contractor Installed

CFCI - Contractor Furnished, Contractor Installed

UTSouthwestern
Medical Center
Facilities Management

Space:	Reading Room	Department:	Practice Based Clinic	Area: 183 SF
Drawing:	Data/Power Schedule	Drawing Scale:	NTS	Last Update: 05/16/2024

Electrical Fixtures

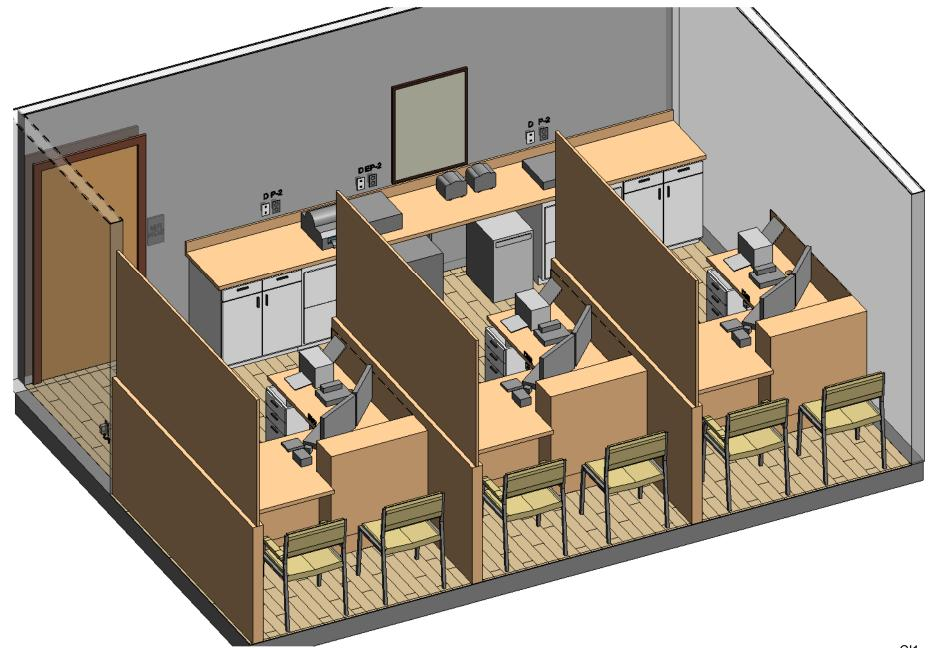
USTW ID	ltem	Qty.
P-2	Power - Duplex - 120 V	8

Data Fixtures

ID		Nomenclature	Qty		
D-4	Data Outlet		2		

UTSouthwestern
Medical Center
Facilities Management

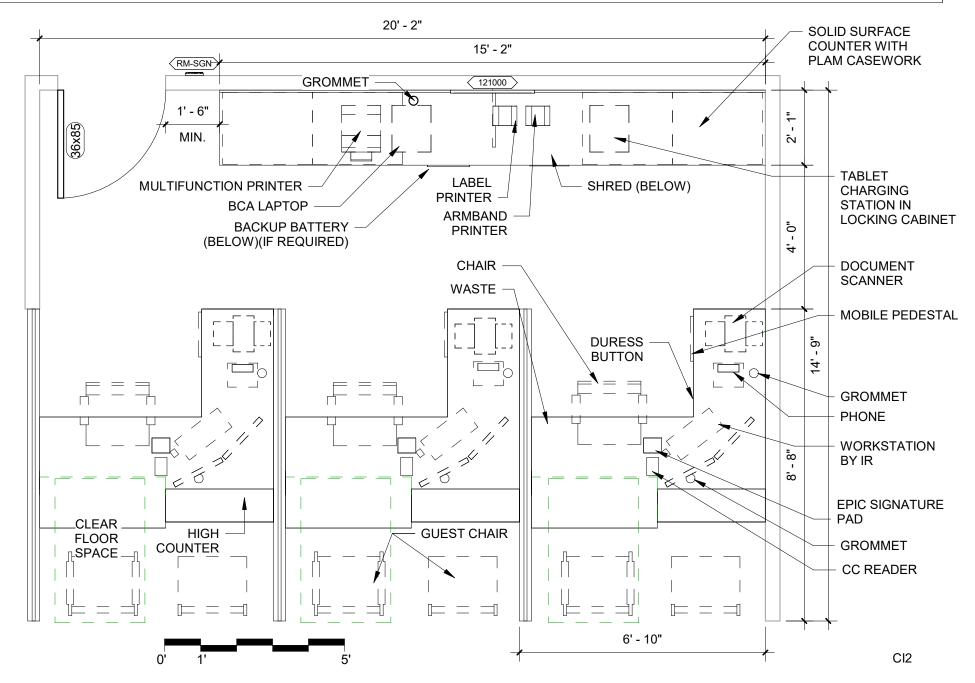
Space:	Check-In	Department:	Practice Based Clinics	Area: 298 SF
Drawing:	Room Isometric	Drawing Scale:	NTS	Last Update: 05/16/2024



Space Design Guidelines - Basis of Design

Medical Center Facilities Management

Space:	Check-In	Department:	Practice Based Clinics	Area: 298 SF
Drawing:	Floor Plan	Drawing Scale:	3/8" = 1'-0"	Last Update: 05/16/2024



Space Design Guidelines - Basis of Design

Medical Center Facilities Management

Space:	Check-In	Department:	Practice Based Clinics	Area: 298 SF
Drawing:	Space Notes	Drawing Scale:	NTS	Last Update: 05/16/2024

Plan Space Narrative:

Information provided shall be confirmed with UTSW PM.

Furnish assignments shall be confirmed by the UTSW PM.

Dashed equipment is specified per project by UTSW

Items noted with symbol are shown on the Component Schedule

Refer to Data/Power Schedule page for additional requirements including BCA Laptop.

The number of check-in desks in a project shall be determined by the expected patient volume per clinic. Where required, 90 degree counter supports shall be located to prevent knee interference.

Quantity, types, and locations of guest chairs may vary per clinic, confirm per project.

Confirm if check-in area needs a nearby workstation for leadership. This single workstation should be located in close proximity to the check-in area but may be off-stage. Provide a desktop computer with 2 monitors and phone.

Equipment Notes:

Welcome tablets are used at some clinics which require a charging station within a locking cabinet. The locking cabinet shall be secured to the counter if in an open space. Each tablet charging station holds 10 tablets. Each check-in desk will need 2 to 3 tablets. Adjust charging station quantities to provide for the total tablets required.

Printers: Confirm if clinic will utilize a multi-function document printer and required quantity. Floor mounted multi-function printers may be off-stage and out of patient view. Additional printer types includes: chart printers, label printers, and arm band printers.

Confirm if clinic will be accepting cash and what requirements will be to determine if drop safe or individual locking drawers shall be necessary.

Confirm requirements for security cameras and duress buttons.

UTSW Special Plan Considerations:

Flooring: Carpet
Base: Rubber Base

Ceiling: 2x2 ACT and Painted Gypsum

Walls: Paint

Cabinets: Plastic Laminate or High Impact Panels, confirm per project.

Countertops: Solid Surface

Blocking (BLKG) by GC shall be coordinated prior to installation.

RCP Space Narrative:

Fire and life safety elements will be designed and laid out per project requirements.

Typical 2x2 ACT ceiling and Painted Gypsum.

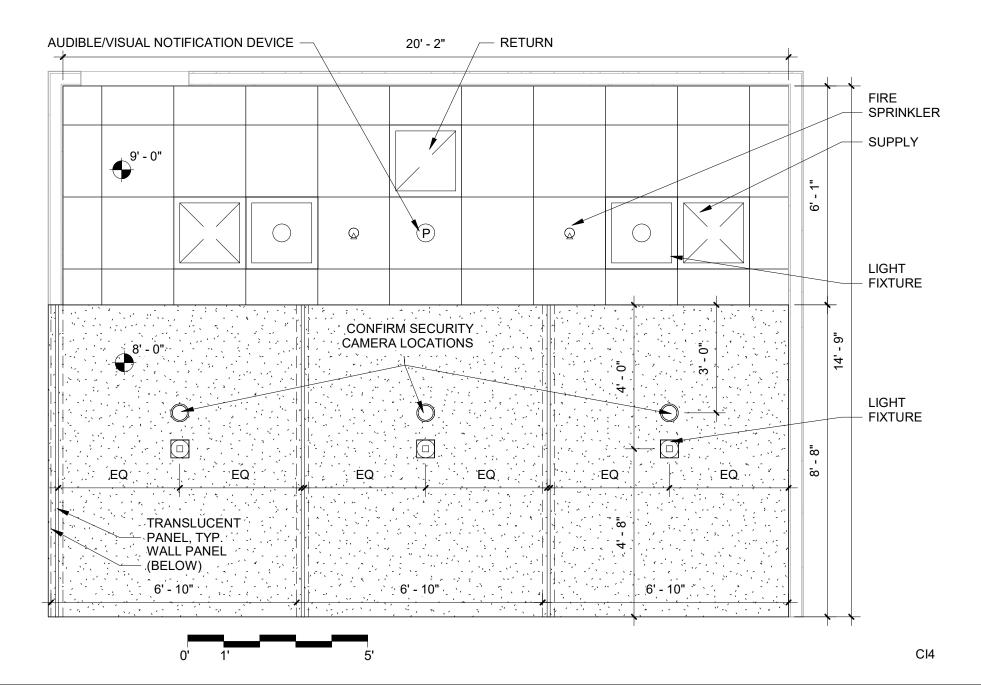
UTSW Special RCP Considerations:

Refer to UTSW Design Guidelines to confirm light fixture types appropriate per project.

Space Design Guidelines - Basis of Design

Medical Center Facilities Management

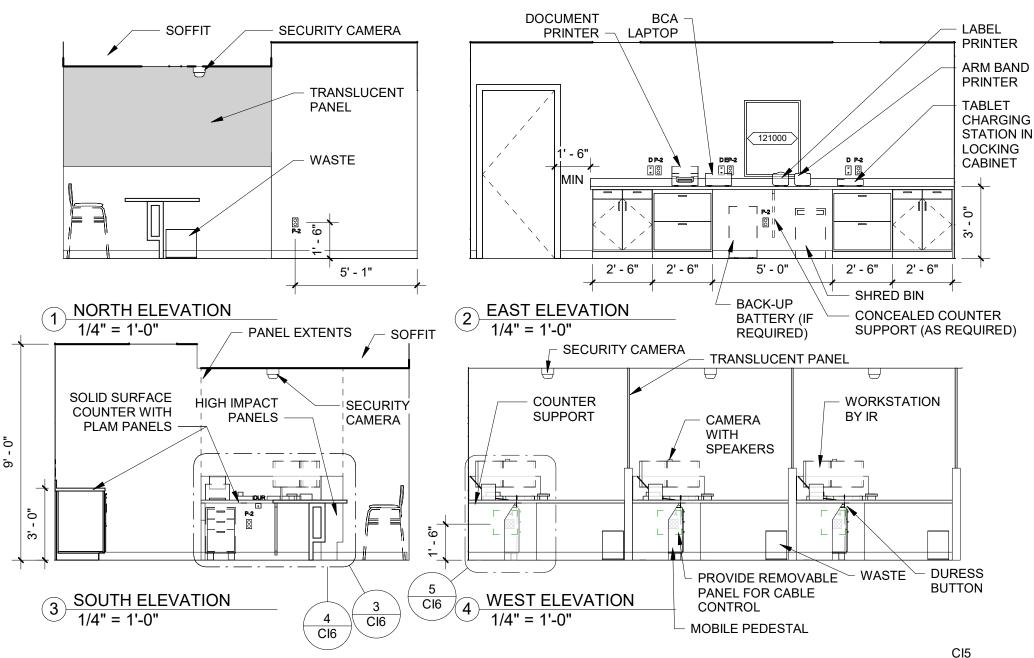
Space:	Check-In	Department:	Practice Based Clinics	Area: 298 SF
Drawing:	Reflected Ceiling Plan	Drawing Scale:	3/8" = 1'-0"	Last Update: 05/16/2024



Medical Center Facilities Management

Space Design Guidelines - Basis of Design

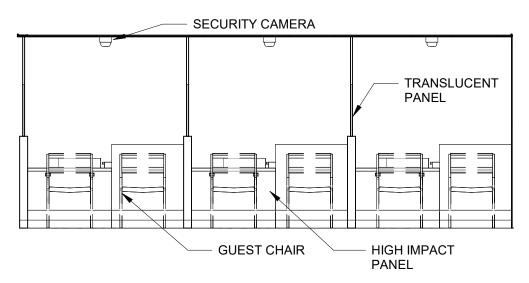
Space:	Check-In	Department:	Practice Based Clinics	Area: 298 SF
Drawing:	Elevations	Drawing Scale:	1/4" = 1'-0"	Last Update: 05/16/2024



Space Design Guidelines - Basis of Design

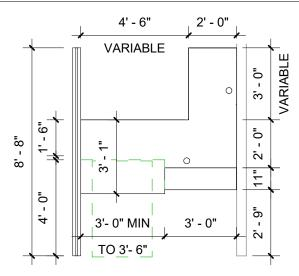
Medical Center Facilities Management

Space:	Check-In	Department:	Practice Based Clinics	Area:	298 SF
Drawing:	Elevations	Drawing Scale:	As indicated	Last Up	date: 05/16/2024



PATIENT

STANDING SPACE



1/4" = 1'-0"

CHECK-IN - MILLWORK PLAN

1 EAST ELEVATION - CASEWORK 1/4" = 1'-0"

PANEL EXTENTS

1' - 6"

PANEL EXTENTS -0 TACK BOARD DUR P-2 00 **PATIENT** <u>.</u> KNEE SPACE Ō **COUNTER SUPPORT** <u>"</u> 3' - 0" VARIABLE 1' - 6" **SOLID SURFACE** COUNTER

3 COUNTER - HIGH 1/2" = 1'-0"

END COUNTER SUPPORT

P-2

ADDITIONAL

SUPPORT AS

REQUIRED

4 COUNTER - LOW 1/2" = 1'-0"

5 ENLARGED DESK 1/2" = 1'-0"

D-4P-4

-- 00

.

PROVIDE REMOVABLE PANEL FOR CABLE CONTROL, TYP.

 $\Pi\Pi\Pi$

Medical Center Facilities Management

Space Design Guidelines - Basis of Design

Space: Check-In Department: Practice Based Clinics Area: 298 SF

Drawing: Component Schedule Drawing Scale: NTS Last Update: 05/16/2024

				Utilities			ities						
UTSW ID	Product / Manuf / Item	Qty	LF	1	2	3	4	5	6	7	8	Furnish	Comments
121000	Artwork, Decorative, With Frame	1		_		_	_	_	_	_	_	OFOI	
	Waste, Black, Fire Resistant	3		-		_	_	_	-	-	_	CFCI	
125213 G	Guest Chair, Side With Arms	3		-	-	-	-	-	-	-	-	OFOI	Confirm per clinic requirements.
125213 G2	Guest Chair, No Arms	3		-	-	-	-	-	-	-	-	OFOI	Confirm per clinic requirements.
AMPNT	Printer, Armband	1		-	Υ	-	-	-	-	-	-	OFOI	Wireless
BB	Backup Battery	1		-	Υ	-	-	-	-	-	-	OFOI	Provides backup power for BCA and required network printer.
BCA	Backup Laptop	1		-	Y	-	-	-	-	Y	-	OFOI	Requires emergency power, direct connection to network printer.
CCRD	Credit Card Reader	3		-	Υ	-	-	-	-	Υ	-	OFOI	
CH-T1	Chair, Task With Arms	3		-	-	-	-	-	-	-	-	OFOI	
ESC	Epic Scanner	3		-	Υ	-	-	-	-	Υ	-	OFOI	
ESP	Epic Signature Pad	3		-	Υ	-	-	-	-	-	-	OFOI	
MLTPNT	Multifunction Printer	1		-	Y	-	-	-	-	Y	-	OFOI	Confirm requirements including back-up power, fax, data, etc.
MON2	Dual Monitor Workstation	3		-	Υ	-	-	-	-	-	-	OFOI	
PNTLBL	Printer, Label	1		-	Υ	-	-	-	-	Υ	-	OFOI	
RM-SGN	Room Sign, Per Standards	1		-	-	-	-	-	-	-	-	CFCI	Location confirmed by UTSW PM and UTSW sign shop
SCCAM	Security Camera, Ceiling Mtd	3		-	Y	-	-	-		Υ		CFCI	Location, quantity, and type to be confirmed per project.
TBS	Tablet Charging Station (For 10 Tablets)	1		-	Y	-	-	-	-	-	-	OFOI	Locking cabinet for tablet charging station. May be bolted to counter.
WKSTN	IR Clinical Workstation	3		-	Υ	-	-	-	-	Υ	-	OFOI	

Utilities Key

- 1. Water / Drain 1 sink and drain
- 2. Electricity Standard power
- 3. MedGas
- 4. Misc Gas

- 5. Non MedGas
- 6. Vacuum
- 7. Data Data and clinical data
- 8. Misc.

Furnish Key

- OFOI Owner Furnished, Owner Installed
- OFVI Owner Furnished, Vendor Installed
- OFCI Owner Furnished, Contractor Installed
- CFCI Contractor Furnished, Contractor Installed

Space Design Guidelines - Basis of Design

Medical Center Facilities Management

Space:	Check-In	Department:	Practice Based Clinics	Area: 298 SF
Drawing:	Data/Power Schedule	Drawing Scale:	NTS	Last Update: 05/16/2024

Electrical Fixtures

USTW ID	ltem	Qty.
EP-2	Emergency Power - Duplex - 120 V	1
P-2	Power - Duplex - 120 V	7
P-4	Power - Quad - 120V	3

Data Fixtures

ID	Nomenclature	Qty
D-2	DATA - Qty 2	3
D-4	DATA - Qty 4	3
Duress	Duress	3

Data / Power Requirements:

Confirm requirements for number circuit, emergency power, quantities, and layouts per project.

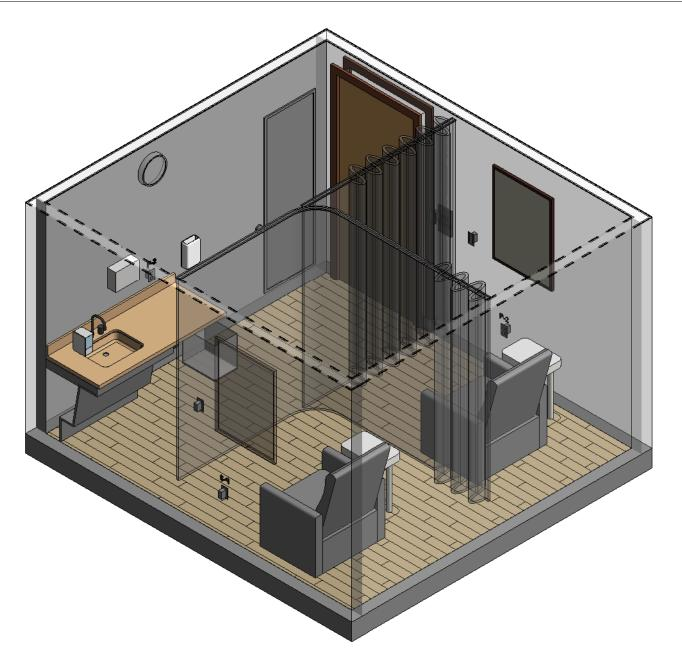
Data for workstation computers connects to the network through the phone.

Busincess Continuity Access (BCA) Laptop requires a direct connection to a network printer with both connected to emergency power. If the project does not have emergency power, provide a large battery backup to serve both items. The battery backup can be unsightly so the location shall be well coordinated and clearly documented.

Confirm if the clinic will require an outbound fax with additional phone/data connections.

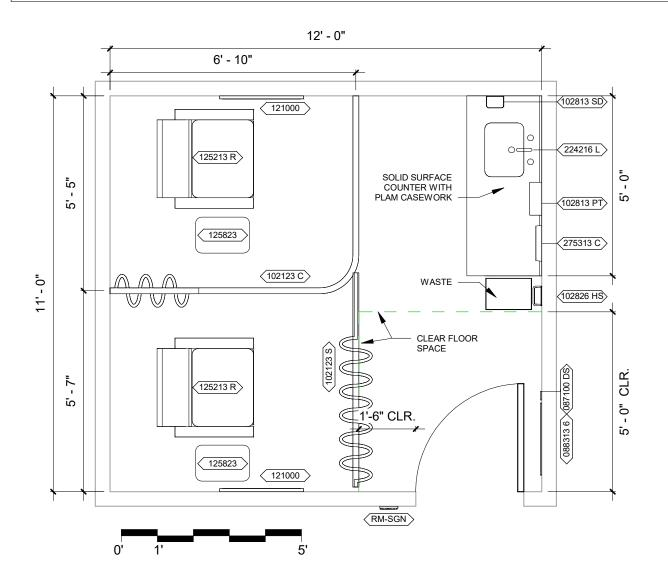
UTSouthwestern
Medical Center
Facilities Management

Space:	Nursing Mothers Room	Department:	General	Area: 132 SF
Drawing:	Room Isometric	Drawing Scale:	NTS	Last Update: 11/16/2023



Medical Center Facilities Management

Space:	Nursing Mothers Room	Department:	General	Area: 132 SF
Drawing:	Floor Plan	Drawing Scale:	3/8" = 1'-0"	Last Update: 11/16/2023



Space Narrative:

Information provided shall be confirmed with UTSW PM

Furnish assignments shall be confirmed by the UTSW PM. Entity furnishing paper towel and soap dispensers shall be confirmed per project location and lease requirements.

Dashed equipment is specified per project by UTSW

Items noted with symbol are shown on the Component Schedule

Nursing Mother's Room with space for two occupants. Each curtain area will provide privacy for one person and includes dimmable light control for each occupant.

UTSW Special Considerations:

Flooring: LVT

Base: Rubber Base

Ceiling: 2x2 ACT

Walls: Paint

Casework: Plastic Laminate, extend upper

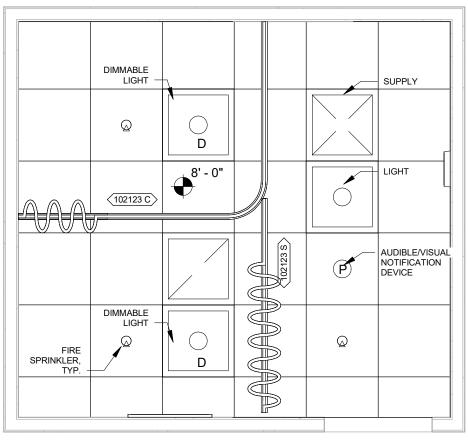
casework to ceiling grid Countertops: Solid Surface

Blocking (BLKG) by GC shall be coordinated prior

to installation.

Medical Center Facilities Management

Space:	Nursing Mothers Room	Department:	General	Area: 132 SF
Drawing:	Reflected Ceiling Plan	Drawing Scale:	3/8" = 1'-0"	Last Update: 11/16/2023





Space Narrative:

Fire and life safety elements will be designed and laid out per project requirements.

Typical 2x2 ACT ceiling.

UTSW Special Considerations:

Refer to UTSW Design Guidelines to confirm light fixture types appropriate per project.

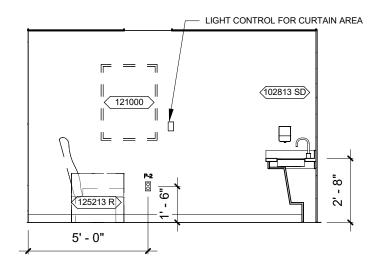
Lights within curtain area are preferred to be dimmable with wall switches as noted on the elevations. Confirm scope with UTSW PM.

Tracks shall be well supported above the ceiling.

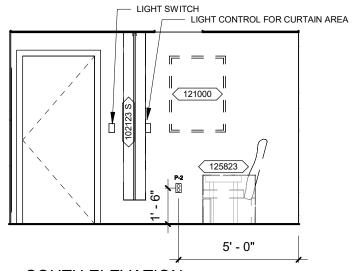
Space Design Guidelines - Basis of Design

Medical Center Facilities Management

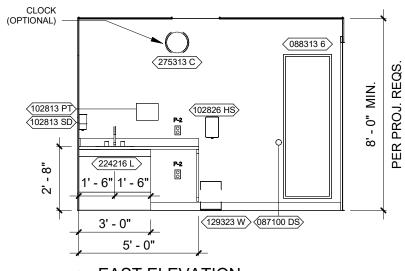
Space:	Nursing Mothers Room	Department:	General	Area: 132 SF
Drawing:	Elevations	Drawing Scale:	1/4" = 1'-0"	Last Update: 11/16/2023

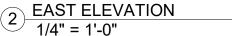


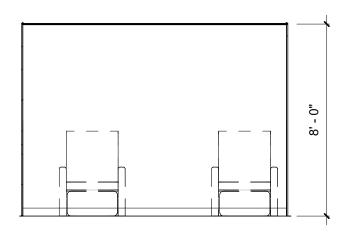




3 SOUTH ELEVATION 1/4" = 1'-0"







Medical Center Facilities Management

Space Design Guidelines - Basis of Design

Space: Nursing Mothers Room Department: General Area: 132 SF

Drawing: Component Schedule Drawing Scale: NTS Last Update: 11/16/2023

				Utilities									
UTSW ID	Product / Manuf / Item	Qty	LF	1	2	3	4	5	6	7	8	Furnish	Comments
087100 DS	Door Stop	1		-	-	-	-	-	-	-	-	CFCI	
088313 6	Mirror, Float Glass, With SS Frame, 2' X 6'	1		-	-	-	-	-	-	-	-	CFCI	
102123 C	Curved Track, Surface Mounted, With Curtain	1	5'-5" x 6'-10"	-	-	-	-	-	-	-	-	CFCI	IA specifies curtain
102123 S	Straight Track, Cubicle, Surface Mounted, With Curtain	1	5' - 7"	-	-	-	-	-	-	-	-	CFCI	IA specifies curtain
102813 PT	Dispenser, Paper Towel, SS, Surface Mounted	1		-	-	-	-	-	-	-	-	CFCI	*Confirm per contract/lease requirements
102813 SD	Dispenser, Soap, Disposable	1		-	-	-	-	-	-	-	-	CFCI	*Confirm per contract/lease requirements
102826 HS	Hand Sanitizer, Wall Mtd.	1		-	-	-	-	-	-	-	-	CFCI	*Confirm per contract/lease requirements
121000	Artwork, Decorative, With Frame	2		-	-	-	-	-	-	-	-	OFOI	
125213 R	Reclining Chair	2		-	-	-	-	-				OFOI	
125823	Table - Small - Square	2		-	-	-	-	-	-	-	-	OFOI	
129323 W	Waste, Black, Fire Resistant	1		-	-	-	-	-	-	-	-	OFOI	
224216 L	Sink, bottom mount, solid surface	1		Υ	-	-	-	-	-	-	-	CFCI	
275313 C	Clock, Digital, Wireless	1		-	-	-	-	-	-	-	-	OFOI	
RM-SGN	Room Sign, Per Standards	1		-	-	-	-	-	-	-	-	CFCI	Location confirmed by UTSW PM and UTSW sign shop

Utilities Key

- 1. Water / Drain 1 sink and drain
- 2. Electricity Standard power
- 3. MedGas
- 4. Misc Gas

- 5. Non MedGas
- 6. Vacuum
- 7. Data Data and clinical data
- 8. Misc.

Furnish Key

- OFOI Owner Furnished, Owner Installed
- OFVI Owner Furnished, Vendor Installed
- OFCI Owner Furnished, Contractor Installed
- CFCI Contractor Furnished, Contractor Installed

UTSouthwestern
Medical Center
Facilities Management

Space:	Nursing Mothers Room	Department:	General	Area: 132 SF
Drawing:	Data/Power Schedule	Drawing Scale:	NTS	Last Update: 11/16/2023

Electrical Fixtures

USTW ID	Item	Qty.
P-2	Power - Duplex - 120 V	4

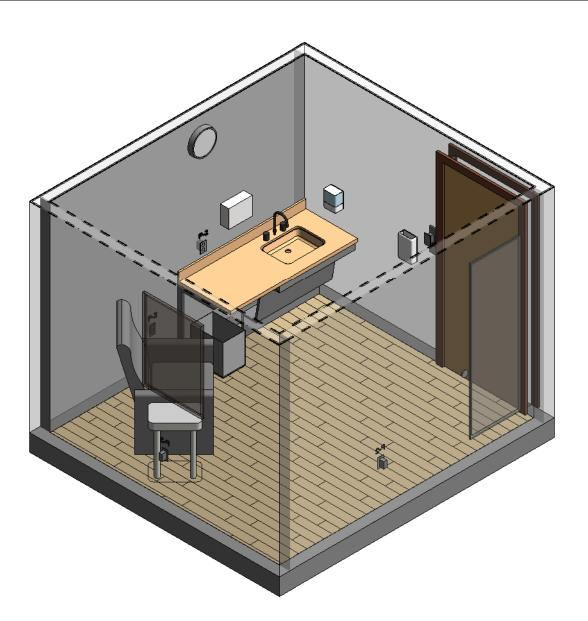
Data Fixtures

UTSW ID Item Qt	y
-----------------	---

UTSouthwestern Medical Center Facilities Management

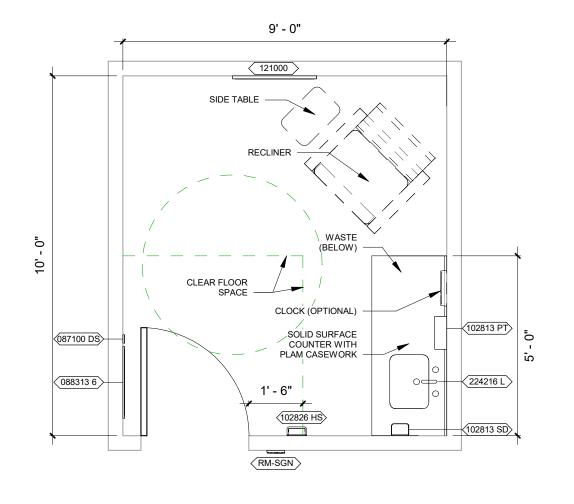
Space Design Guidelines - Basis of Design

Space:	Nursing Mothers Room - Individual	Department:	General	Area: 90 SF
Drawing:	Room Isometric	Drawing Scale:	NTS	Last Update: 11/16/2023



Medical Center
Facilities Management

Space:	Nursing Mothers Room - Individual	Department:	General	Area: 90 SF
Drawing:	Floor Plan	Drawing Scale:	3/8" = 1'-0"	Last Update: 11/16/2023



Space Narrative:

Information provided shall be confirmed with UTSW PM

Furnish assignments shall be confirmed by the UTSW PM. Entity furnishing paper towel and soap dispensers shall be confirmed per project location and lease requirements.

Dashed equipment is specified per project by UTSW

Items noted with symbol are shown on the Component Schedule

UTSW Special Considerations:

Flooring: LVT

Base: Rubber Base

Ceiling: 2x2 ACT

Walls: Paint

Casework: Plastic Laminate, extend upper

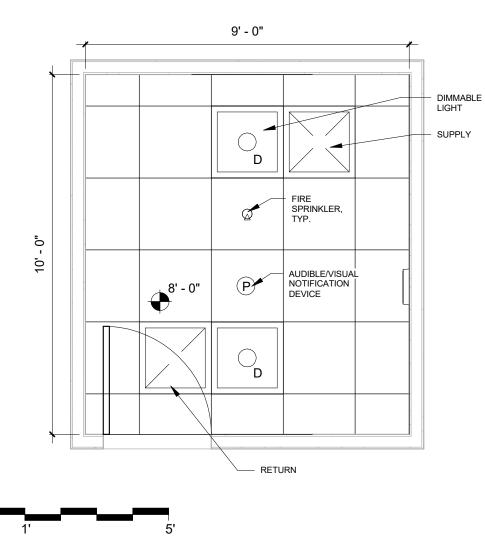
casework to ceiling grid Countertops: Solid Surface

Blocking (BLKG) by GC shall be coordinated prior

to installation.

Medical Center Facilities Management

Space:	Nursing Mothers Room - Individual	Department:	General	Area: 90 SF
Drawing:	Reflected Ceiling Plan	Drawing Scale:	3/8" = 1'-0"	Last Update: 11/16/2023



Space Narrative:

Fire and life safety elements will be designed and laid out per project requirements.

Typical 2x2 ACT ceiling.

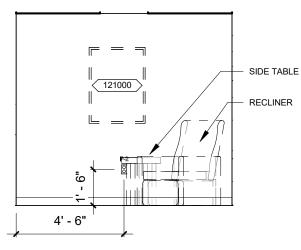
UTSW Special Considerations:

Refer to UTSW Design Guidelines to confirm light fixture types appropriate per project.

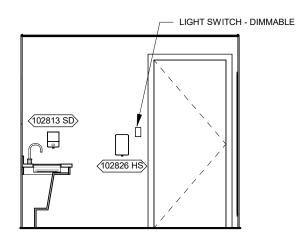
Lights are preferred to be dimmable. Confirm scope with UTSW PM.

Medical Center Facilities Management

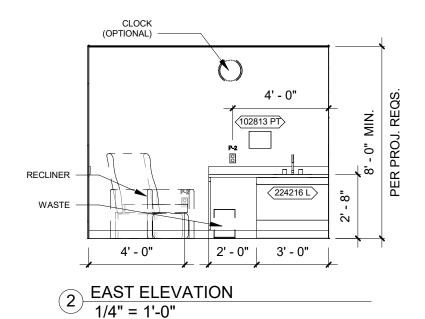
Space:	Nursing Mothers Room - Individual	Department:	General	Area: 90 SF
Drawing:	Elevations	Drawing Scale:	1/4" = 1'-0"	Last Update: 11/16/2023

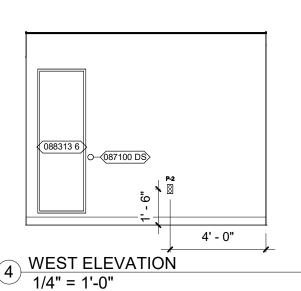


1 NORTH ELEVATION
1/4" = 1'-0"



3 SOUTH ELEVATION 1/4" = 1'-0"





Space Design Guidelines - Basis of Design

Medical Center Facilities Management

Space: Nursing Mothers Room - Individual Department: General Area: 90 SF

Drawing: Component Schedule Drawing Scale: NTS Last Update: 11/16/2023

							Utili	ities					
UTSW ID	Product / Manuf / Item	Qty	LF	1	2	3	4	5	6	7	8	Furnish	Comments
087100 DS	Door Stop	1		-	-	-	-	-	-	-	-	CFCI	
088313 6	Mirror, Float Glass, With SS Frame, 2' X 6'	1		-	-	-	-	-	-	-	-	CFCI	
102813 PT	Dispenser, Paper Towel, SS, Surface Mounted	1		-	-	-	-	-	-	-	-	CFCI	*Confirm per contract/lease requirements
102813 SD	Dispenser, Soap, Disposable	1		-	-	-	-	-	-	-	-	CFCI	*Confirm per contract/lease requirements
102826 HS	Hand Sanitizer, Wall Mtd.	1		-	-	-	-	-	-	-	-	CFCI	*Confirm per contract/lease requirements
121000	Artwork, Decorative, With Frame	1		-	-	-	-	-	-	-	-	OFOI	
125213 R	Reclining Chair	1		-	-	-	-	-				OFOI	
125823	Table - Small - Square	1		-	-	-	-	-	-	-	-	OFOI	
129323 W	Waste, Black, Fire Resistant	1		-	-	-	-	-	-	-	-	OFOI	
224216 L	Sink, bottom mount, solid surface	1		Y	-	-	-	-	-	-	-	CFCI	
275313 C	Clock, Digital, Wireless	1		-	-	-	-	-	-	-	-	OFOI	
RM-SGN	Room Sign, Per Standards	1		-	-	-	-	-	-	-	-	CFCI	Location confirmed by UTSW PM and UTSW sign shop

Utilities Key

1. Water / Drain - 1 sink and drain

2. Electricity - Standard power

3. MedGas

4. Misc Gas

5. Non MedGas

6. Vacuum

7. Data - Data and clinical data

8. Misc.

Furnish Key

OFOI - Owner Furnished, Owner Installed

OFVI - Owner Furnished, Vendor Installed

OFCI - Owner Furnished, Contractor Installed

CFCI - Contractor Furnished, Contractor Installed

UTSouthwestern
Medical Center
Facilities Management

Space:	Nursing Mothers Room - Individual	Department:	General	Area: 90 SF
Drawing:	Data/Power Schedule	Drawing Scale:	NTS	Last Update: 11/16/2023

Electrical Fixtures

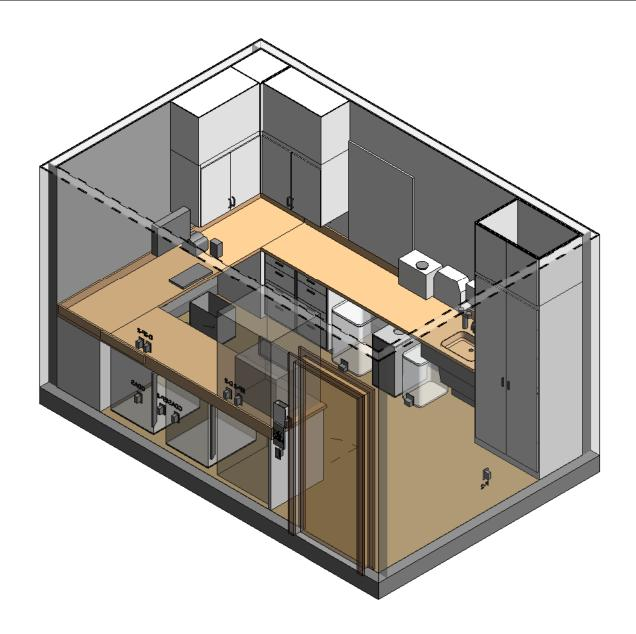
USTW ID	Item	Qty.
P-2	Power - Duplex - 120 V	4

Data Fixtures

UTSW ID Item	Qty
--------------	-----

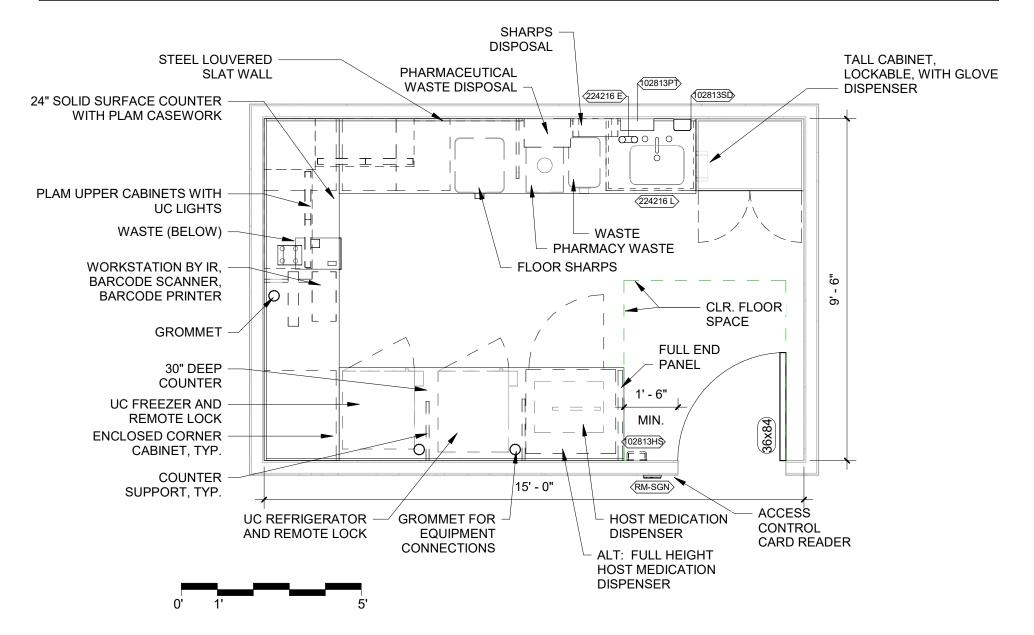
UTSouthwestern
Medical Center
Facilities Management

Space:	Medication Room	Department:	Practice Based Clinic	Area: 143 SF
Drawing:	Room Isometric	Drawing Scale:	NTS	Last Update: 05/16/2024



Medical Center Facilities Management

Space:	Medication Room	Department:	Practice Based Clinic	Area: 143 SF
Drawing:	Floor Plan	Drawing Scale:	3/8" = 1'-0"	Last Update: 05/16/2024



Medical Center
Facilities Management

Space:	Medication Room	Department:	Practice Based Clinic	Area: 143 SF
Drawing:	Space Notes	Drawing Scale:	NTS	Last Update: 05/16/2024

Plan Space Narrative:

Information provided shall be confirmed with UTSW PM.

Furnish assignments shall be confirmed by the UTSW PM. Entity furnishing paper towel and soap dispensers shall be confirmed per project location and lease requirements.

Dashed equipment is specified per project by UTSW

Items noted with symbol are shown on the Component Schedule

Location of sharps container shown in this guideline shall be reviewed and approved by clinic leadership.

When supplies will be stored next to the sink, a splash barrier will be required.

A low-voltage security system is required. Location and equipment to be confirmed per project requirements.

Phone and Nurse Call Duty Station may be required at some locations. Confirm per project.

Confirm requirements for emergency power. Confirm requirements for CDAS or RTLS for refrigerators and freezers.

UTSW Special Plan Considerations:

Flooring: LVT

Base: Rubber base

Ceiling: 2x2 ACT

Walls: Paint

Casework: Plastic Laminate, extend upper casework to ceiling grid.

Countertops: Solid Surface

Blocking (BLKG) by GC shall be coordinated prior to installation. Blocking required behind all slat wall.

RCP Space Narrative:

Fire and life safety elements will be designed and laid out per project requirements.

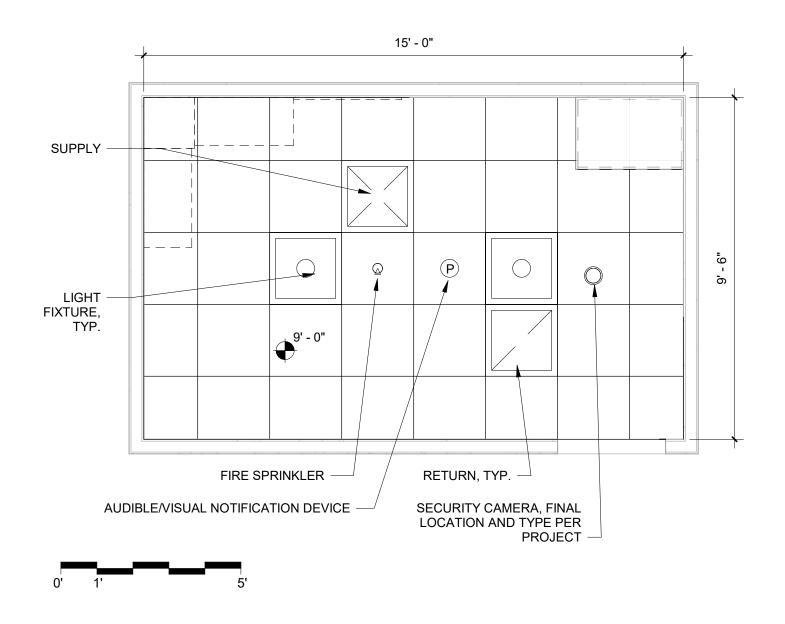
Typical 2x2 ACT ceiling.

UTSW Special RCP Considerations:

Refer to UTSW Design Guidelines to confirm light fixture types appropriate per project.

Medical Center Facilities Management

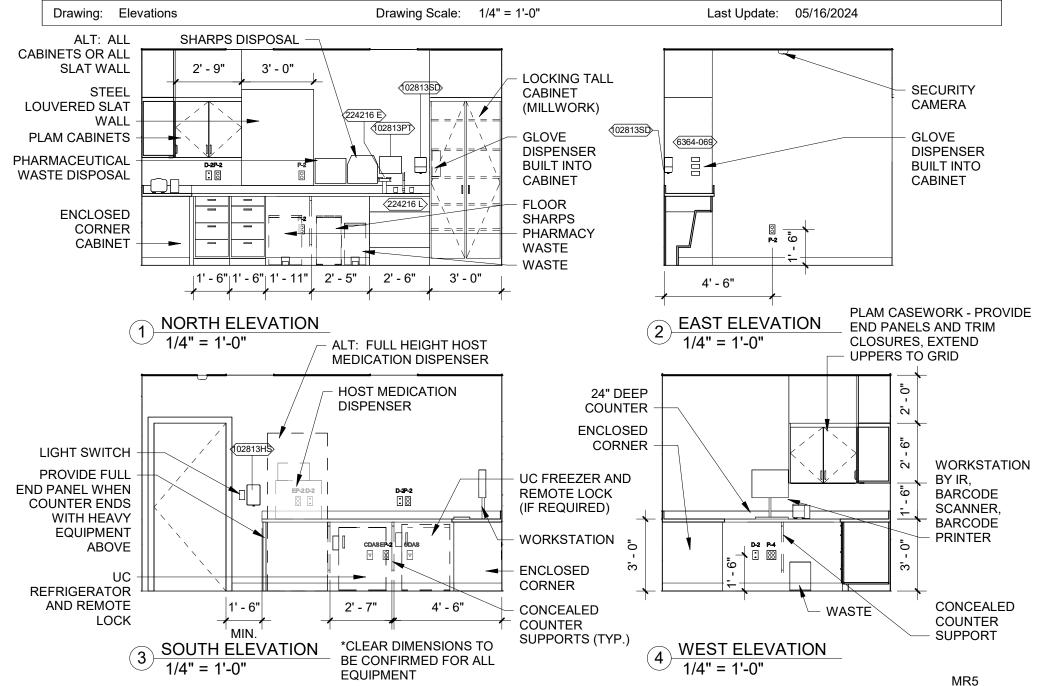
Space:	Medication Room	Department:	Practice Based Clinic	Area: 143 SF
Drawing:	Reflected Ceiling Plan	Drawing Scale:	3/8" = 1'-0"	Last Update: 05/16/2024



Medical Center Facilities Management

Space Design Guidelines - Basis of Design

Space: Medication Room Department: **Practice Based Clinic** Area: 143 SF Drawing Scale: 1/4" = 1'-0" 05/16/2024 Elevations Last Update: Drawing:



Space Design Guidelines - Basis of Design

Medical Center Facilities Management

Space: Medication Room Department: Practice Based Clinic Area: 143 SF

Drawing: Component Schedule Drawing Scale: NTS Last Update: 05/16/2024

				Utilities									
UTSW ID	Product / Manuf / Item	Qty	LF	1	2	3	4	5	6	7	8	Furnish	Comments
102813HS	Dispenser, Hand Sanitizer, Wall Mtd.	1		-	-	-	-	-	-	-	-	CFCI	*Confirm per contract/lease requirements
102813PT	Dispenser, Paper Towel, SS, Surface Mounted	1		-	-	-	-	-	-	-	-	CFCI	*Confirm per contract/lease requirements
102813SD	Dispenser, Soap, Disposable	1		-	-	-	-	-	-	-	-	CFCI	*Confirm per contract/lease requirements
113013 LF	Undercounter freezer	1		-	Y	-	-	-	-	-	-	OFOI	Remote lock, CDAS or RTLS, Emergency power, connected to Host Meds. Disp.
113013 LR	Undercounter refrigerator	1		-	Y	-	-	-	-	-	-	OFOI	Remote lock, CDAS or RTLS, Emergency power, connected to Host Meds. Disp.
124600BLK	Waste, Black	1		-	-	-	-	-	-	-	-	OFOI	
224216 E	Hand-held eyewash	1		Y	-	-	-	-	-	-	-	CFCI	Coordinate with OSBC-EHS for locations
224216 L	Sink, bottom mount, solid surface	1		Υ	-	-	-	-	-	-	-	CFCI	
265119UC	Under cabinet lights, LED	4		-	Υ	-	-	-	-	-	-	CFCI	
C-350229	Clinical Workstation with Monitor	1		-	Υ	-	-	-	-	Υ	-	OFOI	
C-368559	Hand Scanner	1		-	Υ	-	-	-	-	-	-	OFOI	
PHMWST	Pharmaceutical Waste Disposal, Surface Mounted	1		-	Υ	-	-	-	-	-	-	OFOI	
PRNT-BAR	Barcode printer	1		-	Υ	-	-	-	-	-	-	OFOI	
PxMS	Host Medication Dispenser (countertop)	1		-	Y	-	-	-	-	Y	-	OFOI	Emergency power, connections to freezer and refrigerator
PxMS4	Host Medication Dispenser (full height)	1		-	Y	-	-	-	-	Y	-	OFOI	Emergency power, connections to freezer and refrigerator
RM-SGN	Room Sign, Per Standards	1		-	-	-	-	-	-	-	-	CFCI	Location confirmed by UTSW PM and UTSW sign shop
SCCAM	Security Camera, Ceiling Mtd	1		-	Y	-	-	-		Υ		CFCI	Location, quanitity, and type to be confirmed per project.

Utilities Key

- 1. Water / Drain 1 sink and drain
- 2. Electricity Standard power
- 3. MedGas
- 4. Misc Gas

- 5. Non MedGas
- 6. Vacuum
- 7. Data Data and clinical data
- 8. Misc.

Furnish Key

- OFOI Owner Furnished, Owner Installed
- OFVI Owner Furnished, Vendor Installed
- OFCI Owner Furnished, Contractor Installed
- CFCI Contractor Furnished, Contractor Installed

UTSouthwestern
Medical Center
Facilities Management

Space:	Medication Room	Department:	Practice Based Clinic	Area: 143 SF
Drawing:	Data/Power Schedule	Drawing Scale:	NTS	Last Update: 05/16/2024

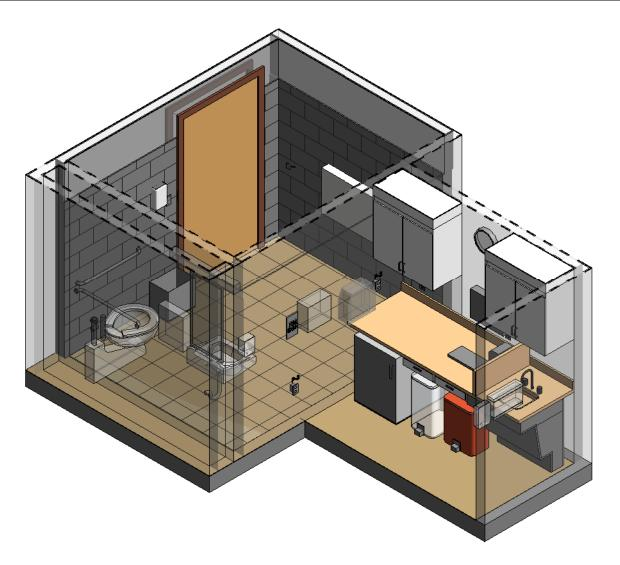
Electrical Fixtures

USTW ID	Item	Qty.					
CDAS	CDAS Connection	2					
EP-2	Emergency Power - Duplex - 120 V	2					
P-2	Power - Duplex - 120 V	5					
P-4	Power - Quad - 120V	1					
SGB	Single gang Box - Card Reader	1					
Data Fixtures							

UTSW ID		Item	Qty
D-2	Data - 2		4

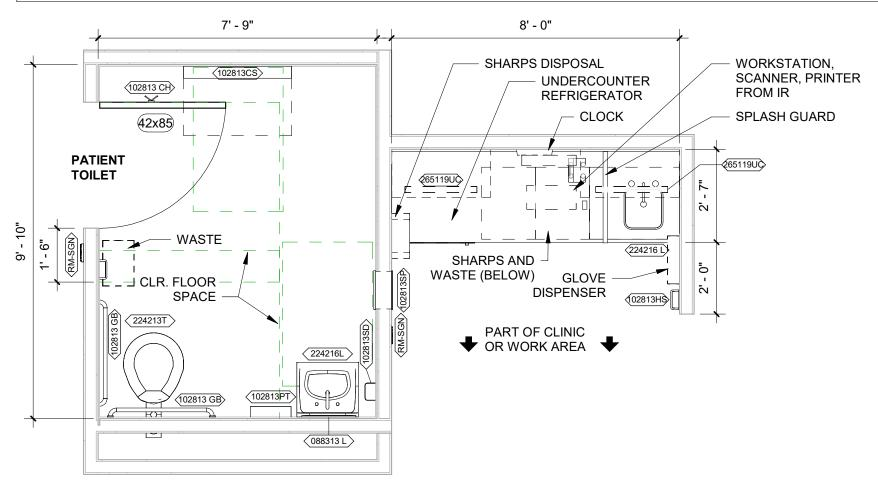
UTSouthwestern
Medical Center
Facilities Management

;	Space:	POC Lab (ALCOVE)	Department:	Practice Based Clinic	Area:	POC Lab: 36 SF	Toilet: 75 SF
ı	Orawing:	Room Isometric	Drawing Scale:	NTS	Last Up	date: 11/16/2023	



Medical Center Facilities Management

Space:	POC Lab (ALCOVE)	Department:	Practice Based Clinic	Area:	POC Lab: 36 SF	Toilet: 75 SF
Drawing:	Floor Plan	Drawing Scale:	3/8" = 1'-0"	Last Upo	date: 11/16/2023	





Space Design Guidelines - Basis of Design

Medical Center Facilities Management

Space:	POC Lab (ALCOVE)	Department:	Practice Based Clinic	Area:	POC I	_ab: 36 SF	Toilet: 75 SF
Drawing:	Space Notes	Drawing Scale:	NTS	Last Up	date:	11/16/2023	

Plan Space Narrative:

Information provided shall be confirmed with UTSW PM.

Furnish assignments shall be confirmed by the UTSW PM. Entity furnishing paper towel and soap dispensers shall be confirmed per project location and lease requirements.

Dashed equipment is specified per project by UTSW

Items noted with symbol are shown on the Component Schedule

Location of changing table cannot create a protruding object or project into required clearances of other elements. Changing table shall be installed to provide a minimum knee space of 27" AFF, maximum top surface of the table at 34" AFF, and controls at a maximum height of 48" AFF. Provide clear floor space, forward approach of 20" x 40".

Patient toilet design preference is for 42" wide outswinging doors. If not possible, provide rescue hardware.

UTSW Special Plan Considerations:

POC: Flooring: LVT TLT: Tile *Ensure smooth transition without bump

POC: Base: Rubber Base TLT: Tile

POC: Ceiling: 2x2 ACT TLT: Epoxy paint

POC: Walls: Paint TLT: Tile, Epoxy paint

POC: Casework: Plastic Laminate, extend upper casework to ceiling grid

POC: Countertops: Solid Surface

Blocking (BLKG) by GC shall be coordinated prior to installation.

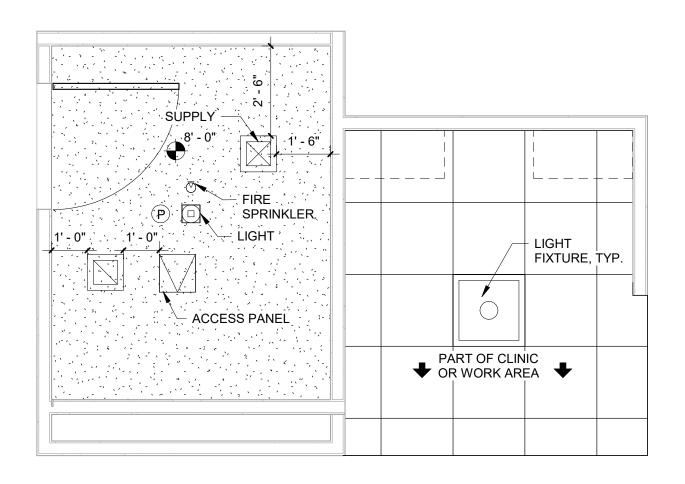
RCP Space Narrative:

Fire and life safety elements will be designed and laid out per project requirements.

UTSW Special RCP Considerations:

Refer to UTSW Design Guidelines to confirm light fixture types appropriate per project.

Space:	POC Lab (ALCOVE)	Department:	Practice Based Clinic	Area:	POC Lab: 36 SF	Toilet: 75 SF
Drawing:	Reflected Ceiling Plan	Drawing Scale:	3/8" = 1'-0"	Last Up	date: 11/16/2023	

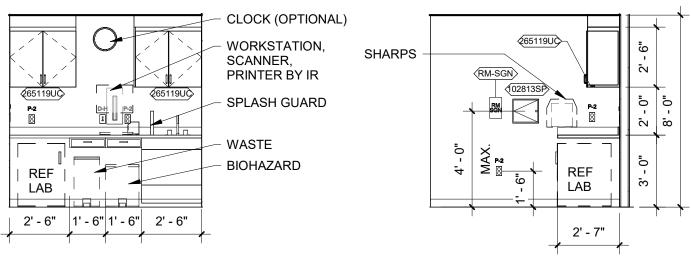




Space Design Guidelines - Basis of Design

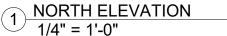
Medical Center Facilities Management

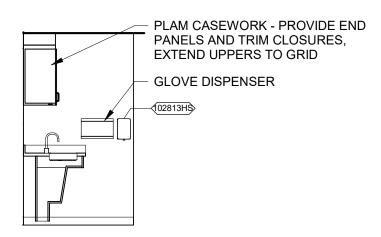
Space:	POC Lab (ALCOVE)	Department:	Practice Based Clinic	Area:	POC Lab: 36 SF	Toilet: 75 SF
Drawing:	Elevations	Drawing Scale:	1/4" = 1'-0"	Last Up	date: 11/16/2023	



WEST ELEVATION

1/4" = 1'-0"

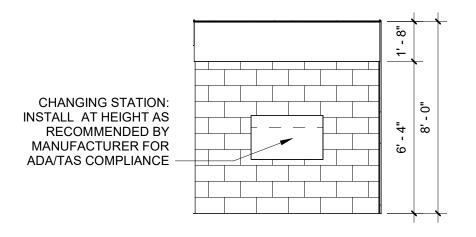


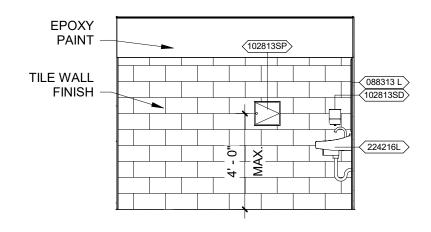


Space Design Guidelines - Basis of Design

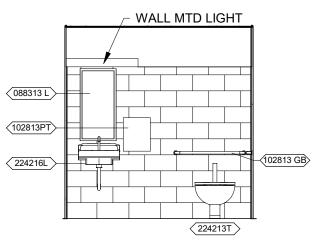
Medical Center
Facilities Management

Space:	POC Lab (ALCOVE)	Department:	Practice Based Clinic	Area:	POC Lab: 36 SF	Toilet: 75 SF
Drawing:	Toilet Elevations	Drawing Scale:	1/4" = 1'-0"	Last Up	odate: 11/16/2023	

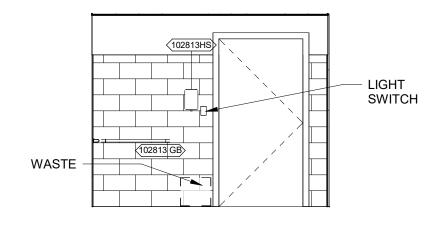




1 TOILET - NORTH ELEVATION
1/4" = 1'-0"



2 TOILET - EAST ELEVATION
1/4" = 1'-0"



3 TOILET - SOUTH ELEVATION
1/4" = 1'-0"

4 TOILET - WEST ELEVATION
1/4" = 1'-0"

Space Design Guidelines - Basis of Design

Medical Center Facilities Management

Space: POC Lab (ALCOVE) Department: Practice Based Clinic Area: POC Lab: 36 SF Toilet: 75 SF

Drawing: Component Schedule Drawing Scale: NTS Last Update: 11/16/2023

				Utilities									
UTSW ID	Product / Manuf / Item	Qty	LF	1	2	3	4	5	6	7	8	Furnish	Comments
088313 L	Mirror, Float Glass, With SS Frame	1		-	-	-	-	-				CFCI	
	Hook, Garment, Double, SS, Surface Mounted	1		-	-	-	-	-	-	-	-	CFCI	
	Grab Bar, 1-1/4" Dia., SS, 2 Wall, W/C Accessible	2		-	-	-	-	-				CFCI	
102813CS	Diaper Changing Station, Surface Mounted	1		-	-	-	-	-	-	-	-	CFCI	Mounting height to comply with ADA/TAS requirements
102813HS	Dispenser, Hand Sanitizer, Wall Mtd.	2		-	-	-	-	-	-	-	-	CFCI	*Confirm per contract/lease requirements
102813PT	Dispenser, Paper Towel, SS, Auto/Recessed	1		-	-	-	-	-	-	-	-	CFCI	*Confirm per contract/lease requirements
102813SD	Dispenser, Soap, Disposable	1		-	-	-	-	-	-	-	-	CFCI	*Confirm per contract/lease requirements
102813SP	Specimen Pass-Through, SS, In-wall mounted	1		-	-	-	-	-	-	-	-	CFCI	Confirm model to match wall thickness
113013 LR	Undercounter laboratory refrigerator	1		-	Υ	-	-	-	-	Υ	-	OFOI	
224213T	Toilet, Vitreous China, Slab Type	1		Υ	-	-	-	-	-	-	-	CFCI	
224216 L	Sink, bottom mount, solid surface	1		Υ	-	-	-	-	-	-	-	CFCI	
224216L	Lavatory, Vitreous China, Slab Type	1		Υ	-	-	-	-	-	-	-	CFCI	Includes pipe insulation
265119UC	Under cabinet lights, LED	2		-	Υ	-	-	-	-	-	-	CFCI	
IR	Track and Bracket, Humanscale V612-0700-0000	1		-	-	-	-	-	-	-	-	OFOI	Install blocking behind track starting at least 4" above and below track. Locate bottom of track 1" above top of backsplash.
RM-SGN	Room Sign, Per Standards	2		-	-	-	-	-	-	-	-	CFCI	Location confirmed by UTSW PM and UTSW sign shop
Waste - Biohazard	Step on biohazard waste	1		-	-	-	-	-	-	-	-	OFOI	
Waste - Step	Step on waste	1		-	-	-	-	-	-	-	-	OFOI	

Utilities Key

- 1. Water / Drain 1 sink and drain
- 2. Electricity Standard power
- 3. MedGas
- 4. Misc Gas

- 5. Non MedGas
- 6. Vacuum
- 7. Data Data and clinical data
- 8. Misc.

Furnish Key

- OFOI Owner Furnished, Owner Installed
- OFVI Owner Furnished, Vendor Installed
- OFCI Owner Furnished, Contractor Installed
- CFCI Contractor Furnished, Contractor Installed

UTSouthwestern
Medical Center
Facilities Management

Space:	POC Lab (ALCOVE)	Department:	Practice Based Clinic	Area:	POC Lab: 36 SF	Toilet: 75 SF
Drawing:	Data/Power Schedule	Drawing Scale:	NTS	Last Upo	date: 11/16/2023	

Electrical Fixtures

USTW ID	ltem	Qty.
P-2	Power - Duplex - 120 V	4

Data Fixtures

D-H	Item	Qty
D-H	Data - Qty 2, USB - Qty 1	1

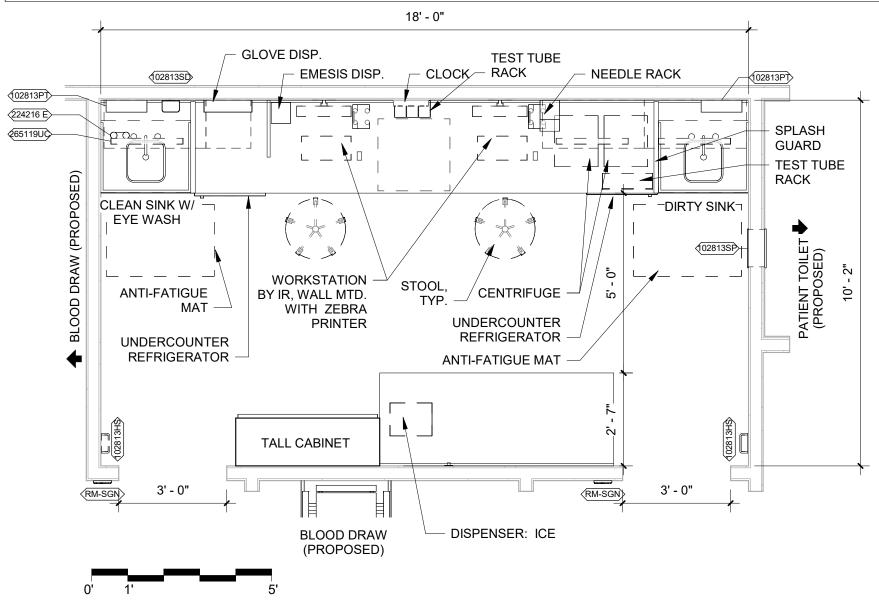
UTSouthwestern Medical Center Facilities Management

Space Design Guidelines - Basis of Design

Space:	Processing Lab	Department:	Practice Based Clinic	Area: 121 SF
Drawing:	Room Isometric	Drawing Scale:	NTS	Last Update: 11/16/2023



Space:	Processing Lab	Department:	Practice Based Clinic	Area: 121 SF
Drawing:	Floor Plan	Drawing Scale:	3/8" = 1'-0"	Last Update: 11/16/2023



Medical Center Facilities Management

Space Design Guidelines - Basis of Design

Space:	Processing Lab	Department:	Practice Based Clinic	Area: 121 SF
Drawing:	Space Notes	Drawing Scale:	NTS	Last Update: 11/16/2023

Plan Space Narrative:

Information provided shall be confirmed with UTSW PM.

Furnish assignments shall be confirmed by the UTSW PM. Entity furnishing paper towel and soap dispensers shall be confirmed per project location and lease requirements.

Dashed equipment is specified per project by UTSW

Items noted with symbol are shown on the Component Schedule

Location of sharps container shown in this guideline shall be reviewed and approved by HSA (Health Systems Affairs)

UTSW Special Plan Considerations:

Flooring: LVT

Base: Rubber Base Ceiling: 2x2 ACT

Walls: Paint

Casework: Plastic Laminate, extend upper casework to ceiling grid

Countertops: Solid Surface

Blocking (BLKG) by GC shall be coordinated prior to installation.

RCP Space Narrative:

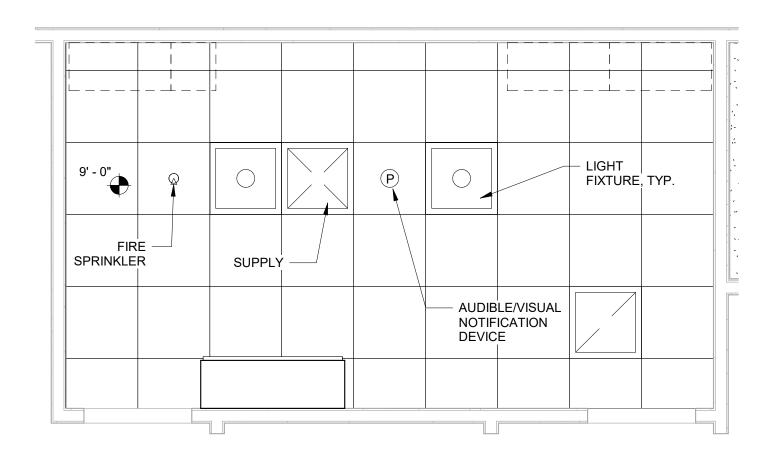
Fire and life safety elements will be designed and laid out per project requirements.

Typical 2x2 ACT ceiling.

UTSW Special RCP Considerations:

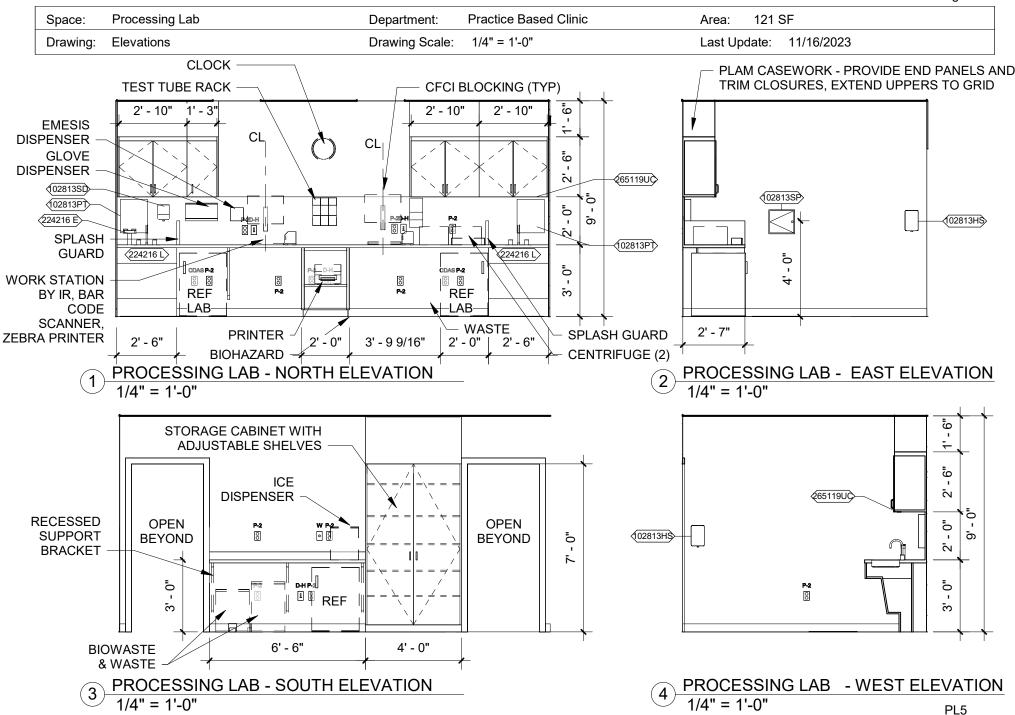
Refer to UTSW Design Guidelines to confirm light fixture types appropriate per project.

Space:	Processing Lab	Department:	Practice Based Clinic	Area: 121 SF
Drawing:	Reflected Ceiling Plan	Drawing Scale:	3/8" = 1'-0"	Last Update: 11/16/2023





Space Design Guidelines - Basis of Design



Medical Center

Space Design Guidelines - Basis of Design **Facilities Management**

Space: Processing Lab Department: **Practice Based Clinic** Area: 121 SF

Drawing: Component Schedule Drawing Scale: NTS 11/16/2023 Last Update:

							Util	ities					
UTSW ID	Product / Manuf / Item	Qty	LF	1	2	3	4	5	6	7	8	Furnish	Comments
3600-074	Chair, Laboratory, Blood Drawing, w/Storage	1		-	-	-	-	-				OFVI	
4414-052	Stool, Self Adjusting, Midmark 272-001	2		-	-	-	-	-	-	-	-	OFOI	
4917-062	Dispenser - Ice	1		Υ	Υ	-	-	-	-	-	-	OFOI	
5409-048	Ergonomic floor mat, 2' x 3'	2		-	-	-	-	-	-	-	-	OFOI	
7859-008	Test Tube Rack	2		-	-	-	-	-	-	-	-	OFOI	
102813HS	Dispenser, Hand Sanitizer, Wall Mtd.	2		-	-	-	-	-	-	-	-	CFCI	*Confirm contract/lease requirements
102813PT	Dispenser, Paper Towel, SS, Auto/Recessed	2		-	-	-	-	-	-	-	-	CFCI	*Confirm contract/lease requirements
102813SD	Dispenser, Soap, Disposable	1		-	-	-	-	-	-	-	-	CFCI	*Confirm contract/lease requirements
102813SP	Specimen Pass-Through, SS, In-wall mounted	1		-	-	-	-	-	-	-	-	CFCI	
113013 LR	Undercounter laboratory refrigerator	2		-	Υ	-	-	-	-	-	-	OFOI	
113013 R	Undercounter refrigerator	1		-	Υ	-	-	-	-	-	-	OFOI	
224216 E	Hand-held eyewash	1		Υ	-	-	-	-	-	-	-	CFCI	Deck mounted
224216 L	Sink, bottom mount, solid surface	2		Υ	-	-	-	-	-	-	-	CFCI	
265119UC	Under cabinet lights, LED	3		-	Υ	-	-	-	-	-	-	CFCI	
CTRF	Centrifuge	2		-	Υ	-	-	-	-	-	-	OFOI	
IR	Track and Bracket, Humanscale V612-0700-0000	3		-	-	-	-	-	-	-	-	OFVI	Install blocking behind track starting at least 4" above and below track. Locate bottom of track 1" above top of backsplash.

Utilities Key

- 1. Water / Drain 1 sink and drain
- 2. Electricity Standard power
- 3. MedGas
- 4. Misc Gas

- 5. Non MedGas
- 6. Vacuum
- 7. Data Data and clinical data
- 8. Misc.

Furnish Key

- OFOI Owner Furnished, Owner Installed
- OFVI Owner Furnished, Vendor Installed
- OFCI Owner Furnished, Contractor Installed
- CFCI Contractor Furnished, Contractor Installed

Medical Center Facilities Management

Space Design Guidelines - Basis of Design

Space: Processing Lab Department: Practice Based Clinic Area: 121 SF

Drawing: Component Schedule Drawing Scale: NTS Last Update: 11/16/2023

					Utilities								
UTSW ID	Product / Manuf / Item	Qty	LF	1	2	3	4	5	6	7	8	Furnish	Comments
M1830	Printer, Label, Pharmacy	3		-	Υ	-	-	-	-	-	-	OFOI	
MedEquip	Emesis Bag, Wall Mount	1		-	-	-	-	-	-	-	-	OFOI	
ML03090	Needle Dispenser, Wall	1		-	-	-	-	-	-	-	-	OFOI	
RM-SGN	Room Sign, Per Standards	2		-	-	-	-	-	-	-	-	CFCI	Location confirmed by UTSW PM and UTSW sign shop
Step on Waste	Step on Waste	1		-	-	-	-	-	-	-	-	OFOI	
WASTE	Step on Waste	1		-	-	-	-	-	-	-	-	OFOI	

Utilities Key

- 1. Water / Drain 1 sink and drain
- 2. Electricity Standard power
- 3. MedGas
- 4. Misc Gas

- 5. Non MedGas
- 6. Vacuum
- 7. Data Data and clinical data
- 8. Misc.

Furnish Key

- OFOI Owner Furnished, Owner Installed
- OFVI Owner Furnished, Vendor Installed
- OFCI Owner Furnished, Contractor Installed
- CFCI Contractor Furnished, Contractor Installed

UTSouthwestern
Medical Center
Facilities Management

Space:	Processing Lab	Department:	Practice Based Clinic	Area: 121 SF
Drawing:	Data/Power Schedule	Drawing Scale:	NTS	Last Update: 11/16/2023

Electrical Fixtures

USTW ID	Item	Qty.
CDAS	CDAS CONNECTION	2
P-2	Power - Duplex - 120 V	15

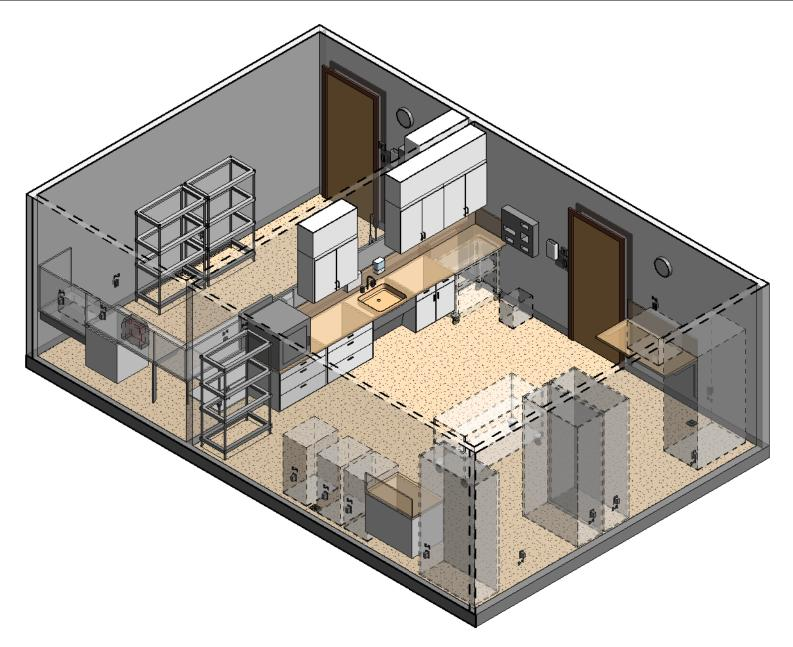
Data Fixtures

UTSW ID	Item	Qty
D-H	Data - Qty 2, USB - Qty 1	6

UTSouthwestern Medical Center Facilities Management

Space Design Guidelines - Basis of Design

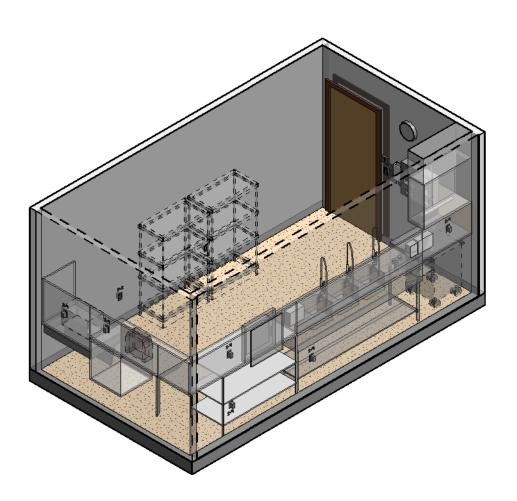
Space:	Instrument Processing	Department:	Practice Based Clinic	Area: 540 SF
Drawing:	Room Isometric	Drawing Scale:	NTS	Last Update: 11/16/2023



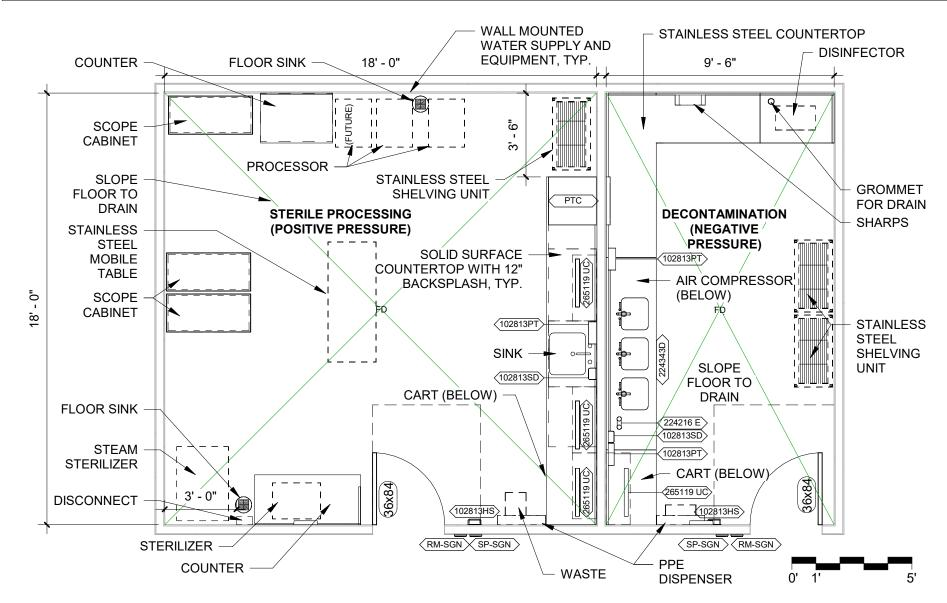
UTSouthwestern Medical Center Facilities Management

Space Design Guidelines - Basis of Design

Space:	Instrument Processing	Department:	Practice Based Clinic	Area: 540 SF
Drawing:	Room Isometric Decontamination	Drawing Scale:	NTS	Last Update: 11/16/2023



Space:	Instrument Processing	Department:	Practice Based Clinic	Area: 540 SF
Drawing:	Floor Plan	Drawing Scale:	1/4" = 1'-0"	Last Update: 11/16/2023



Medical Center
Facilities Management

Space Design Guidelines - Basis of Design

Space:	Instrument Processing	Department:	Practice Based Clinic	Area: 540 SF
Drawing:	Space Notes	Drawing Scale:	NTS	Last Update: 11/16/2023

Plan Space Narrative:

Information provided shall be confirmed with UTSW PM.

Furnish assignments shall be confirmed by the UTSW PM. Entity furnishing paper towel and soap dispensers shall be confirmed per project location and lease requirements.

Dashed equipment is specified per project by UTSW

Items noted with symbol are shown on the Component Schedule

Location of sharps container shown in this guideline shall be reviewed and approved by HSA (Health Systems Affairs)

UTSW Special Plan Considerations:

Flooring:	Ste	rile:	Epoxy		Decontan	nina	tion:	Epoxy
_	_				_			

Base: Sterile: Epoxy, Coved Decontamination: Epoxy, Coved
Ceiling: Sterile: GYP, Epoxy Paint Decontamination: GYP, Epoxy Paint

Walls: Sterile: Epoxy Paint Decontamination: Epoxy Paint

Casework: Sterile: Plastic Laminate Decontamination: Stainless Steel

Countertops: Sterile: Solid Surface Decontamination: Stainless Steel

Blocking (BLKG) by GC shall be coordinated prior to installation.

Requirements for space, MEP and finishes shall comply with the Association for the Advancement of Medical Instrumentation (AAMI) and FGI, as confirmed by UTSW User Representative and UTSW PM.

Mechanical, ventilation and exhausting requirements shall comply with AAMI, including temperature and humidity ranges. Clean room to have positive pressure, decontamination room to have negative pressure and to be exhausted outdoors. Pass-through cabinet shall maintain pressure requirements.

Drawing shows 3-sink stainless steel decontamination unit but 2 sinks may be appropriate dependent on specific project requirements. Unit shall include sprayers and other standard components.

Water quality serving the space shall be investigated to confirm correct processing required to maintain equipment.

Floors shall have minimum 1/8" per 12" slope to drain.

For any project that requires the use of carts, confirm requirements for providing cart wash at the facility.

RCP Space Narrative:

Fire and life safety elements will be designed and laid out per project requirements.

Gypsum ceiling with all fixtures flush and enclosed. Access panels shall be located to easily service above ceiling components per project specific design.

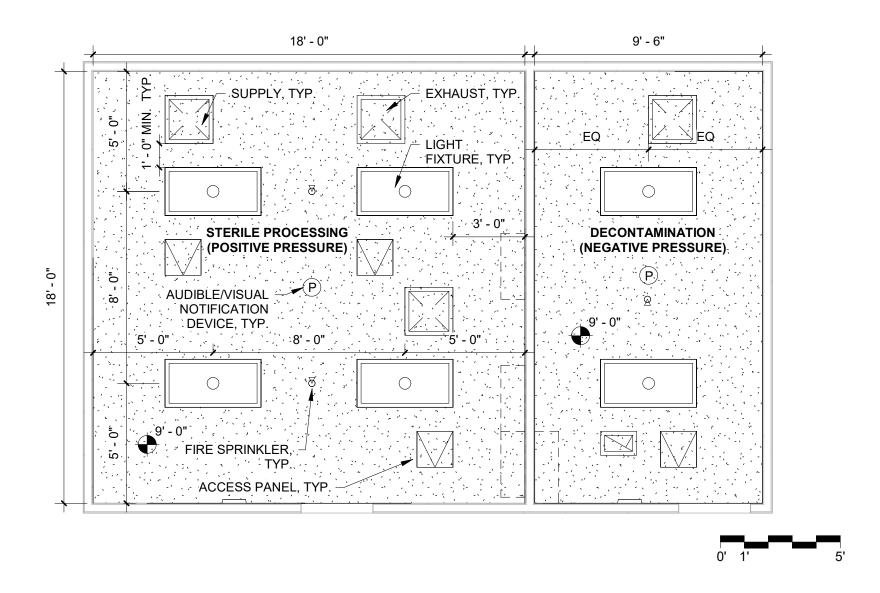
Lighting levels shall meet or exceed IES recommendations for work areas.

UTSW Special RCP Considerations:

Refer to UTSW Design Guidelines to confirm light fixture types appropriate per project.

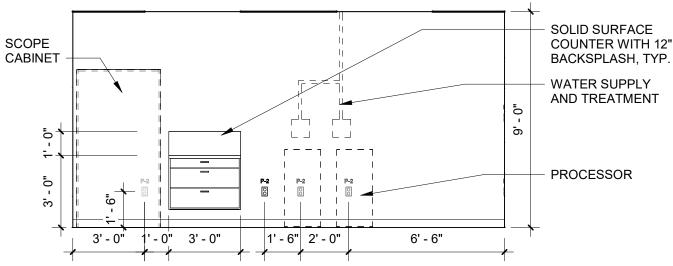
Under cabinet lights at upper cabinets.

Space:	Instrument Processing	Department:	Practice Based Clinic	Area: 540 SF
Drawing:	Reflected Ceiling Plan	Drawing Scale:	1/4" = 1'-0"	Last Update: 11/16/2023

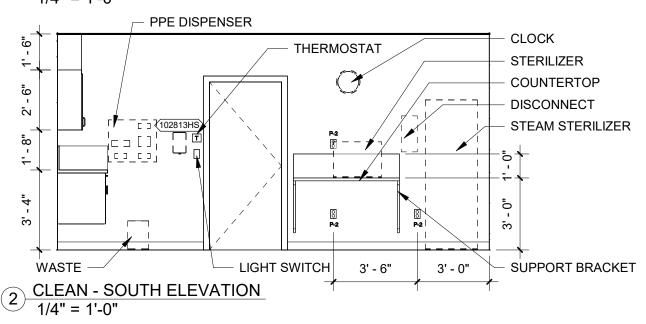


Medical Center Facilities Management

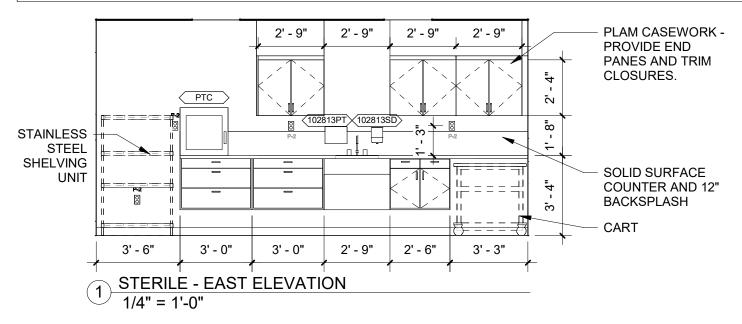
Space:	Instrument Processing	Department:	Practice Based Clinic	Area: 540 SF
Drawing:	Elevations - Sterile	Drawing Scale:	1/4" = 1'-0"	Last Update: 11/16/2023

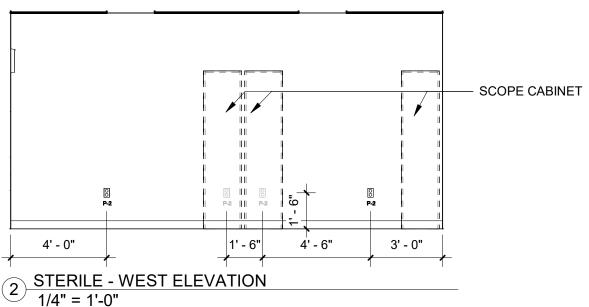


1 CLEAN - NORTH ELEVATION 1/4" = 1'-0"



Space:	Instrument Processing	Department:	Practice Based Clinic	Area: 540 SF
Drawing:	Elevations - Sterile	Drawing Scale:	1/4" = 1'-0"	Last Update: 11/16/2023

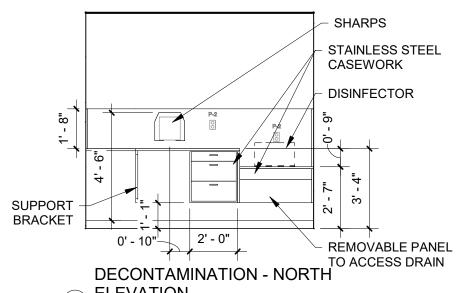


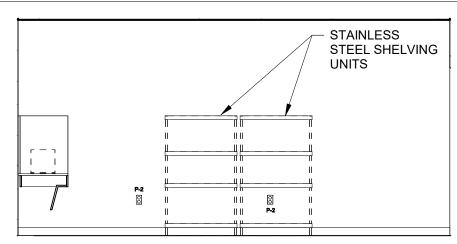


Space Design Guidelines - Basis of Design

Medical Center Facilities Management

Space:	Instrument Processing	Department:	Practice Based Clinic	Area: 540 SF
Drawing:	Elevations - Decontamination	Drawing Scale:	1/4" = 1'-0"	Last Update: 11/16/2023





ELEVATION

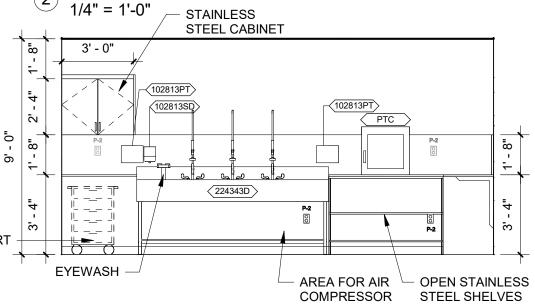
1/4" = 1'-0" **THERMOSTAT** CLOCK PPE DISPENSER (102813HS) STAINLESS STEEL **BACKSPLASH** WASTE CART

DECONTAMINATION - SOUTH

LIGHTSWITCH

ELEVATION 1/4" = 1'-0"

DECONTAMINATION - EAST ELEVATION 2



DECONTAMINATION - WEST ELEVATION 1/4" = 1'-0"

Space Design Guidelines - Basis of Design

Medical Center Facilities Management

Space: Instrument Processing Department: Practice Based Clinic Area: 540 SF

Drawing: Component Schedule Drawing Scale: NTS Last Update: 11/16/2023

							Util	ities					
UTSW ID	Product / Manuf / Item	Qty	LF	1	2	3	4	5	6	7	8	Furnish	Comments
102813HS	Dispenser, Hand Sanitizer, Wall Mtd.	2		-	-	-	-	-	-	-	-	CFCI	*Confirm per contract/lease requirements
102813PT	Dispenser, Paper Towel, SS, Surface Mounted	3		-	-	-	-	-	-	-	-	CFCI	*Confirm per contract/lease requirements
102813SD	Dispenser, Soap, Disposable	2		-	-	-	-	-	-	-	-	CFCI	*Confirm per contract/lease requirements
129323 W	Waste, Black, Fire Resistant	2		-	-	-	-	-	-	-	-	OFOI	
224216 E	Hand-held eyewash	1		Υ	-	-	-	-	-	-	-	CFCI	
224216 L	Sink, bottom mount, stainless steel	1		Y	-	-	-	-	-	-	-	CFCI	Confirm size, depth and requirements from UTSW.
224343D	Stainless steel decontamination sink.	1		Υ	-	-	-	-				CFCI	No. of sinks determined by project requirements.
265119 UC	Under cabinet lights, LED	4		-	Υ	-	-	-	-	-	-	CFCI	
PTC	Wall Mtd. Pass through cabinet	1		-	Y	-	-	-	-	-	-	CFCI	Pressurized cabinet. Confirm exhaust and power requirements
RM-SGN	Room Sign, Per Standards	2		-	-	-	-	-	-	-	-	CFCI	Location confirmed by UTSW PM and UTSW sign shop
SP-SGN	Specialty Sign, Per Standards	2		-	-	-	-	-	-	-	-	CFCI	Limited access, PPE requirement. Final wording and location confirmed by UTSW PM and UTSW sign shop

Utilities Key

- 1. Water / Drain 1 sink and drain
- 2. Electricity Standard power
- 3. MedGas
- 4. Misc Gas

- 5. Non MedGas
- 6. Vacuum
- 7. Data Data and clinical data
- 8. Misc.

Furnish Key

- OFOI Owner Furnished, Owner Installed
- OFVI Owner Furnished, Vendor Installed
- OFCI Owner Furnished, Contractor Installed
- CFCI Contractor Furnished, Contractor Installed

UTSouthwestern
Medical Center
Facilities Management

Space:	Instrument Processing	Department:	Practice Based Clinic	Area: 540 SF
Drawing:	Data/Power Schedule	Drawing Scale:	NTS	Last Update: 11/16/2023

Electrical Fixtures

USTW ID	Item	Qty.
P-2	Power - Duplex - 120 V	23

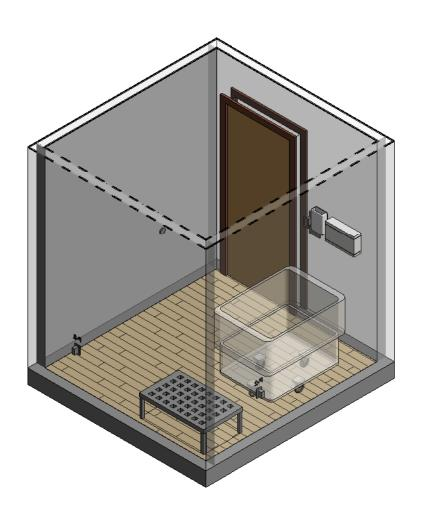
Data Fixtures

UTSW ID Item	Qty
--------------	-----

UTSouthwestern Medical Center Facilities Management

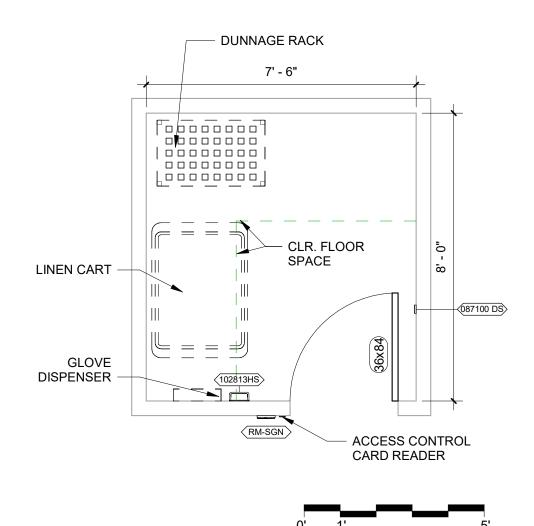
Space Design Guidelines - Basis of Design

Space:	Soiled Hold	Department:	Practice Based Clinic	Area: 60 SF
Drawing:	Room Isometric	Drawing Scale:	NTS	Last Update: 11/16/2023



Medical Center Facilities Management

Space:	Soiled Hold	Department:	Practice Based Clinic	Area: 60 SF
Drawing:	Floor Plan	Drawing Scale:	3/8" = 1'-0"	Last Update: 11/16/2023



Space Narrative:

Information provided shall be confirmed with UTSW PM.

Furnish assignments shall be confirmed by the UTSW PM. Entity furnishing paper towel and soap dispensers shall be confirmed per project location and lease requirements.

Dashed equipment is specified per project by UTSW

Items noted with symbol are shown on the Component Schedule

Design is sized for a typical 10,000 SF clinic. Requirements shall adjust per project.

UTSW Special Considerations:

Flooring: LVT

Base: Rubber Base

Ceiling: ACT Walls: Paint

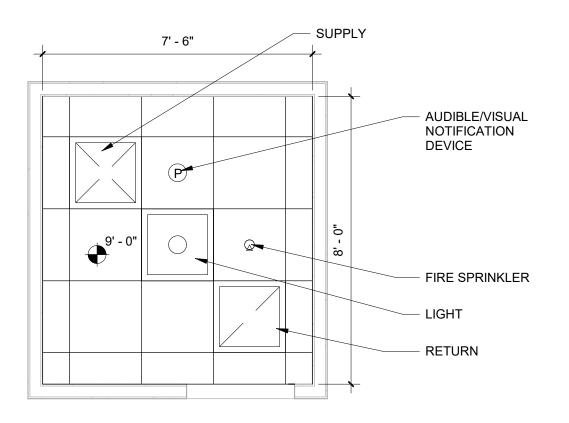
Blocking (BLKG) by GC shall be coordinated prior

to installation.

Access control card reader at door.

Medical Center Facilities Management

Space:	Soiled Hold	Department:	Practice Based Clinic	Area: 60 SF
Drawing:	Reflected Ceiling Plan	Drawing Scale:	3/8" = 1'-0"	Last Update: 11/16/2023



Space Narrative:

Fire and life safety elements will be designed and laid out per project requirements.

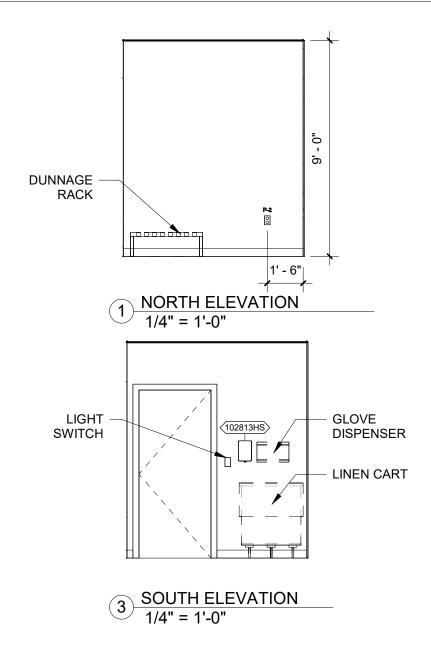
Typical 2x2 ACT ceiling.

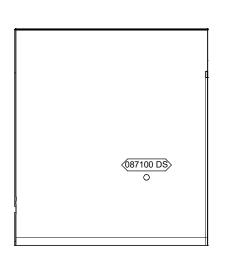
UTSW Special Considerations:

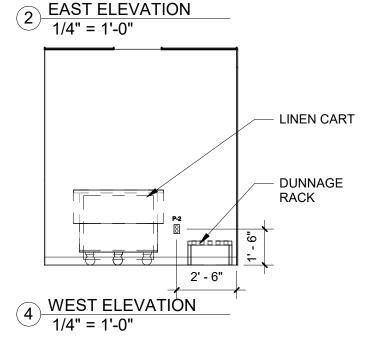
Refer to UTSW Design Guidelines to confirm light fixture types appropriate per project.



Space:	Soiled Hold	Department:	Practice Based Clinic	Area:	60 SF
Drawing:	Elevations	Drawing Scale:	1/4" = 1'-0"	Last Upo	date: 11/16/2023







Medical Center Facilities Management

Space Design Guidelines - Basis of Design

Space: Soiled Hold Department: Practice Based Clinic Area: 60 SF

Drawing: Component Schedule Drawing Scale: NTS Last Update: 11/16/2023

							Util	ities					
UTSW ID	Product / Manuf / Item	Qty	LF	1	2	3	4	5	6	7	8	Furnish	Comments
087100 DS	Door Stop	1		-	-	-	-	-	-	-	-	CFCI	
102813HS	Dispenser, Hand Sanitizer, Wall Mtd.	1		-	-	-	-	-	-	-	-	CFCI	
CT-Linen	Cube Truck - Linen	1		-	-	-	-	-	-	-	-	OFOI	
RM-SGN	Room Sign, Per Standards	1		-	-	-	-	-	-	-	-	CFCI	Location confirmed by UTSW PM and UTSW sign shop

Utilities Key

- 1. Water / Drain 1 sink and drain
- 2. Electricity Standard power
- 3. MedGas
- 4. Misc Gas

- 5. Non MedGas
- 6. Vacuum
- 7. Data Data and clinical data
- 8. Misc.

Furnish Key

- OFOI Owner Furnished, Owner Installed
- OFVI Owner Furnished, Vendor Installed
- OFCI Owner Furnished, Contractor Installed
- CFCI Contractor Furnished, Contractor Installed

UTSouthwestern
Medical Center
Facilities Management

Space:	Soiled Hold	Department:	Practice Based Clinic	Area: 60 SF
Drawing:	Data/Power Schedule	Drawing Scale:	NTS	Last Update: 11/16/2023

Electrical Fixtures

USTW ID	ltem	Qty.
D 0	5	
P-2	Power - Duplex - 120 V	2

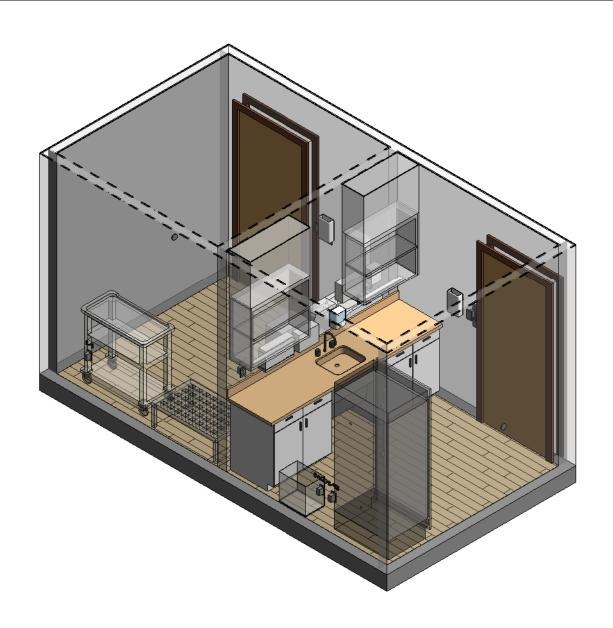
Data Fixtures

ID	Nomenclature	Qty

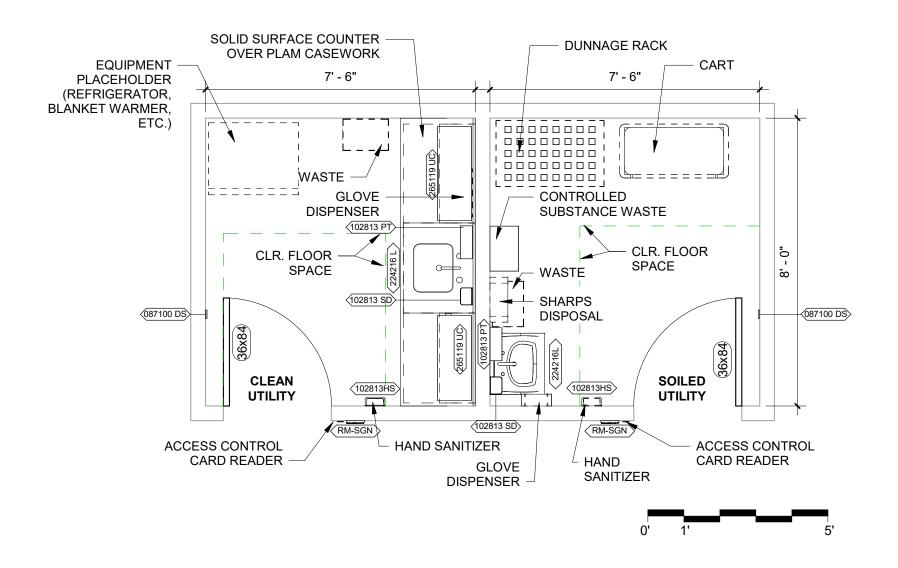
UTSouthwestern Medical Center Facilities Management

Space Design Guidelines - Basis of Design

Space:	Clean and Soiled Utility	Department:	Practice Based Clinic	Area: 143 SF
Drawing:	Room Isometric	Drawing Scale:	NTS	Last Update: 11/16/2023



Space:	Clean and Soiled Utility	Department:	Practice Based Clinic	Area:	143 SF
Drawing:	Floor Plan	Drawing Scale:	3/8" = 1'-0"	Last Upo	date: 11/16/2023



Space Design Guidelines - Basis of Design

Medical Center
Facilities Management

Space:	Clean and Soiled Utility	Department:	Practice Based Clinic	Area: 143 SF
Drawing:	Space Notes	Drawing Scale:	NTS	Last Update: 11/16/2023

Plan Space Narrative:

Information provided shall be confirmed with UTSW PM.

Furnish assignments shall be confirmed by the UTSW PM. Entity furnishing paper towel and soap dispensers shall be confirmed per project location and lease requirements.

Dashed equipment is specified per project by UTSW

Items noted with symbol are shown on the Component Schedule

UTSW Special Plan Considerations:

Flooring: LVT

Base: Rubber Base Ceiling: 2x2 ACT

Walls: Paint

Casework: Plastic Laminate, extend upper casework to ceiling grid

Countertops: Solid Surface

Blocking (BLKG) by GC shall be coordinated prior to installation.

Access control card readers at each door.

Refrigerator or other equipment such as blanket warmer may be required per project. Confirm per project by UTSW PM and Clinic Representative including requirements for emergency power, temperature control, etc.

RCP Space Narrative:

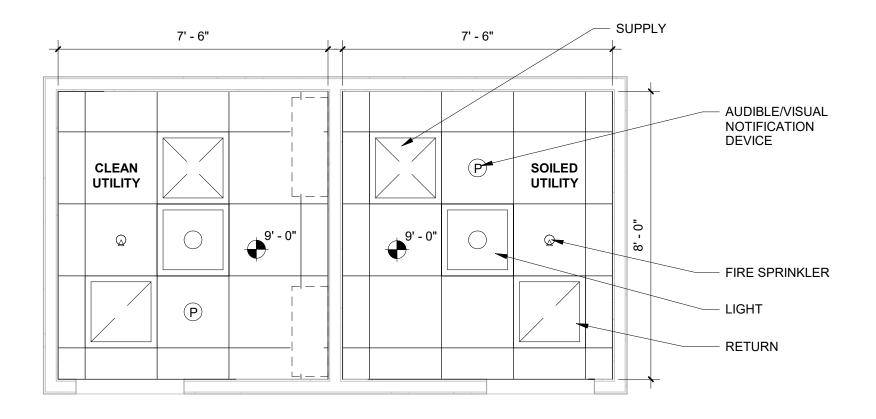
Fire and life safety elements will be designed and laid out per project requirements.

Typical 2x2 ACT ceiling.

UTSW Special RCP Considerations:

Refer to UTSW Design Guidelines to confirm light fixture types appropriate per project.

Space:	Clean and Soiled Utility	Department:	Practice Based Clinic	Area: 143 SF
Drawing:	Reflected Ceiling Plan	Drawing Scale:	3/8" = 1'-0"	Last Update: 11/16/2023

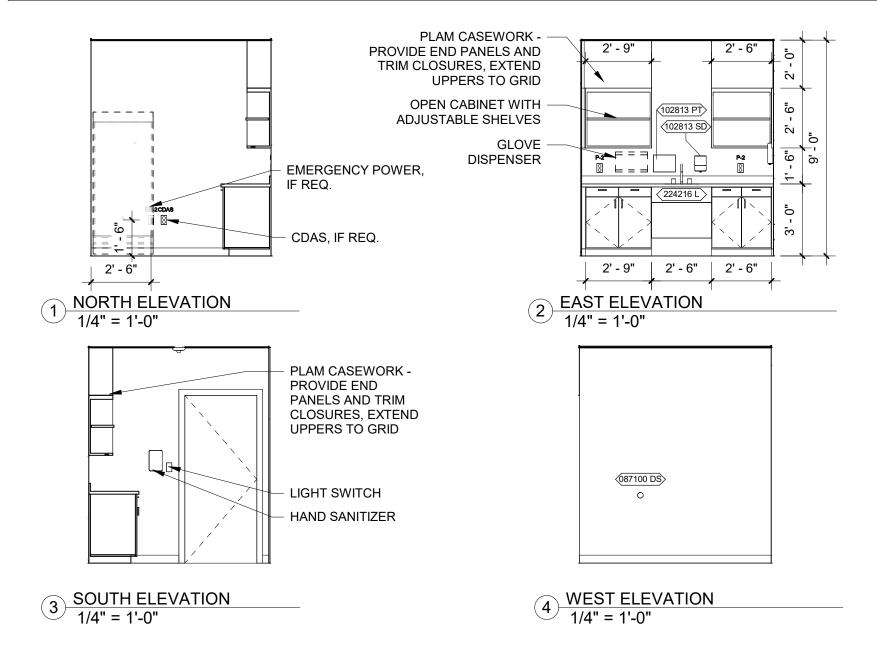




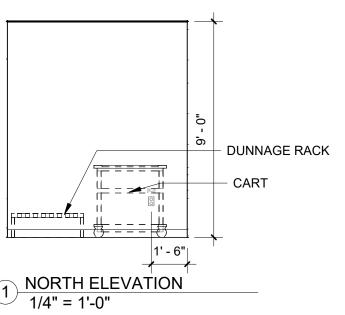
Medical Center Facilities Management

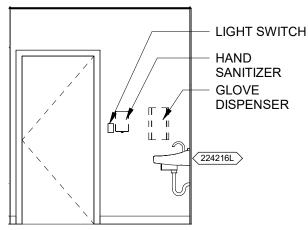
Space Design Guidelines - Basis of Design

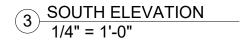
Space:	Clean and Soiled Utility	Department:	Practice Based Clinic	Area: 143 SF
Drawing:	Elevations - Clean	Drawing Scale:	1/4" = 1'-0"	Last Update: 11/16/2023

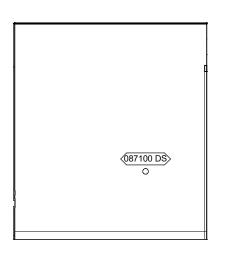


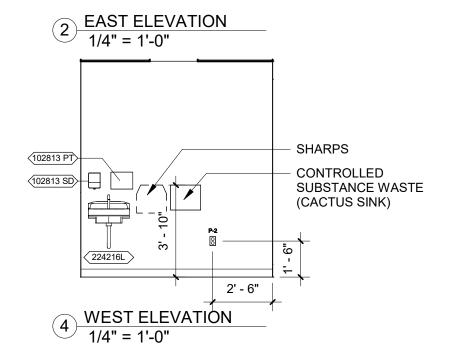
Space:	Clean and Soiled Utility	Department:	Practice Based Clinic	Area: 143 SF
Drawing:	Elevations - Soiled	Drawing Scale:	1/4" = 1'-0"	Last Update: 11/16/2023











Medical Center Facilities Management

Space Design Guidelines - Basis of Design

Space: Clean and Soiled Utility Department: **Practice Based Clinic** Area: 143 SF

Component Schedule Drawing Scale: NTS Last Update: 11/16/2023 Drawing:

	Product / Manuf / Item						Utilities						
UTSW ID		Qty	LF	1	2	3	4	5	6	7	8	Furnish	Comments
087100 DS	Door Stop	2		_	-	_	_	-	_	-	-	CFCI	
102813 PT	Dispenser, Paper Towel, SS, Surface Mounted	2		-	-	-	-	-	-	-	-	CFCI	*Confirm contract/lease requirements
102813 SD	Dispenser, Soap, Disposable	2		-	-	-	-	-	-	-	-	CFCI	*Confirm contract/lease requirements
102813HS	Dispenser, Hand Sanitizer, Wall Mtd.	2		-	-	-	-	-	-	-	-	CFCI	*Confirm contract/lease requirements
117050	Controlled Substance Waste Management, Surface Mounted	1		Y	-	-	-	-	-	-	-	OFVI	
224216 L	Sink, bottom mount, solid surface	1		Υ	-	-	-	-	-	-	-	CFCI	
224216L	Lavatory, Vitreous China, Slab Type	1		Υ	-	-	-	-	-	-	-	CFCI	Includes pipe insulation
265119 UC	Under cabinet lights, LED	2		-	Υ	-	-	-	-	-	-	CFCI	
RM-SGN	Room Sign, Per Standards	2		-	-	-	-	-	-	-	-	CFCI	Location confirmed by UTSW PM and UTSW sign shop

Utilities Key

1. Water / Drain - 1 sink and drain

2. Electricity - Standard power

3. MedGas

4. Misc Gas

5. Non MedGas

6. Vacuum

7. Data - Data and clinical data

8. Misc.

Furnish Key

OFOI - Owner Furnished, Owner Installed

OFVI - Owner Furnished, Vendor Installed

OFCI - Owner Furnished, Contractor Installed

CFCI - Contractor Furnished, Contractor Installed

UTSouthwestern
Medical Center
Facilities Management

Space:	Clean and Soiled Utility	Department:	Practice Based Clinic	Area: 143 SF
Drawing:	Data/Power Schedule	Drawing Scale:	NTS	Last Update: 11/16/2023

Electrical Fixtures

USTW ID	ltem	Qty.
CDAS	CDAS CONNECTION	1
CDAS		ı
EP-2	Emergency Power - Duplex - 120 V	1
P-2	Power - Duplex - 120 V	4

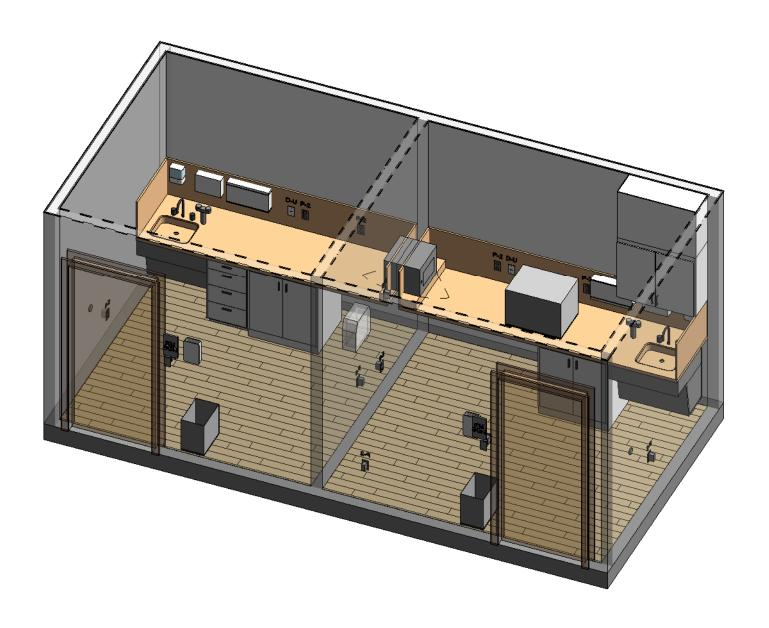
Data Fixtures

ID	Nomenclature	Qty
ID	Nomenclature	Qty

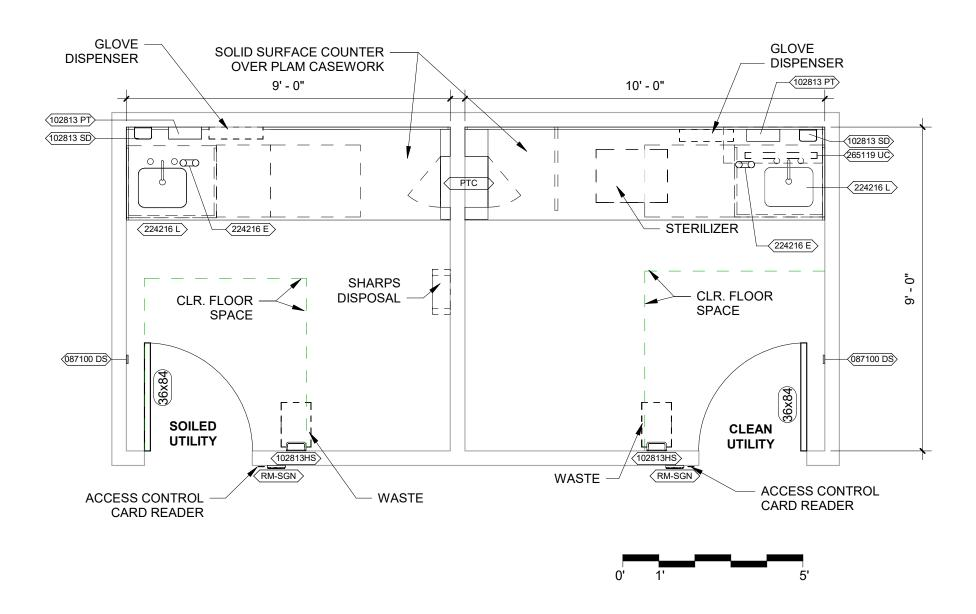
UTSouthwestern Medical Center Facilities Management

Space Design Guidelines - Basis of Design

Space:	Clean / Soiled Utility with Pass Through	Department:	Practice Based Clinic	Area: 171 SF
Drawing:	Room Isometric	Drawing Scale:	NTS	Last Update: 11/16/2023



Space:	Clean / Soiled Utility with Pass Through	Department:	Practice Based Clinic	Area: 171 SF
Drawing:	Floor Plan	Drawing Scale:	3/8" = 1'-0"	Last Update: 11/16/2023



Medical Center
Facilities Management

Space:	Clean / Soiled Utility with Pass Through	Department:	Practice Based Clinic	Area: 171 SF
Drawing:	Space Notes	Drawing Scale:	NTS	Last Update: 11/16/2023

Plan Space Narrative:

Information provided shall be confirmed with UTSW PM.

Furnish assignments shall be confirmed by the UTSW PM. Entity furnishing paper towel and soap dispensers shall be confirmed per project location and lease requirements.

Dashed equipment is specified per project by UTSW

Items noted with symbol are shown on the Component Schedule

UTSW Special Plan Considerations:

Flooring: LVT

Base: Rubber Base Ceiling: 2x2 ACT

Walls: Paint

Casework: Plastic Laminate, extend upper casework to ceiling grid

Countertops: Solid Surface, tall backsplash

Blocking (BLKG) by GC shall be coordinated prior to installation. $\label{eq:blocking}$

Access control card readers at each door.

Refrigerator or other equipment such as blanket warmer may be required per project. Confirm per project by UTSW PM and Clinic Representative including requirements for emergency power, temperature control, etc.

RCP Space Narrative:

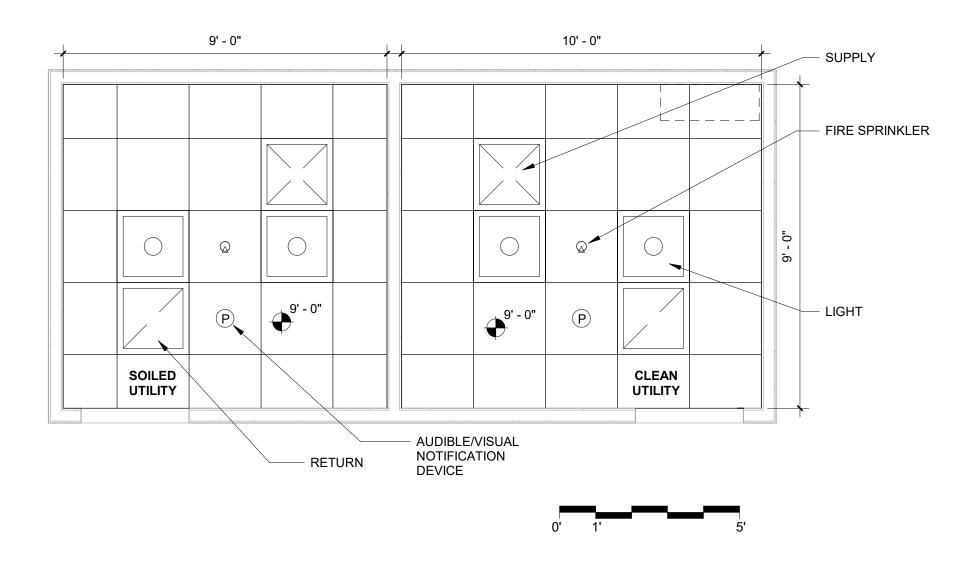
Fire and life safety elements will be designed and laid out per project requirements.

Typical 2x2 ACT ceiling.

UTSW Special RCP Considerations:

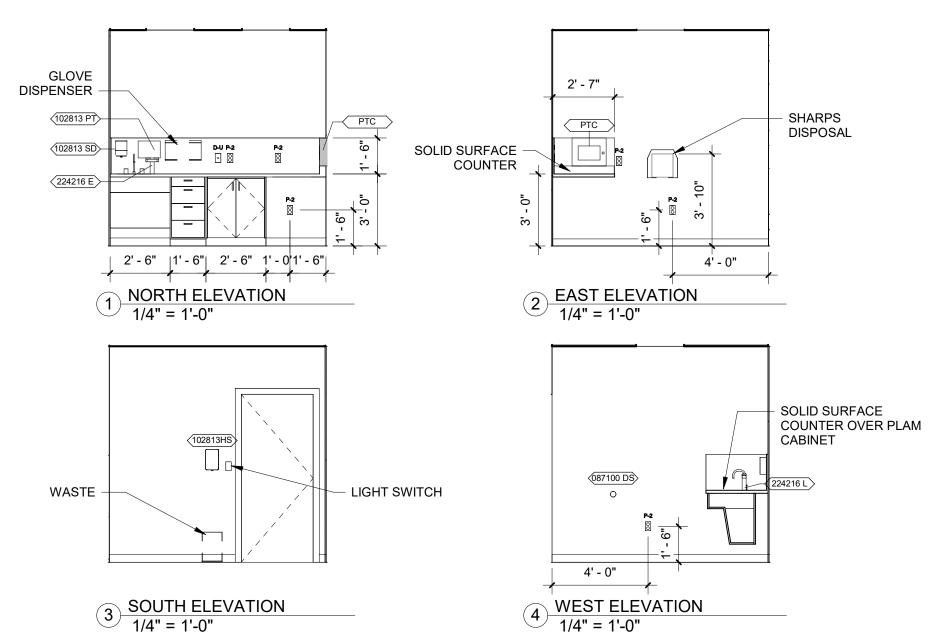
Refer to UTSW Design Guidelines to confirm light fixture types appropriate per project.

Space:	Clean / Soiled Utility with Pass Through	Department:	Practice Based Clinic	Area: 171 SF
Drawing:	Reflected Ceiling Plan	Drawing Scale:	3/8" = 1'-0"	Last Update: 11/16/2023



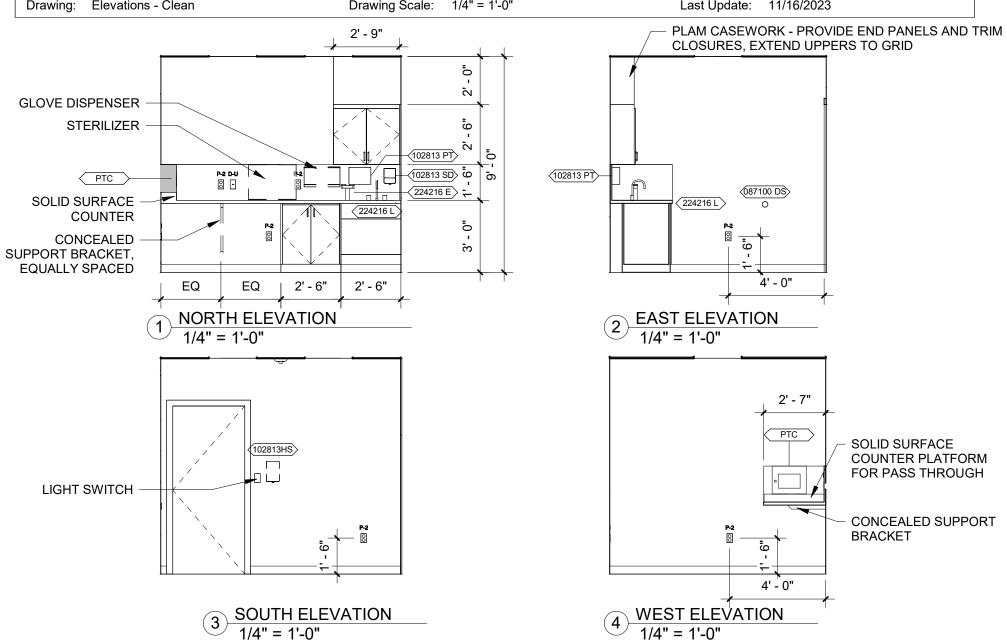
Space Design Guidelines - Basis of Design

Space:	Clean / Soiled Utility with Pass Through	Department:	Practice Based Clinic	Area: 171 SF
Drawing:	Elevations - Soiled	Drawing Scale:	1/4" = 1'-0"	Last Update: 11/16/2023



Space Design Guidelines - Basis of Design

Space:	Clean / Soiled Utility with Pass Through	Department:	Practice Based Clinic	Area: 171 SF
Drawing:	Elevations - Clean	Drawing Scale:	1/4" = 1'-0"	Last Update: 11/16/2023



Medical Center Facilities Management

Space Design Guidelines - Basis of Design

Space: Clean / Soiled Utility with Pass Through Department: Practice Based Clinic Area: 171 SF

Drawing: Component Schedule Drawing Scale: NTS Last Update: 11/16/2023

							Utili	ities					
UTSW ID	Product / Manuf / Item	Qty	LF	1	2	3	4	5	6	7	8	Furnish	Comments
087100 DS	Door Stop	2		-	-	-	-	-	-	-	-	CFCI	
102813 PT	Dispenser, Paper Towel, SS, Surface Mounted	2		-	-	-	-	-	-	-	-	CFCI	*Confirm per contract/lease requirements
102813 SD	Dispenser, Soap, Disposable	2		-	-	-	-	-	-	-	-	CFCI	*Confirm per contract/lease requirements
102813HS	Dispenser, Hand Sanitizer, Wall Mtd	2		-	-	-	-	-	-	-	-	CFCI	*Confirm per contract/lease requirements
224216 E	Hand-held eyewash	2		Υ	-	-	-	-	-	-	-	CFCI	
224216 L	Sink, bottom mount, solid surface	2		Υ	-	-	-	-	-	-	-	CFCI	
265119 UC	Under cabinet lights, LED	1		-	Υ	-	-	-	-	-	-	CFCI	
PTC	Wall Mtd. Pass through cabinet	1		-	Υ	-	-	-	-	-	-	CFCI	Provide solid surface base
RM-SGN	Room Sign, Per Standards	2		-	-	-	-	-	-	-	-	CFCI	Location confirmed by UTSW PM and UTSW sign shop
STERIL	Sterilizer	1		-	Υ	-	-	-	-	-	-	OFOI	

Utilities Key

1. Water / Drain - 1 sink and drain

2. Electricity - Standard power

3. MedGas

4. Misc Gas

5. Non MedGas

6. Vacuum

7. Data - Data and clinical data

8. Misc.

Furnish Key

OFOI - Owner Furnished, Owner Installed

OFVI - Owner Furnished, Vendor Installed

OFCI - Owner Furnished, Contractor Installed

CFCI - Contractor Furnished, Contractor Installed

UTSouthwestern
Medical Center
Facilities Management

Space:	Clean / Soiled Utility with Pass Through	Department:	Practice Based Clinic	Area: 171 SF
Drawing:	Data/Power Schedule	Drawing Scale:	NTS	Last Update: 11/16/2023

Electrical Fixtures

USTW ID	Item	Qty.
P-2	Power - Duplex - 120 V	12

Data Fixtures

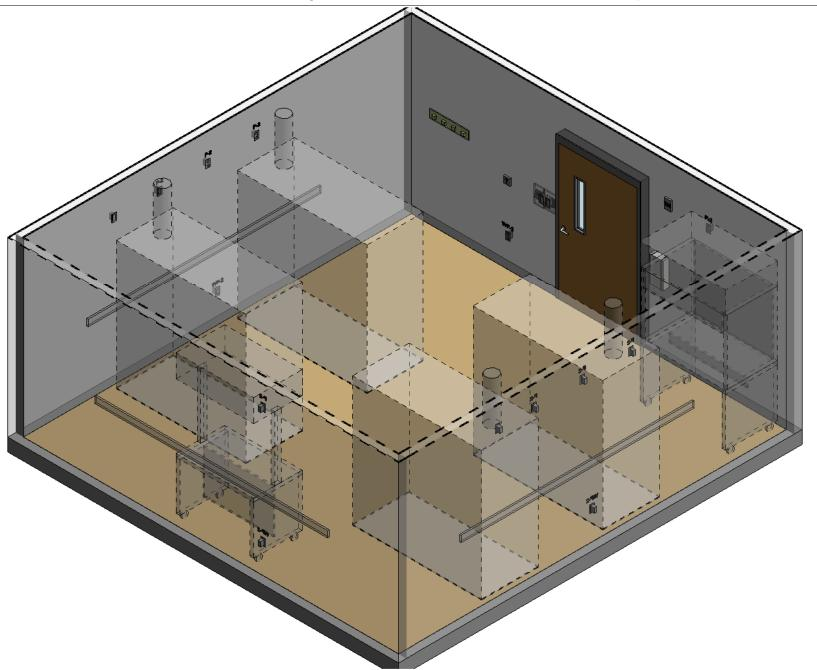
ID	Non	nenclature	Qty
Data-U	USB - 1 QTY		2

Space Design Guidelines - Basis of Design

Medical Center Facilities Management

RH4-1

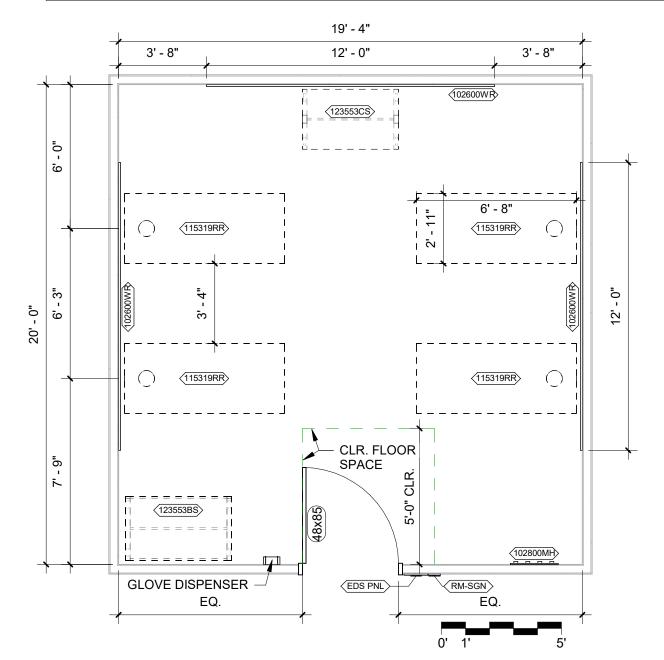
Space:Rodent Housing - 4 RackDepartment:Animal Resource CenterArea:387 SFDrawing:Room IsometricDrawing Scale:NTSLast Update:11/16/2023





Medical Center Facilities Management

Space:	Rodent Housing - 4 Rack	Department:	Animal Resource Center	Area: 387 SF
Drawing:	Floor Plan	Drawing Scale:	1/4" = 1'-0"	Last Update: 11/16/2023



Space Narrative:

Information provided shall be confirmed with UTSW PM and ARC User Representative.

Furnish assignments shall be confirmed by the UTSW PM.

Dashed equipment is specified per project by UTSW

Items noted with symbol are shown on the Component Schedule

Refer to UTSW Design Guidelines including ARC Design Requirements for each project.

Spacing considerations shall include up to 6 racks in this space. Additional infrastructure shall reflect ability for growth.

UTSW Special Considerations:

Flooring: Seamless floor Options include: Epoxy and Quartz Resinous (confirm project requirements for specific type)

Base: 6" Coved, Integral

Walls: Epoxy Paint, non-toxic

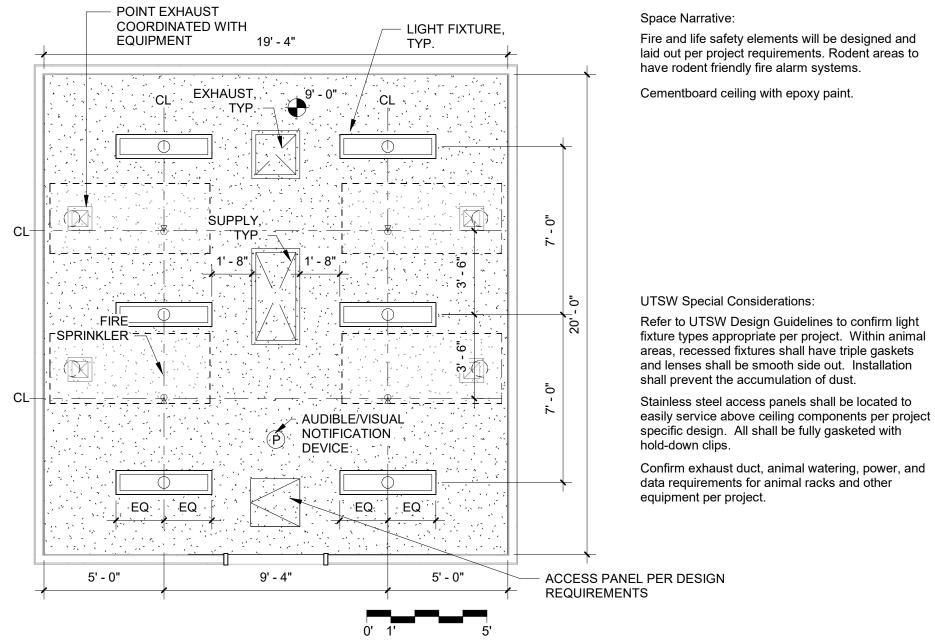
Blocking (BLKG) by GC shall be coordinated prior to installation.

Door shall be self-closing with sound-attenuating properties including quiet closing, sound seals, tight fitting seals, and drop down door sweep. Doorway must provide for easy movement of carts. Confirm project requirements for diurnal light cycle adherence.

Confirm if project will provide Avidity System for: Data Management, Reverse Osmosis Auto Water, Stainless Steel Room Distribution System, Pressure Reducing Stations, and/or Pin Code Room Access.

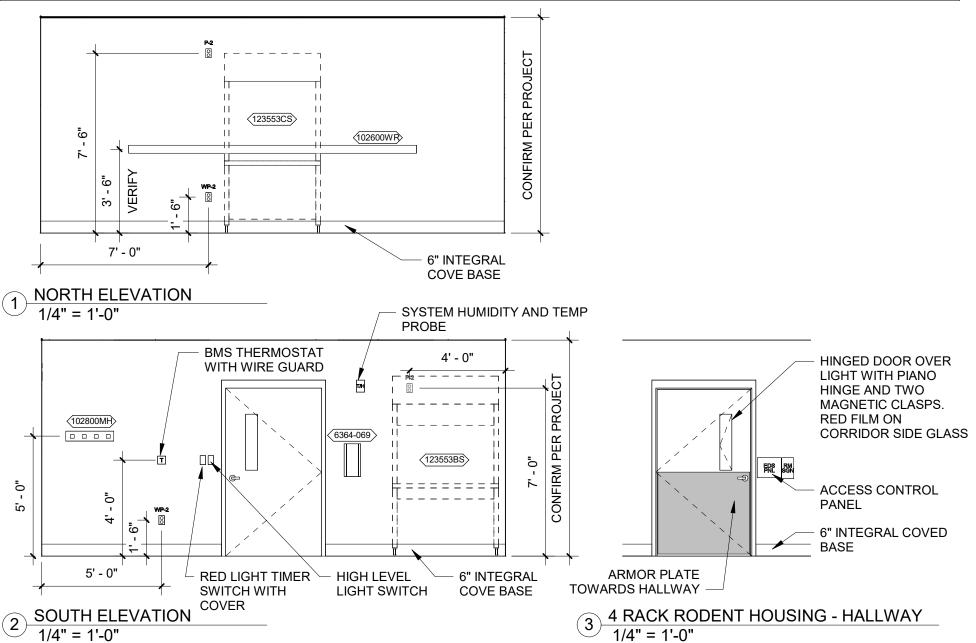


Space:	Rodent Housing - 4 Rack	Department:	Animal Resource Center	Area: 387 SF
Drawing:	Reflected Ceiling Plan	Drawing Scale:	1/4" = 1'-0"	Last Update: 11/16/2023



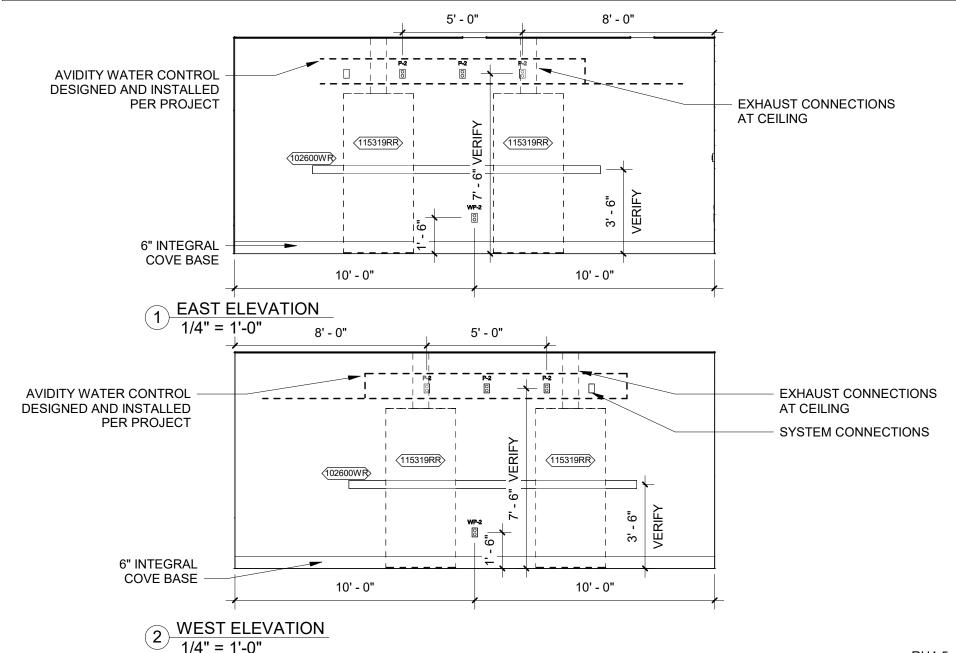
Space Design Guidelines - Basis of Design

Space:	Rodent Housing - 4 Rack	Department:	Animal Resource Center	Area: 387 SF
Drawing:	Elevations	Drawing Scale:	1/4" = 1'-0"	Last Update: 11/16/2023



Space Design Guidelines - Basis of Design

Space:	Rodent Housing - 4 Rack	Department:	Animal Resource Center	Area: 387 SF
Drawing:	Elevations	Drawing Scale:	1/4" = 1'-0"	Last Update: 11/16/2023



Space Design Guidelines - Basis of Design

Medical Center Facilities Management

Space: Rodent Housing - 4 Rack Department: Animal Resource Center Area: 387 SF

Drawing: Component Schedule Drawing Scale: NTS Last Update: 11/16/2023

							Util	ities					
UTSW ID	Product / Manuf / Item	Qty	LF	1	2	3	4	5	6	7	8	Furnish	Comments
6364-069	3 Box Glove Dispenser, White Wire, Wall Mtd	1		-	-	-	-	-	-	-	-	OFOI	Model and location confirmed by UTSW PM
102600WR	Wall Rail	3	12' ea	-	Y	-	-	-	-	-	-	CFCI	Slim profile rubber wall bumper along extent of walls with racks. Confirm installation height per project.
102800MH	Mop Holder	1		-	-	-	-	-	-	-	-	CFCI	Stainless steel
115319RR	Ventilated Rodent Rack	4		-	Y	-	-	-	-	Y	Υ	OFOI	Hard ducted exhaust and power required.
123553BS	Biological Safety Cabinet	1		-	Y	-	-	-				OFOI	Confirm exhaust and recirculation requirements
123553CS	Animal Change Station	1		-	Υ	-	-	-				OFOI	Power required
EDS PNL	Edstrom Panel	1		-	Y	-	-	-	-	Y	-	CFCI	Security and controls with Avidity system
RM-SGN	Room Sign, Per Standards	1		-	-	-	-	-	-	-	-	CFCI	Location confirmed by UTSW PM and UTSW sign shop

Utilities Key

- 1. Water / Drain 1 sink and drain
- 2. Electricity Standard power
- 3. MedGas
- 4. Misc Gas

- 5. Non MedGas
- 6. Vacuum
- 7. Data Data and clinical data
- 8. Misc.

Furnish Key

- OFOI Owner Furnished, Owner Installed
- OFVI Owner Furnished, Vendor Installed
- OFCI Owner Furnished, Contractor Installed
- CFCI Contractor Furnished, Contractor Installed

UTSouthwestern
Medical Center
Facilities Management

Space:	Rodent Housing - 4 Rack	Department:	Animal Resource Center	Area: 387 SF
Drawing:	Data/Power Schedule	Drawing Scale:	NTS	Last Update: 11/16/2023

Electrical Fixtures

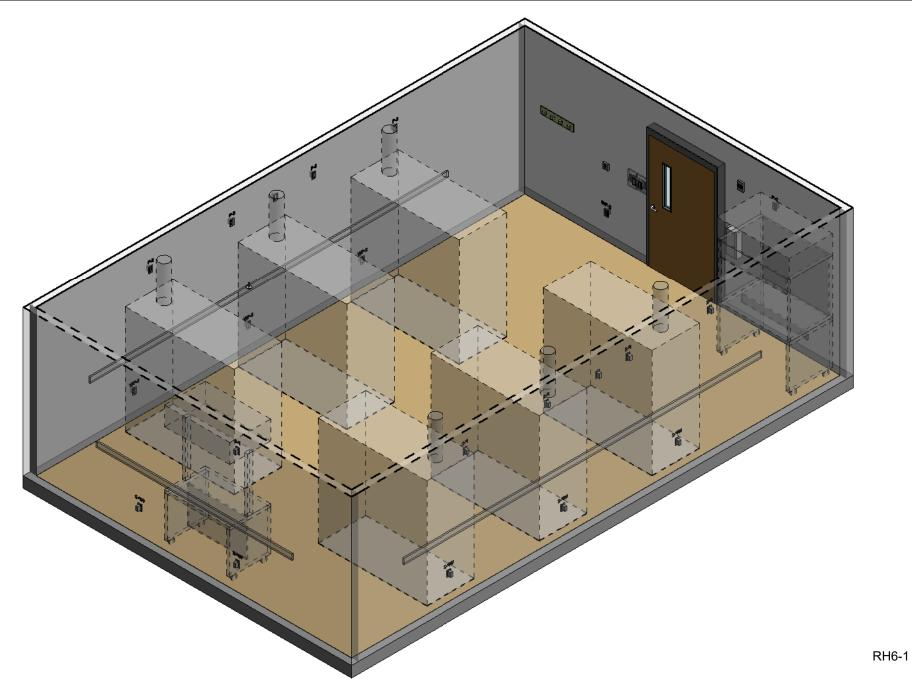
USTW ID	Item	Qty.	Comments
P-2	Power - Duplex - 120 V	8	
SGB	Single Gang Box	2	Coordinate with project requirements
WP-2	Weatherproof Power - Duplex - 120 V	4	

Data Fixtures

UTSW ID	ltem	Qty
O I SVV ID	ILGIII	Qty

UTSouthwestern
Medical Center
Facilities Management

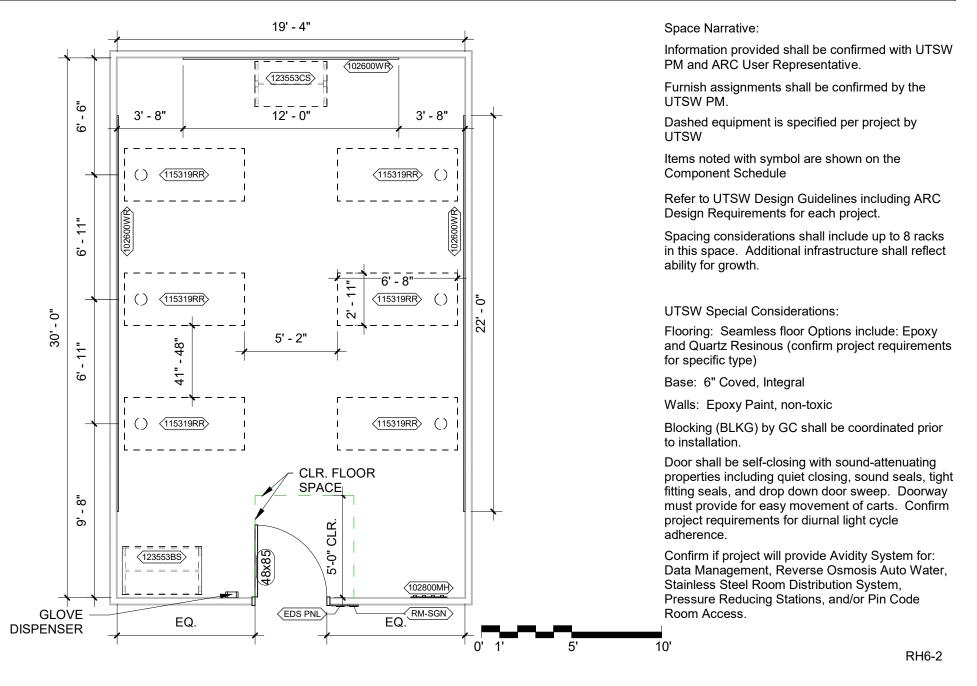
Space:	Rodent Housing - 6 Rack	Department:	Animal Resource Center	Area: 580 SF	
Drawing:	Room Isometric	Drawing Scale:	NTS	Last Update: 11/16/2023	



Medical Center
Facilities Management

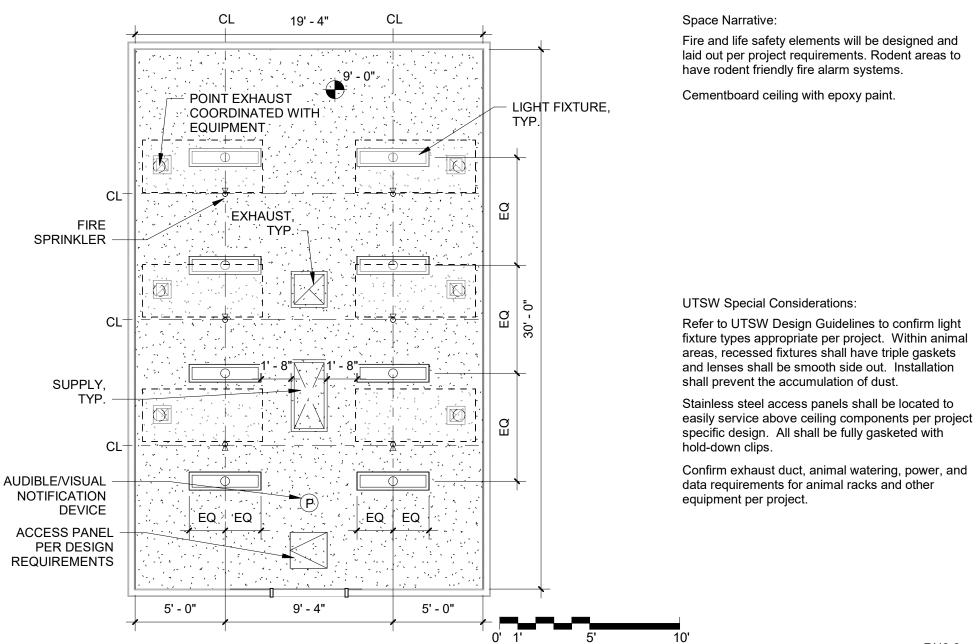
Space Design Guidelines - Basis of Design

Space:	Rodent Housing - 6 Rack	Department:	Animal Resource Center	Area: 580 SF
Drawing:	Floor Plan	Drawing Scale:	3/16" = 1'-0"	Last Update: 11/16/2023



Space Design Guidelines - Basis of Design

Space:	Rodent Housing - 6 Rack	Department:	Animal Resource Center	Area: 580 SF
Drawing:	Reflected Ceiling Plan	Drawing Scale:	3/16" = 1'-0"	Last Update: 11/16/2023

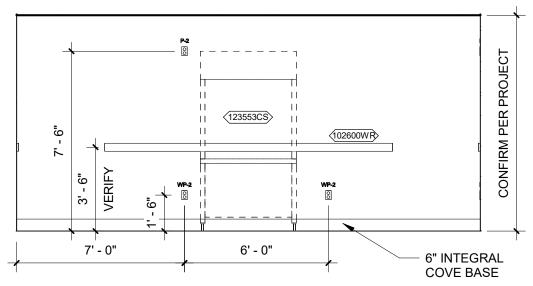


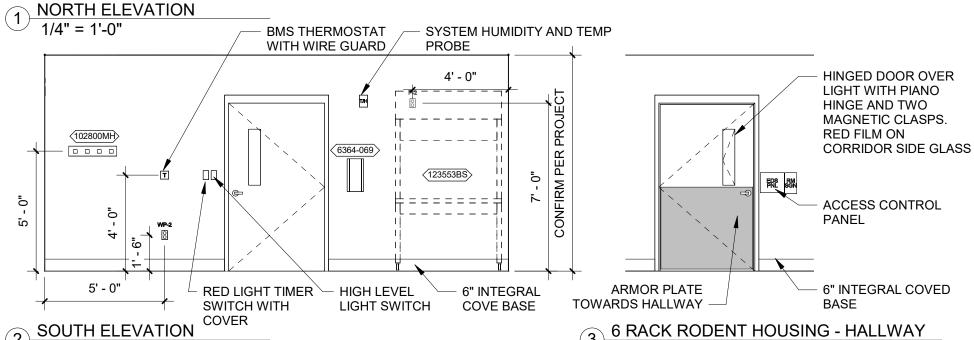
Space Design Guidelines - Basis of Design

1/4" = 1'-0"

Medical Center Facilities Management

Space:	Rodent Housing - 6 Rack	Department:	Animal Resource Center	Area: 580 SF
Drawing:	Elevations	Drawing Scale:	1/4" = 1'-0"	Last Update: 11/16/2023

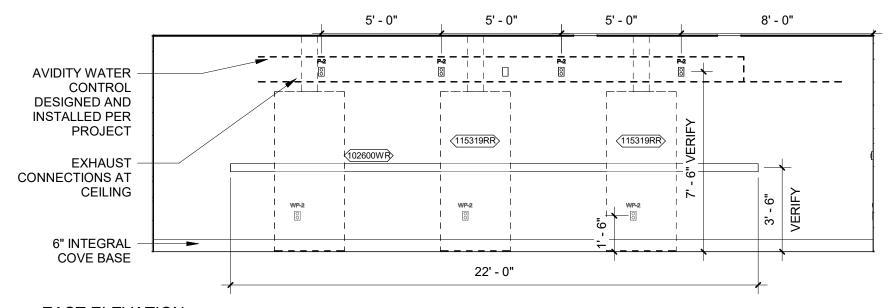


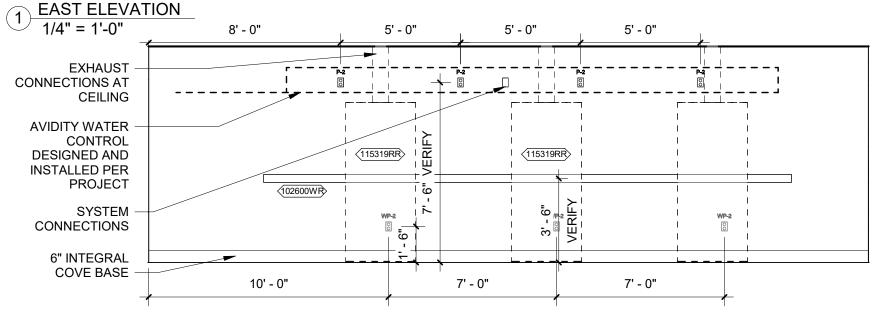


1/4" = 1'-0"

Space Design Guidelines - Basis of Design

Space:	Rodent Housing - 6 Rack	Department:	Animal Resource Center	Area: 580 SF
Drawing:	Elevations	Drawing Scale:	1/4" = 1'-0"	Last Update: 11/16/2023





Space Design Guidelines - Basis of Design

Medical Center Facilities Management

Space: Rodent Housing - 6 Rack Department: Animal Resource Center Area: 580 SF

Drawing: Component Schedule Drawing Scale: NTS Last Update: 11/16/2023

							Util	ities					
UTSW ID	Product / Manuf / Item	Qty	LF	1	2	3	4	5	6	7	8	Furnish	Comments
6364-069	3 Box Glove Dispenser, White Wire, Wall Mtd	1		-	-	-	-	-	-	-	-	OFOI	Model and location confirmed by UTSW PM
102600WR	Wall Rail	3	1 @ 12', 2@ 22'	-	Y	-	-	-	-	-	-	CFCI	Slim profile rubber wall bumper along extent of walls with racks. Confirm installation height per project.
102800MH	Mop Holder	1		-	-	-	-	-	-	-	-	CFCI	Stainless steel
115319RR	Ventilated Rodent Rack	6		-	Y	-	-	-	-	Υ	Y	OFOI	Hard ducted exhaust and power required.
123553BS	Biological Safety Cabinet	1		-	Y	-	-	-				OFOI	Confirm exhaust and recirculation requirements
123553CS	Animal Change Station	1		-	Υ	-	-	-				OFOI	Power required
EDS PNL	Edstrom Panel	1		-	Y	-	-	-	-	Υ	-	CFCI	Security and controls with Avidity system
RM-SGN	Room Sign, Per Standards	1		-	-	-	-	-	-	-	-	CFCI	Location confirmed by UTSW PM and UTSW sign shop

Utilities Key

- 1. Water / Drain 1 sink and drain
- 2. Electricity Standard power
- 3. MedGas
- 4. Misc Gas

- 5. Non MedGas
- 6. Vacuum
- 7. Data Data and clinical data
- 8. Misc.

Furnish Key

- OFOI Owner Furnished, Owner Installed
- OFVI Owner Furnished, Vendor Installed
- OFCI Owner Furnished, Contractor Installed
- CFCI Contractor Furnished, Contractor Installed

UTSouthwestern
Medical Center
Facilities Management

Space:	Rodent Housing - 6 Rack	Department:	Animal Resource Center	Area: 580 SF
Drawing:	Data/Power Schedule	Drawing Scale:	NTS	Last Update: 11/16/2023

Electrical Fixtures

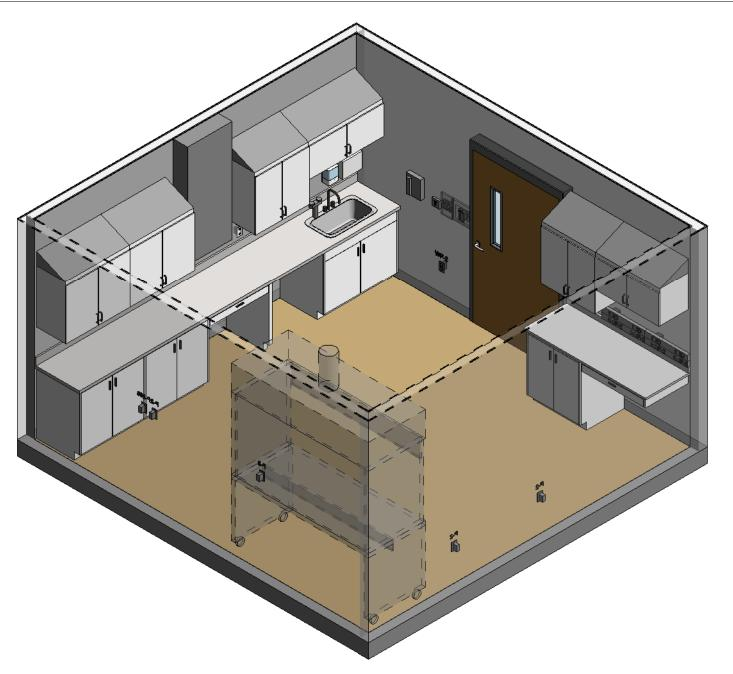
USTW ID	Item	Qty.	Comments
P-2	Power - Duplex - 120 V	10	
SGB	Single Gang Box	2	Coordinate with project requirements
WP-2	Weatherproof Power - Duplex - 120 V	9	

Data Fixtures

UTSW ID	Item	Qty

UTSouthwestern
Medical Center
Facilities Management

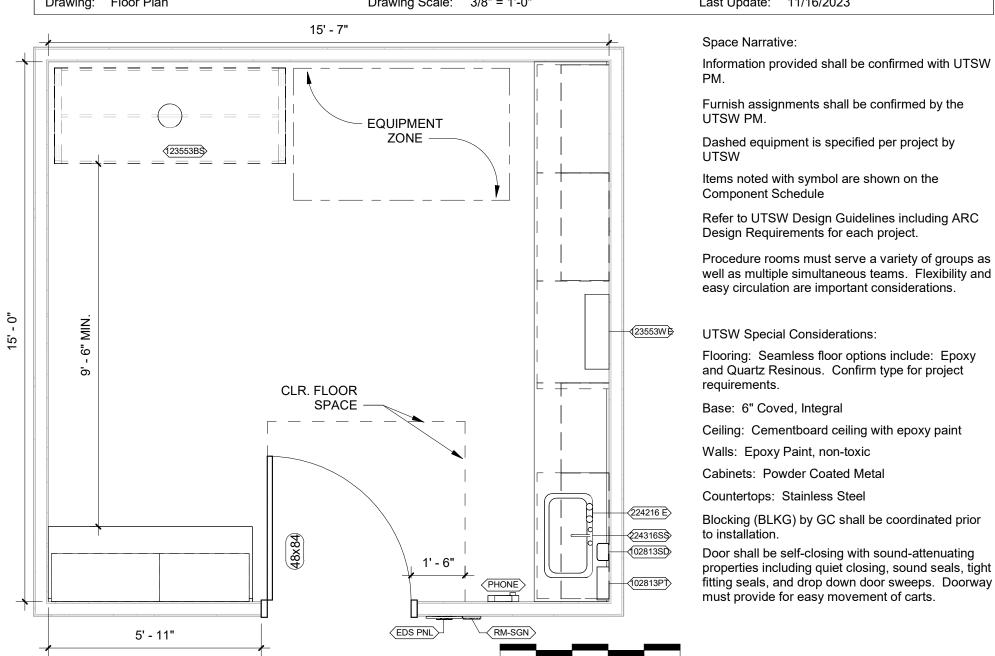
Space:	Rodent Procedure - Type A	Department:	ARC	Area: 234 SF
Drawing:	Room Isometric	Drawing Scale:	NTS	Last Update: 11/16/2023



Medical Center Facilities Management

Space Design Guidelines - Basis of Design

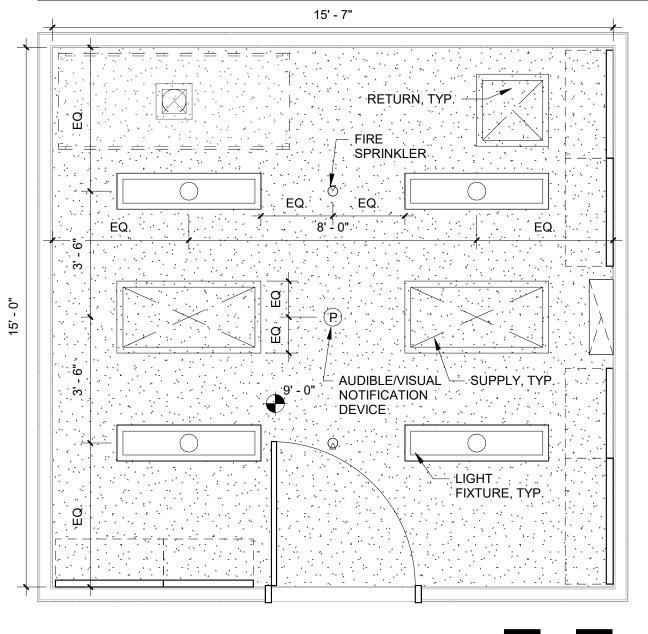
Space:	Rodent Procedure - Type A	Department: ARC	Area: 234 SF
Drawing:	Floor Plan	Drawing Scale: 3/8" = 1'-0"	Last Update: 11/16/2023



Medical Center Facilities Management

Space Design Guidelines - Basis of Design

Space:	Rodent Procedure - Type A	Department: ARC	Area: 234 SF
Drawing:	Reflected Ceiling Plan	Drawing Scale: 3/8" = 1'-0"	Last Update: 11/16/2023



Space Narrative:

Fire and life safety elements will be designed and laid out per project requirements. Rodent areas to have rodent friendly fire alarm systems.

Cementboard ceiling with epoxy paint.

UTSW Special Considerations:

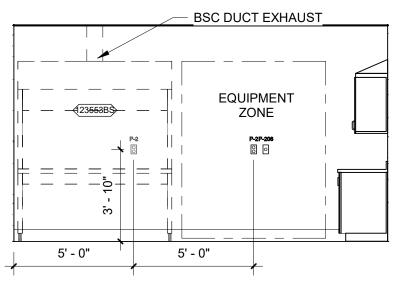
Refer to UTSW Design Guidelines to confirm light fixture types appropriate per project. Within animal areas, recessed fixtures shall have triple gaskets and lenses shall be smooth side out. Installation shall prevent the accumulation of dust.

Stainless steel access panels shall be located to easily service above ceiling components per project specific design. All shall be fully gasketed with hold-down clips.

Confirm exhaust duct, power, and data requirements for user provided equipment per project.

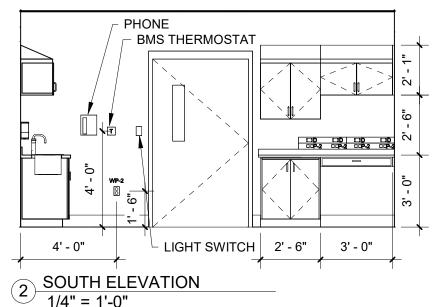
Medical Center Facilities Management

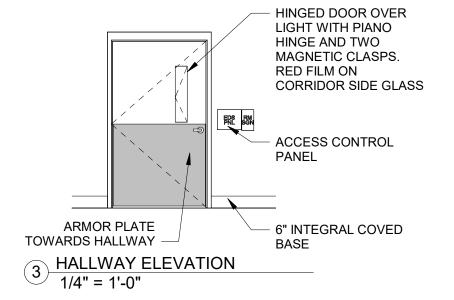
Space:	Rodent Procedure - Type A	Department: ARC	Area: 234 SF
Drawing:	Elevations	Drawing Scale: 1/4" = 1'-0"	Last Update: 11/16/2023



NORTH ELEVATION

1/4" = 1'-0"

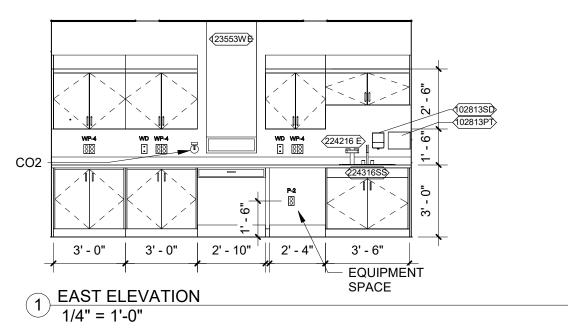


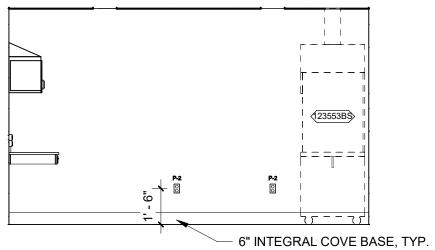


Medical Center Facilities Management

Space Design Guidelines - Basis of Design

Space:	Rodent Procedure - Type A	Department:	ARC	Area: 234 SF
Drawing:	Elevations	Drawing Scale:	1/4" = 1'-0"	Last Update: 11/16/2023







Space Design Guidelines - Basis of Design

Medical Center Facilities Management

Space: Rodent Procedure - Type A Department: ARC Area: 234 SF

Drawing: Component Schedule Drawing Scale: NTS Last Update: 11/16/2023

	Product / Manuf / Item						Utilities						
UTSW ID		Qty	LF	1	2	3	4	5	6	7	8	Furnish	Comments
6364-069	3 Box Glove Dispenser, White Wire, Wall Mtd	1		-	-	-	-	-	-	-	-	OFOI	ARC Located
102813PT	Dispenser, Paper Towel, SS, Surface Mounted	1		-	-	-	-	-	-	-	-	OFOI	
102813SD	Dispenser, Soap, Disposable	1		-	-	-	-	-	-	-	-	OFCI	
123553BS	Biological Safety Cabinet	1		-	Y	-	-	-				OFCI	100% hard ducted exhaust.
123553WE	Stainless Steel Back Draft Exhaust (ARC)	1		-	Υ	-	-	-				CFCI	100% hard ducted exhaust.
224216 E	Deck Mounted Eyewash	1		Υ	-	-	-	-	-	-	-	CFCI	Stainless Steel
224316SS	Sink, SS, Single Compartment	1		Υ	-	-	-	-				CFCI	
CT050	Countertop, Stainless Steel	1		-	-	-	-	-				CFCI	
EDS PNL	Edstrom Panel	1		-	Υ	-	-	-	-	Y	-	CFCI	Security and controls with Avidity system
PHONE	Wall Phone	1		-	-	-	-	-		Υ		OFVI	
RM-SGN	Room Sign, Per Standards	1		-	-	-	-	-	-	-	-	CFCI	Location confirmed by UTSW PM and UTSW sign shop

Utilities Key

- 1. Water / Drain 1 sink and drain
- 2. Electricity Standard power
- 3. MedGas
- 4. Misc Gas

- 5. Non MedGas
- 6. Vacuum
- 7. Data Data and clinical data
- 8. Misc.

Furnish Key

- OFOI Owner Furnished, Owner Installed
- OFVI Owner Furnished, Vendor Installed
- OFCI Owner Furnished, Contractor Installed
- CFCI Contractor Furnished, Contractor Installed

UTSouthwestern
Medical Center
Facilities Management

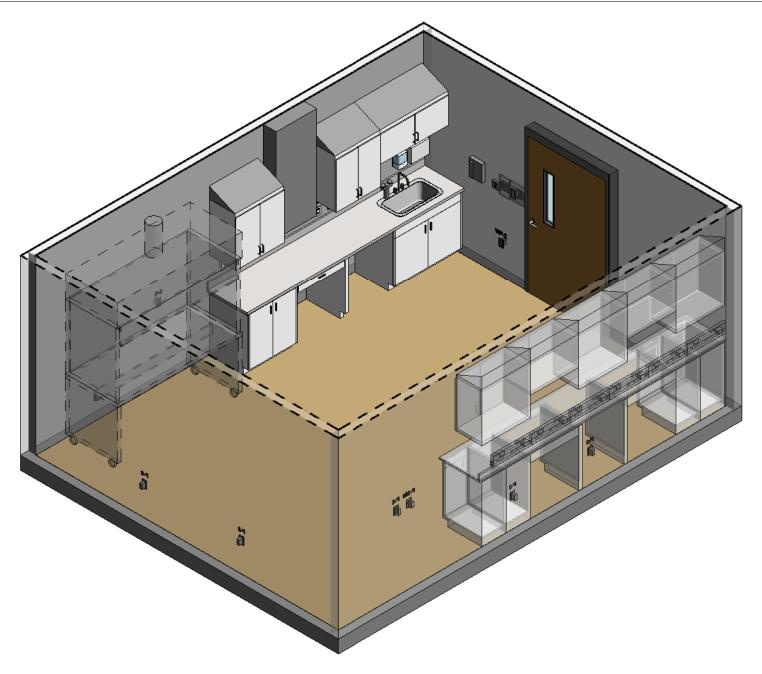
Space:	Rodent Procedure - Type A	Department:	ARC	Area: 234 SF
Drawing:	Data/Power Schedule	Drawing Scale:	NTS	Last Update: 11/16/2023

Electrical Fixtures

USTW IE) Item	Qty.
		4
		1
E Racewa	y Power - Duplex - 120 V	2
P-2	Power - Duplex - 120 V	5
P-208	Power - 208 V	1
WP-2	Weatherproof Power - Duplex - 120 V	4
	Data Fixtures	
UTSW ID	ltem	Qty
DM	Data Mold	2
WD	Waterproof Data Outlet	2

UTSouthwestern
Medical Center
Facilities Management

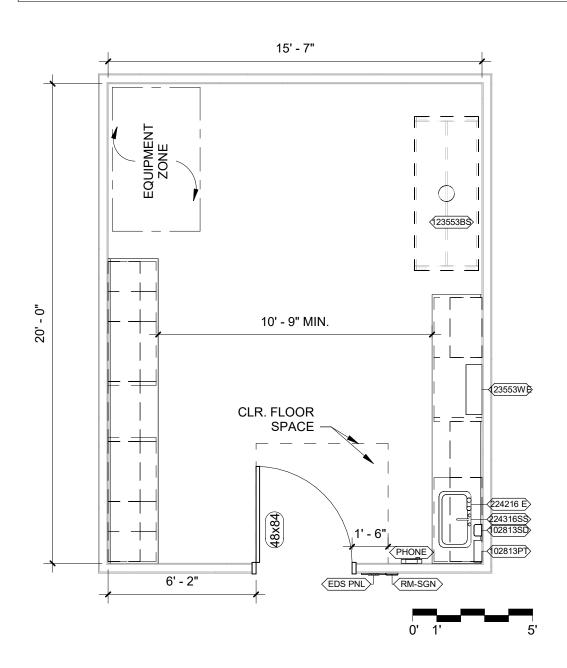
Space:	Rodent Procedure - Type B	Department:	ARC	Area: 312 SF
Drawing:	Room Isometric	Drawing Scale:	NTS	Last Update: 11/16/2023





Medical Center
Facilities Management

Space:	Rodent Procedure - Type B	Department: ARC	Area: 312 SF
Drawing:	Floor Plan	Drawing Scale: 1/4" = 1'-0"	Last Update: 11/16/2023



Space Narrative:

Information provided shall be confirmed with UTSW PM.

Furnish assignments shall be confirmed by the UTSW PM.

Dashed equipment is specified per project by UTSW

Items noted with symbol are shown on the Component Schedule

Refer to UTSW Design Guidelines including ARC Design Requirements for each project.

Procedure rooms must serve a variety of groups as well as multiple simultaneous teams. Flexibility and easy circulation are important considerations.

UTSW Special Considerations:

Flooring: Seamless floor options include: Epoxy and Quartz Resinous. Confirm type for project requirements.

Base: 6" Coved, Integral

Ceiling: Cementboard ceiling with epoxy paint

Walls: Epoxy Paint, non-toxic Cabinets: Powder Coated Metal

Countertops: Stainless Steel

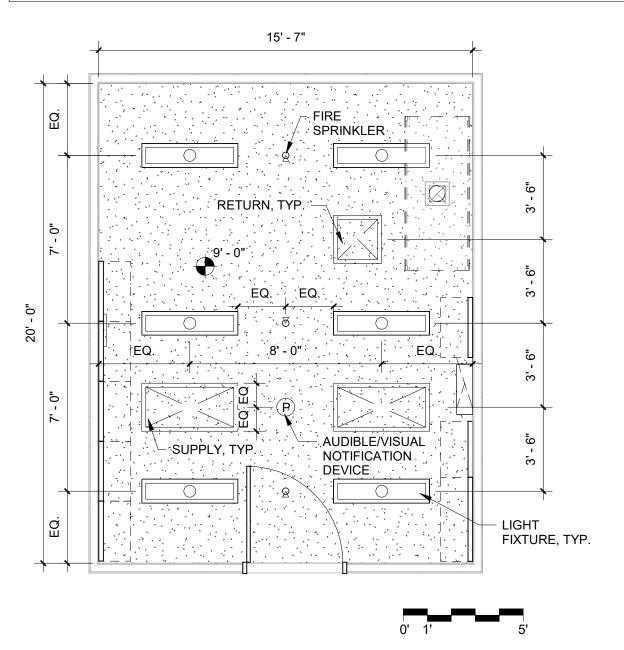
Blocking (BLKG) by GC shall be coordinated prior to installation.

Door shall be self-closing with sound-attenuating properties including quiet closing, sound seals, tight fitting seals, and drop down door sweeps. Doorway must provide for easy movement of carts.



Medical Center Facilities Management

Space:	Rodent Procedure - Type B	Department: ARC	Area:	312 SF
Drawing:	Reflected Ceiling Plan	Drawing Scale: 1/4"	' = 1'-0" Last Upda	ite: 11/16/2023



Space Narrative:

Fire and life safety elements will be designed and laid out per project requirements. Rodent areas to have rodent friendly fire alarm systems.

Cementboard ceiling with epoxy paint.

UTSW Special Considerations:

Refer to UTSW Design Guidelines to confirm light fixture types appropriate per project. Within animal areas, recessed fixtures shall have triple gaskets and lenses shall be smooth side out. Installation shall prevent the accumulation of dust.

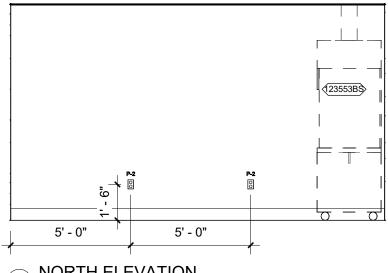
Stainless steel access panels shall be located to easily service above ceiling components per project specific design. All shall be fully gasketed with hold-down clips.

Confirm exhaust duct, power, and data requirements for user provided equipment per project.

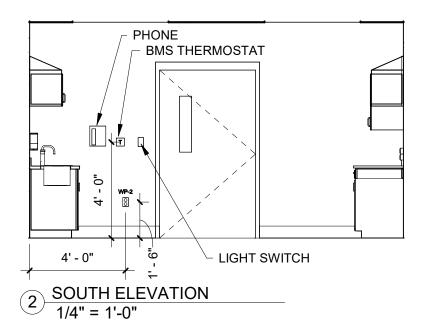
Space Design Guidelines - Basis of Design

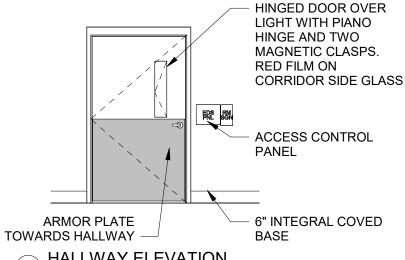
Medical Center Facilities Management

Spac	ce: Rodent Procedure - Type B	Department: ARC	Area: 312 SF
Drav	ving: Elevations	Drawing Scale: 1/4" = 1'-0"	Last Update: 11/16/2023



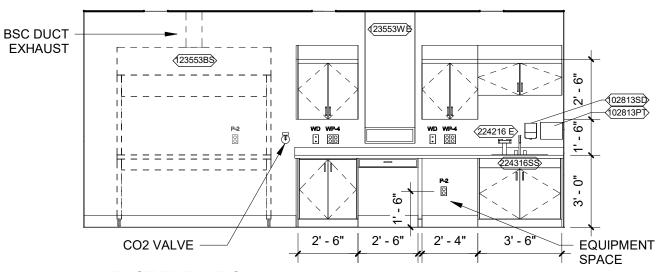
1 NORTH ELEVATION
1/4" = 1'-0"



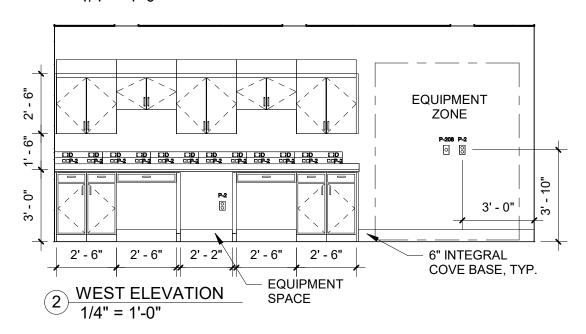


Medical Center
Facilities Management

Space:	Rodent Procedure - Type B	Department:	ARC	Area: 312 SF
Drawing:	Elevations	Drawing Scale:	1/4" = 1'-0"	Last Update: 11/16/2023



1/4" = 1'-0"



Space Design Guidelines - Basis of Design

Medical Center Facilities Management

Space: Rodent Procedure - Type B Department: ARC Area: 312 SF

Drawing: Component Schedule Drawing Scale: NTS Last Update: 11/16/2023

					Utilities								
UTSW ID	Product / Manuf / Item	Qty	LF	1	2	3	4	5	6	7	8	Furnish	Comments
6364-069	3 Box Glove Dispenser, White Wire, Wall Mtd	1		-	-	-	-	-	-	-	-	OFOI	ARC located
102813PT	Dispenser, Paper Towel, SS, Surface Mounted	1		-	-	-	-	-	-	-	-	OFOI	
102813SD	Dispenser, Soap, Disposable	1		-	-	-	-	-	-	-	-	OFCI	
123553BS	Biological Safety Cabinet	1		-	Y	-	-	-				OFCI	100% hard ducted exhaust.
123553WE	Stainless Steel Back Draft Exhaust (ARC)	1		-	Υ	-	-	-				CFCI	100% hard ducted exhaust.
224216 E	Deck Mounted Eyewash	1		Υ	-	-	-	-	-	-	-	CFCI	Stainless Steel
224316SS	Sink, SS, Single Compartment	1		Υ	-	-	-	-				CFCI	
CT050	Countertop, Stainless Steel	1		-	-	-	-	-				CFCI	
EDS PNL	Edstrom Panel	1		-	Υ	-	-	-	-	Υ	-	CFCI	Security and controls with Avidity system
PHONE	Wall Phone	1		-	-	-	-	-		Υ		OFOI	
RM-SGN	Room Sign, Per Standards	1		-	-	-	-	-	-	-	-	CFCI	Location confirmed by UTSW PM and UTSW sign shop

Utilities Key

- 1. Water / Drain 1 sink and drain
- 2. Electricity Standard power
- 3. MedGas
- 4. Misc Gas

- 5. Non MedGas
- 6. Vacuum
- 7. Data Data and clinical data
- 8. Misc.

Furnish Key

- OFOI Owner Furnished, Owner Installed
- OFVI Owner Furnished, Vendor Installed
- OFCI Owner Furnished, Contractor Installed
- CFCI Contractor Furnished, Contractor Installed

UTSouthwestern
Medical Center
Facilities Management

Space:	Rodent Procedure - Type B	Department:	ARC	Area: 312 SF
Drawing:	Data/Power Schedule	Drawing Scale:	NTS	Last Update: 11/16/2023

Electrical Fixtures

USTW II	D Item	Qty.
		4
Г D	Davier Durlay 420 V	1
E Racewa	ay Power - Duplex - 120 V	6
P-2	Power - Duplex - 120 V	7
P-208	Power - 208 V	1
WP-2	Weatherproof Power - Duplex - 120 V	3
	Data Fixtures	
UTSW ID	ltem	Qty
DM	Data Mold	6
WD	Waterproof Data Outlet	2



Facilities Planning, Design, and Construction

Space Design Guideline Update Log Q2 2024 – Issued May 16, 2024

Bold text indicating new/revised information.

Exam Revision, page E2, note for Exam table:

Powered exam table (arms per clinic reqs.)

Eye Lane Revision, guest chair added to isometric, plan, elevations, and component

schedule.

Reading Room **New Section**, pages RR1 – RR7

Check-In New Section, pages CI1 – CI9

Medication Room **New Section**, pages MR1 – MR7